

# Catch-All®

Liquid & Suction Line Filter-Driers







The Sporlan Catch-All® Liquid and Suction Line Filter-Driers are the choice for today's systems.

| Table of Contents                           |
|---|
| Quick Selection Guide                       |
| Technical Information                       |
| System Chemistry 4                          |
| The Catch-All Filter-Drier 5                |
| Application                                 |
| Sealed Model Catch-All Filter-Driers        |
| Specifications                              |
| Ratings and Selection                       |
| Reversible Heat Pump Filter-Driers          |
| CSG Filter-Driers                           |
| Replaceable Core Catch-All Filter-Driers    |
| Features                                    |
| Specifications                              |
| Cores and Filter Elements 27                |
| Ratings and Selection                       |
| HH Style Catch-Alls For Wax Removal 34      |
| Suction Line Filter-Driers                  |
| Application                                 |
| Specifications                              |
| Compact Style Suction Line Filter-Driers 42 |
| Acid Test Kit 44                            |
| <b>Accessories</b>                          |
| ATEX Compliance                             |
| Terms of Sale With Warranty Limitations 47  |

## **△WARNING – USER RESPONSIBILITY**

Failure or improper selection or improper use of the products described herein or related items can cause death, personal injury and property damage.

This document and other information from Parker Hannifin Corporation, its subsidiaries and authorized distributors provide product or system options for further investigation by users having technical expertise.

The user, through its own analysis and testing, is solely responsible for making the final selection of the system and components and assuring that all performance, endurance, maintenance, safety and warning requirements of the application are met. The user must analyze all aspects of the application, follow applicable industry standards, and follow the information concerning the product in the current product catalog and in any other materials provided from Parker or its subsidiaries or authorized distributors.

To the extent that Parker or its subsidiaries or authorized distributors provide component or system options based upon data or specifications provided by the user, the user is responsible for determining that such data and specifications are suitable and sufficient for all applications and reasonably foreseeable uses of the components or systems.

## OFFER OF SALE

The items described in this document are hereby offered for sale by Parker Hannifin Corporation, its subsidiaries or its authorized distributors. This offer and its acceptance are governed by the provisions stated in the detailed "Offer of Sale" available at www.parker.com.

## FOR USE ON REFRIGERATION and/or AIR CONDITIONING SYSTEMS ONLY



# Liquid Line Quick Selection Recommendations

| SYSTE         | M SIZE                             |                        | FIELD REPLA  | CEMENT                 |                        |
|---------------|------------------------------------|------------------------|--|------------------------|------------------------|
|               | LINE SIZE                          | AIF                    | CONDITIONING   | REFRIG                 | ERATION                |
| TONS          | Inches OD                          | R-134a &               | R-22, R-407C & R-410A*                                     | R-134a,                | R-22,                  |
|               |                                    | R-513A (A2L)           | LED TYPES - SPECIFY FLARE OR S                             | R-404A, & R-507        | R-448A & R-449A        |
|               | CAP TUBE                           | C-032-CAP              | C-032-CAP  | C-032-CAP              | C-032-CAP              |
| 1/4 - 1/3     | 1/4                                | C-032(-S)              | C-032(-S)  | C-032(-S)              | C-032(-S)              |
|               | 1/4                                | C-052(-S)              | C-052(-S)  | C-082(-S)              | C-082(-S)              |
| 1/2 - 1       | 5/16                               | C-0525-S               | C-0525-S   | C-0825(-S)             | C-0825-S               |
|               | 3/8                                | C-053(-S)              | C-053(-S)  | C-083(-S)              | C-083(-S)              |
| 1-1/2 - 2-1/2 | 5/16<br>3/8                        | C-0825-S<br>C-083(-S)  | C-0825-S<br>C-083(-S)                                      | C-1625-S<br>C-163(-S)  | C-1625-S<br>C-163(-S)  |
| 1-1/2 - 2-1/2 | 1/2 C-084(-S)                      |                        | C-084(-S)  | C-164(-S)              | C-164(-S)              |
|               | 5/16 C-1625-S                      |                        | C-1625-S   | _                      | _                      |
| 3 - 6         | 3/8                                | C-163(-S)              | C-163(-S)  | C-303(-S)              | C-303(-S)              |
| 3-0           | 1/2                                | C-164(-S)              | C-164(-S)  | C-304(-S)              | C-304(-S)              |
|               | 5/8                                | C-165(-S)<br>C-304(-S) | C-165(-S)<br>C-304(-S)                                     | C-305(-S)<br>C-414(-S) | C-305(-S)<br>C-414(-S) |
| 7 - 9         | 1/2<br>5/8                         | C-304(-S)              | C-304(-S)<br>C-305(-S)                                     | C-414(-S)<br>C-415(-S) | C-414(-S)<br>C-415(-S) |
| , 3           | 7/8                                | C-307-S                | C-307-S  | C-417-S                | C-417-S                |
|               | 1/2                                | _                      | C-414(-S)  | _                      | C-414(-S)              |
| 10 - 12       | 5/8                                | C-415(-S)              | C-415(-S)  | C-415(-S)              | C-415(-S)              |
| 10 - 12       | 7/8                                | C-417-S                | C-417-S  | C-417-S                | C-417-S                |
|               | 1-1/8                              | C-419S                 | C-419S<br>C-415(-S)  | C-419-S                | C-419-S                |
| 13 - 18       | 5/8<br>7/8                         | C-607-S                | C-415(-S)<br>C-607-S                                       | <br>C-607-S            | C-415(-S)<br>C-607-S   |
| 13 - 10       | 1-1/8                              | C-609-S                | C-607-3  | C-609-S                | C-609-S                |
|               | . 1/0                              |                        | EVERSIBLE HEAT PUMP FILTER-DF                              |                        |                        |
|               | 3/8                                |                        | HPC-103-S / HPC-163-S-HH                                   |                        |                        |
| 1-5           | 1/2                                | _                      | HPC-104-S / HPC-164-S-HH                                   | _                      | _                      |
|               | 5/8                                |                        | HPC-165-S-HH   |                        |                        |
|               | 3/8                                |                        | UDO 000 0 UU / UDO 004 0 UU                                |                        |                        |
| 5-16          | 1/2<br>5/8                         | _                      | HPC-303-S-HH / HPC-304-S-HH<br>HPC-305-S-HH / HPC-307-S-HH | _                      | _                      |
|               | 5/8                                |                        | HPC-305-3-HH / HPC-307-3-HH                                |                        |                        |
|               | 170                                |                        | REPLACEABLE CORE TYPES                                     |                        |                        |
| 4.0           | 5/8                                | C-485-G                | C-485-G  | C-485-G                | C-485-G                |
| 4 - 9         | 7/8                                | C-487-G                | C-487-G  | C-487-G                | C-487-G                |
|               | 5/8                                | _                      | C-485-G  | _                      | C-485-G                |
| 10 - 15       | 7/8                                | C-487-G                | C-487-G  | C-487-G                | C-487-G                |
|               | 1-1/8                              | C-489-G                | C-489-G  | C-489-G                | C-489-G                |
| 16 20         | 7/8                                | C-967-G<br>C-969-G     | C-967-G<br>C-969-G   | C-967-G<br>C-969-G     | C-967-G<br>C-969-G     |
| 16 - 29       | 1-1/8<br>1-3/8                     | C-969-G<br>C-9611-G    | C-9611-G   | C-969-G<br>C-9611-G    | C-9611-G               |
|               | 7/8                                |                        | C-967-G  | —                      | C-967-G                |
| 30 - 39       | 1-1/8                              | C-1449-G               | C-969-G  | C-1449-G               | C-969-G                |
|               | 1-3/8                              | C-14411-G              | C-9611-G   | C-14411-G              | C-9611-G               |
|               | 1-1/8                              | C-1449-G               | C-1449-G   |                        | C-1449-G               |
| 40 - 59       | 1-3/8                              | C-19211-G              | C-14411-G  | C-19211-G              | C-14411-G              |
|               | 1-5/8                              | C-19213-G              | C-14413-G  | C-19213-G              | C-14413-G              |
| 60 - 75       | 1-1/8 —<br>1-3/8 C-19211-G         |                        | C-1449-G<br>C-19211-G                                      | —<br>C-19211-G         | C-19211-G              |
| 00 - 75       | 1-3/8 C-19211-G<br>1-5/8 C-19213-G |                        | C-19211-G<br>C-19213-G                                     | C-19211-G<br>C-19213-G | C-19211-G<br>C-19213-G |
|               | 1-3/8 —                            |                        | C-19213-G  | - TOZIO G              | C-19211-G              |
| 76 - 99       | 1-5/8 C-30013-G                    |                        | C-19211-G  | C-30013-G              | C-19213-G              |
|               | 2-1/8 C-40017-G                    |                        | C-19217-G  | C-40017-G              | C-19217-G              |
| 100 - 130     | 1-5/8                              | _                      | C-30013-G  |                        | C-30013-G              |
| 100 - 130     | 2-1/8                              | C-40017-G              | C-40017-G  | C-40017-G              | C-40017-G              |
| 131 - 150     | 2-1/8                              | (2) C-30017-G          | C-40017-G  | (2) C-30017-G          | C-40017-G              |
| 101 100       | 2 1/0                              | (2, 0 30017 0          | 0 .0017 0  | 12/0 00017 0           | 3 .0017 0              |

| CATCH-ALL SIZE       | NO. OF CORES | SECONDARY FILTER | CORE TYPE         |
|----------------------|--------------|------------------|-------------------|
| C-R420 Series Shell  | 1            | _                | RCW-42            |
| C-480 Series Shell   | 1            | FS-480           |                   |
| C-960 Series Shell   | 2            | FS-960           | RCW-48, RCA-48,   |
| C-14400 Series Shell | 3            | FS-1440          | or RC-4864-HH     |
| C-19200 Series Shell | 4            | FS-19200         |                   |
| C-30000 Series Shell | 3            | _                | RCW-100, RCA-100, |
| C-40000 Series Shell | 4            | _                | or RC-10098-HH    |



<sup>\*</sup>C-30000 and C-40000 Series shells are not approved for R-410A.



## Why Chemical Breakdown Occurs



## **MOISTURE**

Water or moisture is always present in refrigeration systems, especially with the use of hygroscopic polyolester (POE) lubricants. Acceptable limits vary from one unit to another and from one refrigerant to another. Moisture is harmful even if "freeze-ups" do not occur. Moisture is an important factor in the formation of acids, sludge, copper plating, and corrosion. To be safe and sure, keep the moisture level as low as possible.

## DIRT

Dirt, oxide, scale, sludges, flux, and metallic particles are frequently found in refrigeration systems. Numerous metallic contaminants - cast iron dust. rust, scale, steel, copper, and brass chips — can damage cylinder walls, bearings, and plug capillary tubes or thermostatic expansion valve screens. In addition to mechanical damage and "plug-ups," these contaminants catalyze chemical reactions that contribute to decomposition of the refrigerant-lubricant mixture at elevated temperatures.

## **ACIDS**

Refrigerants by themselves are very stable, even when heated to a high temperature. However under some conditions, reactions do occur which can result in the formation of acids. For example, Refrigerant 22 will decompose at high temperatures to form hydrochloric acid where an "acid acceptor" such as electrical insulation paper is present. The reaction of refrigerants with water may cause hydrolysis and the formation of hydrochloric and hydrofluoric acids. These acids are usually present as a gas in the system and are highly corrosive. In ordinary usage this reaction is negligible, but in a very wet system operating at abnormally high temperatures, some hydrolysis may occur.

All of these reactions are increased by elevated temperature and are catalytic in effect, resulting in the formation of corrosive compounds.

Another significant source of acidity in refrigeration systems is organic acid formed from lubricant breakdown. Acid is formed when POE lubricant reacts with moisture. Appreciable amounts of organic acid are found in lubricant samples analyzed in our laboratory. Since acids corrode metals in a system, they must be removed.

## **SLUDGE** AND VARNISH



Although the utmost pre-caution may be taken in the design and fabrication of a system, once in operation, unusually high discharge temperatures will cause

the lubricant to breakdown. By-products of mineral/alkylbenzene lubricant decomposition are varnish, sludge, and possibly carbonaceous powder.

Temperatures may vary in different makes of compressors and under different operating conditions. While temperatures of 265°F/129°C are not unusual at the discharge valve under normal operation, temperatures well above 300°F/149°C frequently occur under unusual conditions. Common sources of high temperatures in refrigeration systems are dirty condensers, noncondensible gases in the condenser, high compression ratio, high superheat of suction gas returned to compressor, fan failure on forced convection condensers. and others.

In addition to high discharge temperatures, there are certain catalytic metals that contribute to the lubricant-refrigerant mixture breakdown. The most noted of these in a refrigeration system is iron. It is used in one form or another in all systems and is an active catalyst. Copper is in the same category as iron, but its action is slower. However, the end result is the same. This reaction causes sludge formation and other corrosive materials that will hinder the normal operation of compressor valves and control devices. In addition, air in a system will acceler-

ate the deterioration of the lubricant.

# How It Works



The famous molded porous core of the Catch-All® Filter-Drier performs these vital functions:

## **REMOVES MOISTURE**

The *Catch-All Filter-Drier* removes moisture from the refrigerant and lubricant by adsorbing and retaining moisture deep within the desiccant granules. The blend of desiccants used in the Catch-All is specially formulated for exceptional moisture removal. The high degree of activation ensures maximum water capacity, which means the core removes a large amount of water in one pass, thereby protecting the expansion valve from possible freeze-up. Since the refrigerant must flow through the core, maximum contact between the two ensures rapid system dehydration.

## **REMOVES FOREIGN MATTER**

Scale, solder particles, dirt, and all types of foreign substances must be removed to protect the compressor, solenoid valves,

expansion valves, capillary tubes, and other close tolerance parts of a refrigeration system.

The solution to system filtration is the Catch-All Filter-Drier. The Catch-All has been designed to do the job with maximum efficiency. It removes these particles, down to the minimum size, in one pass filtration. Furthermore, the large filtering surface available on the core results in the ability to collect a large amount of dirt with negligible pressure drop. If plugged, the Catch-All will not burst allowing trapped substances back into the system.

## **REMOVES ACIDS**

The *Catch-All Filter-Drier* is unexcelled in acid removal ability. The hydrochloric, hydrofluoric, and various organic acids found in used oil samples are harmful in a system. These acids are adsorbed and

ORGANIC ACID REMOVAL ABILITY

BIRDON MOLECULAR SIEVE FILTER-DRIER

TOTAL ACID NUMBER

remain on the desiccant in a manner similar to the adsorption of moisture.

Laboratory tests have shown that the Catch-All Filter-Drier's desiccant has an acid removal ability superior to other desiccants used in other refrigeration driers. Compared to other filter-driers designed for today's systems, tests show the *Catch-All Filter-Drier* removes much more acid (on an equal weight basis).

The Catch-All has demonstrated excellent field performance in cleaning up severely contaminated systems, whether due to acid, lubricant breakdown, or to hermetic motor burnout. Its success in field service work and in protecting new systems is largely due to its outstanding ability to remove acid and the products of lubricant breakdown.

## **REMOVES SLUDGE AND VARNISH**

Even the best refrigeration lubricants frequently break down to produce organic acids and possibly varnish and sludge. These products of lubricant decomposition, are formed due to excessive heat or air in the system. Varnish can plug small orifices and accumulate on compressor valves causing eventual valve failure.

The ability of various desiccants to remove these products of lubricant decomposition has been evaluated in sealed glass tubes. Of all the desiccants tested, only the desiccant used in the Catch-All Filter-Driers proved capable of removing the products of lubricant breakdown. This ability makes the Catch-All Filter-Drier highly effective in cleaning systems that have had a hermetic motor burnout, and in protecting new systems by preventing an accumulation of these lubricant breakdown products.



# CATCH-ALL FILTER-DRIERS PROVIDE THESE PROVEN BENEFITS:

## **BLEND OF DESICCANTS**

Through constant engineering research, Sporlan developed a blend of desiccants that gives each core maximum contaminant removal characteristics for today's systems. Each core is



formulated with molecular sieve for high water capacity and activated alumina for acid removal. A special grade of activated alumina granules is used to obtain the maximum ability to remove acids and products of lubricant breakdown. The overall result is balanced contaminant removal ability.

## SPECIAL CHARCOAL BLEND

The HH core, which incorporates activated charcoal along with other desicants, will remove wax, resins, and lubricant breakdown materials that normal desiccants do not remove. Therefore, this type of core is especially useful on low temperature systems when wax is suspected in the system or when wax-like substances are found in the metering device.

The HH style core has also found wide application for clean-up after a hermetic motor burnout where its ability to remove all types of contaminants is very advantageous. **BE SELECTIVE!** Choose a core designed for the specific application involved.

## **UNIFORM MOLDING**

Sporlan pioneered the molded porous core. The core is carefully molded to assure a uniform porosity throughout the entire length and surface of the core. The granules of desiccant are carefully sized and controlled to obtain the proper porosity for maximum filtration ability.

## SHOCKPROOF ASSEMBLY

The core is held in place by a heavy leaf spring at the inlet end of the Catch-All assembly. This spring holds the core in position and makes the assembly highly resistant to core breakage. The heavy

position and makes the assembly highly resistant to core breakage. The heavy spring gives a "pre-stressed effect" that significantly reduces the tendency of the core to break if the Catch-All is accidentally dropped.

### NO BYPASSING

The core is sealed to the shell wall at the outlet end with a gasket or fibrous pad, which prohibits any possible bypassing of refrigerant around the core. All the flow passes through the core for maximum contaminant removal.

## **OUTLET SAFETY FILTER**

A final "safety filter" is used in the outlet of every Catch-All. This involves either a specially developed polyester pad or 100 mesh screen that collects particles that might have rubbed off during assembly,



and serves as added protection in case the molded core is broken.

### LEAKPROOF SHELL

The Catch-All shell is tig welded providing a very smooth, strong, entirely leakproof joint. The fittings are attached to the shell by copper brazing. This type of joint is one of the strongest and most reliable joining methods known. Each Catch-All is pressure tested in our factory to make sure that it does not leak. The overall result is a Catch-All with strong, entirely leakproof joints.

## **QUALITY FITTINGS**

The flare fittings and solder fittings used on Sporlan Catch-Alls are inspected 100% during manufacture to make sure no defects are present. The solder fittings are copper fittings with reliable ID dimension for exact fit to the copper tubing. Flare fittings are nickel plated and their surfaces are smooth and free of scratches. Any imperfect flare fittings are resurfaced during manufacture.





## **BE SELECTIVE**

In addition to being manufactured to high quality standards, the Catch-All has been designed specifically for field service work and OEM use. In situations requiring wax removal or cleanup after a hermetic motor burnout, choose the HH style Catch-All core, which is specifically designed for these applications.

### ■ GFNFRAI

The selection of a filter-drier for a given application involves such technical factors as: the amount of moisture to be expected in a system — operating temperatures — amount of foreign matter present — allowable pressure drop through the filter-drier — its ability to retain both liquid and solid contaminants, and bursting pressure. Proper evaluation of these factors is necessary for optimum service and economy. As an aid, the important factors to be considered for selection purposes are discussed briefly in the following sections.

## **■ ATEX COMPLIANCE**

For full ATEX compliance information, see page 46.

## **■ STANDARD RATINGS**

## **ASHRAE-AHRI**

The American Society of Heating, Refrigerating and Air Conditioning Engineers Standard 63, "Methods of Testing Liquid Line Refrigerant Driers," sets up a test procedure to follow for determining the water capacity and refrigerant flow capacity under certain conditions. The Air Conditioning, Heating, and Refrigerating Institute subsequently issued AHRI Standard 710, which specifies the rating conditions for water capacity, refrigerant flow capacity, and safety requirements.

This Standard is intended to provide *comparison points* only. It is a basis for drier evaluation at the specified rating conditions, but does not attempt to govern the performance of a drier over the entire range of possible applications. It serves only to compare driers on their ratings for water capacity, refrigerant flow capacity, and safety requirements.

## WATER CAPACITY

Water capacity is the amount of water (in drops or grams) that a drier will hold at the standard temperatures and equilibrium point dryness (EPD) specified. Twenty drops equal one gram, equal one milliliter or one cubic centimeter.

Equilibrium Point Dryness (EPD) — is used to define the lowest possible water content in liquid refrigerant attainable by a filter-drier at a specific temperature after it has collected a specific quantity of water after equilibrium has been reached between the water in the refrigerant and the water in the drier. Equilibrium point dryness is expressed in parts per million (ppm) by weight.

## REFRIGERANT FLOW CAPACITY

The maximum flow of liquid refrigerant (in tons) that a drier will pass at a 1 psi/0.07 bar pressure drop is the refrigerant flow capacity. The "ton" ratings are based on 86°F/30°C liquid temperature and refrigerant flows of...

3.1 lbs. per minute per ton for R-134a 2.9 lbs. per minute per ton for R-22 4.1 lbs. per minute per ton for R-404A 3.2 lbs. per minute per ton for R-407A 3.0 lbs. per minute per ton for R-407C 2.9 lbs. per minute per ton for R-407F 2.8 lbs. per minute per ton for R-410A 4.2 lbs. per minute per ton for R-507A 3.1 lbs. per minute per ton for R-448A 3.2 lbs. per minute per ton for R-449A 3.7 lbs. per minute per ton for R-513A 1.7 lbs. per minute per ton for R-290

## SAFETY

Safety is based on drier shell bursting pressure. All liquid line driers manufactured under AHRI Standard 710 must meet the requirements of Underwriters' Laboratories, Inc., Standard 207, "Refrigerant Containing Components and Accessories, Nonelectrical."

## **■ SELECTION**

When selecting a filter-drier the following should be considered:

## WATER CAPACITY AND REFRIGERANT FLOW

Water capacity and refrigerant flow comparisons can be made on the basis of AHRI Standard data supplied by the manufacturer. However, it should be remembered that flow ratings are based on the ideal situation of a completely clean system. Flow is reduced as dirt accumulates on the filtering surface.

### **FILTRATION**

Filtration characteristics of a filter-drier are not readily defined or evaluated since laboratory tests cannot reproduce the range of conditions and contaminants seen in an actual system. The ability to filter and *hold* foreign matter varies with the brand and type of filter-drier. The simplest guide to follow is that filter capacity is proportional to *filtering area*. In the tables that follow, the filtering areas of all Catch-All Filter-Driers are tabulated. Filters should be selected with an adequate reserve capacity to allow for the contamination found in most systems.

## ACID REMOVAL

Acid Removal is also difficult to measure. There are no standard ratings to follow. However, both laboratory and field tests have demonstrated that the *Catch-All* core has superior acid removal ability — many times the acid capacity of competitive filter-driers developed for today's systems.

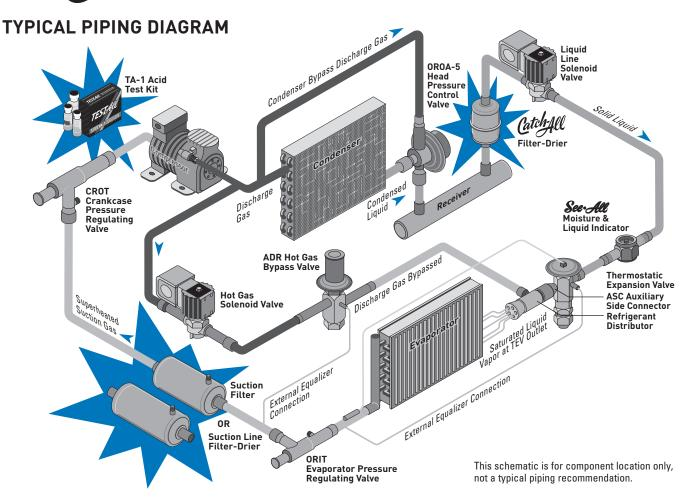
## ■ SPORLAN RECOMMENDATIONS

Sporlan's **Selection Recommendations** are based on the technical data currently available and more than 60 years of field experience with molded porous core filter-driers. Satisfactory results will be obtained with the sizes recommended for all normal refrigeration systems. We have considered the difference in requirements for air conditioning and refrigeration applications. Recommendations for these categories are made on pages 12 through 16 and pages 29 through 33. Recommendations for suction line use of filter-driers are in Form 40-109. Form 40-109 is a quick reference guide for suction line filterdrier selection.

**Drier manufacturers establish ratings for their product, but...**the final selection of the correct drier should be based on the conditions expected for each job. Consideration should be given to providing extra water capacity and filtering area within economical limits.



## **Application – Installation**



## **■ CATCH-ALL LOCATION**

Catch-All Filter-Driers are most effective in the *liquid line*. Place the filter-drier immediately ahead of other liquid line controls, such as the thermostatic expansion valve, solenoid valve, and See•All Moisture & Liquid Indicator. When applied in this way, the Catch-All provides maximum protection for the expansion valve and solenoid valve from dirt that may be in the system. If the system contains appreciable moisture, then this location gives the best results in protecting the expansion valve from freeze-up. If possible, place the filter-drier in a cold location. The acid removal ability of the Catch-All Filter-Drier is the same whether it is installed in the liquid line or suction line.

Catch-All Filter-Driers are frequently installed in the *suction line* just ahead of

the compressor. This procedure is used to clean up a new system or a system that has had a hermetic motor burnout. The main advantage of this location is that it is directly ahead of the compressor, and therefore offers maximum protection to the compressor from all contaminants, even those that may be in the low side of the system. Suction line filter-driers give excellent performance in removing water, dirt and acid. A larger size filter-drier is required than if it had been placed in the liquid line. The refrigerant velocity in the suction line is about six times the velocity in the liquid line. Therefore, a larger filterdrier is required in order to maintain a sufficiently low pressure drop.

The water capacity of a Sporlan Catch-All in the suction line is equal to or slightly greater than the liquid line water capacity. Filtration and acid removal in the suction line is equal to that obtained in the liquid line. The main disadvantage of the suction line location is that a larger more expensive filter-drier is required.

Catch-All Filter-Driers are not recommended for use in the *discharge line*. The water capacity in this location would be greatly reduced due to the high operating temperature.

Catch-All Filter-Driers may be installed in any position, with top or bottom feed. However, it is advisable to mount replaceable core models horizontally so that foreign material cannot drop into the outlet fitting when the cores are removed. Always observe the flow direction. Except for Catch-Alls used in heat pump systems (HPC models), Catch-Alls must never be subjected to reverse flow.

# Application – Installation

## **■ CAPILLARY TUBE SYSTEM**

The C-032-CAP Catch-All is designed specifically for capillary tube systems. This unit consists of a C-032-S with 1/4" copper tubes brazed into each end, giving an overall length of 5.81"/148 mm. Capillary tubes of any size may be inserted into the 1/4" copper tube on this Catch-All, then the tubing pinched down, and soldered. In this way the excellent contaminant removal qualities of the Catch-All can be used on domestic refrigerators and freezers. The C-032-CAP-T model has an access valve for charging purposes.

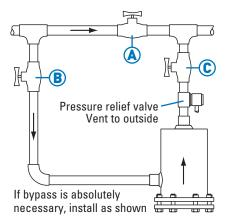
The best filter-drier location is immediately ahead of the capillary tube. The *amount of liquid refrigerant* that the smaller size Catch-All Filter-Driers will contain at 100°F/38°C is shown in table below.

## **■ BYPASS INSTALLATION**

It is preferred that the Catch-All Filter-Drier be installed in the *main liquid line* for maximum protection. When located in a bypass line, dirt or foreign material may pass into the system through the unprotected main line.

When a *bypass* installation is necessary (see illustration), a hand throttling valve **A** is recommended. By throttling valve **A**, a certain portion of refrigerant can be made to pass through the filter-drier. Note that hand valves **B** and **C** are required only if it is desired to replace the filter-drier without pumping down from the receiver. Always pump out the section of the line containing the filter-drier by closing hand

valves **A** and **B** (note direction of flow). Permit isolated section to pump out, close valve **C**, then change the *Catch-All Filter-Drier*.



## **■ WARNING ■**


Dangerous hydraulic pressures may develop if hand valves

B and C are closed and the filter-drier is full of liquid. If there is a possibility of inexperienced personnel closing the valves without pumping down, a pressure relief device is recommended.

## ■ BRAZING AND SOLDERING

The solder fittings on sealed model and replaceable core Catch-All Filter-Driers are copper. Copper fittings are suitable for all types of brazing and soldering alloys including soft solder, 95-5 solder,

Sta-Brite solder, silver brazing alloy, Sil-Fos, or phos-copper alloys. The fittings on the Catch-All have been carefully cleaned and sealed before shipment, and do not require further cleaning before brazing. Proper brazing technique involves using a wet cloth draped around the shell, and/or the use of Parker Virginia Thermal Block™, and proper torch tip for rapid heating, and also directing the flame away from the Catch-All shell.



## **■ SEAL REMOVAL**

The normal procedure in removing seals from either solder or flare connections is to gently cut them away with a knife, as shown in the illustration. With flare connections *caution* should be exercised to avoid damaging the flare surface. The seals cannot be removed and replaced without tearing them.

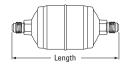


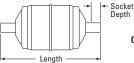
Catch-All Liquid Refrigerant Capacities

| CATOU ALL           |        |             |                 |             | LIQUID ( | CAPACITY                            |       |                |      |        |  |
|---------------------|--------|-------------|-----------------|-------------|----------|-------------------------------------|-------|----------------|------|--------|--|
| CATCH-ALL<br>SERIES | Ol     | JNCES OF RE | FRIGERANT BY WE | IGHT AT 100 | °F       | kg OF REFRIGERANT BY WEIGHT AT 38°C |       |                |      |        |  |
| TYPE NO.            | R-513A | R-290       | R-448A, R-449A  | R-32        | R-454B   | R-513A                              | R-290 | R-448A, R-449A | R-32 | R-454B |  |
| C-030               | 1.4    | 0.6         | 1.3             | 1.1         | 1.2      | 0.04                                | 0.02  | 0.04           | 0.03 | 0.03   |  |
| C-050               | 3.1    | 1.4         | 3.0             | 2.4         | 2.7      | 0.09                                | 0.14  | 0.09           | 0.07 | 0.08   |  |
| C-080               | 4.9    | 2.1         | 4.7             | 3.8         | 4.2      | 0.14                                | 0.06  | 0.13           | 0.11 | 0.12   |  |
| C-160               | 8.5    | 3.7         | 8.2             | 6.6         | 7.3      | 0.24                                | 0.11  | 0.23           | 0.19 | 0.21   |  |
| C-300               | 12.9   | 5.6         | 12.3            | 10.0        | 11.0     | 0.37                                | 0.16  | 0.35           | 0.28 | 0.31   |  |
| C-410               | 15.6   | 6.8         | 15.0            | 12.1        | 13.4     | 0.44                                | 0.19  | 0.42           | 0.34 | 0.38   |  |
| HPC-080             | 8.0    | 3.5         | 7.7             | 6.2         | 6.8      | 0.23                                | 0.10  | 0.22           | 0.18 | 0.20   |  |
| HPC-100             | 8.3    | 3.6         | 8.0             | 6.5         | 7.1      | 0.24                                | 0.10  | 0.23           | 0.18 | 0.20   |  |
| HPC-160             | 10.4   | 4.5         | 10.0            | 8.1         | 8.9      | 0.30                                | 0.13  | 0.28           | 0.23 | 0.25   |  |
| HPC-300             | 16.3   | 7.1         | 15.6            | 12.7        | 14.0     | 0.46                                | 0.20  | 0.44           | 0.36 | 0.39   |  |



## Type C-032 through C-609-S-T-HH Maximum Rated Pressure of 650 psi





c (Ս<u>Լ</u>) us

LISTED

Inches • Ib

## Liquid Line and Suction Line

|                | SERIES<br>LINE TYPE      | SUCTION LINE<br>Type | CONNECTION<br>SIZE                      | VOLUME OF DESSICANT |               | L LENGTH<br>hes | SOLDER<br>SOCKET | DIAMETER<br>of | SHIPPING<br>WEIGHT |  |
|----------------|--------------------------|----------------------|---|---------------------|---------------|-----------------|------------------|----------------|--------------------|--|
| SAE Flare      | ODF Solder               | ODF Solder           | Inches                                  | Cu. In.             | SAE Flare     | ODF Solder      | DEPTH<br>Inches  | BODY<br>Inches | lb                 |  |
| C-032          | C-032-S                  | _                    | 1/4                                     |                     | 4.24          | 3.78            | 0.37             |                |                    |  |
| _              | C-032-CAP<br>C-032-CAP-T | _                    | Extended 1/4 Male                       |                     | _             | 5.78            | _                |                |                    |  |
| C-032-F        | _                        | _                    | 1/4 Male - Inlet<br>1/4 Female - Outlet | 3                   | 3.93          | _               | _                | 1.75           | 1/2                |  |
| C-032-FM       | _                        | _                    | 1/4 Female - Inlet<br>1/4 Male - Outlet |                     | 3.93          | _               | _                |                |                    |  |
| C-033          | C-033-S                  | _                    | 3/8                                     |                     | 4.68          | 3.92            | 0.44             |                |                    |  |
| C-052          | C-052-S                  | _                    | 1/4                                     |                     | 4.72          | 4.26            | 0.37             |                |                    |  |
|                | C-0525-S                 | _                    | 5/16                                    |                     |               | 4.40            | 0.44             | 4              |                    |  |
| C-052-F        | _                        | _                    | 1/4 Male - Inlet<br>1/4 Female - Outlet | 5                   | 4.41          | _               | _                | 2.44           | 3/4                |  |
| C-052-FM       | _                        | _                    | 1/4 Female - Inlet<br>1/4 Male - Outlet |                     | 4.41          | _               | _                |                |                    |  |
| C-053          | C-053-S                  |                      | 3/8                                     |                     | 5.16          | 4.40            | 0.44             |                |                    |  |
| C-082          | C-082-S                  | _                    | 1/4                                     |                     | 5.62          | 5.16            | 0.38             |                |                    |  |
|                | C-0825-S                 |                      | 5/16                                    | 9                   |               | 5.30            | 0.44             | 2.62           | 1-1/4              |  |
| C-083          | C-083-S                  | C-083-S-T-HH         | 3/8                                     | Ů                   | 6.06          | 5.30            | 0.44             |                | 1 .,,              |  |
| C-084          | C-084-S                  | C-084-S-T-HH         | 1/2                                     |                     | 6.32          | 5.42            | 0.50             |                |                    |  |
| C-162          | C-162-S                  | _                    | 1/4                                     |                     | 6.28          | 5.82            | 0.38             |                |                    |  |
|                | C-1625-S                 | _                    | 5/16                                    |                     |               | 5.96            | 0.44             |                |                    |  |
| C-163          | C-163-S                  |                      | 3/8                                     |                     | 6.72          | 5.96            | 0.44             |                |                    |  |
| C-164          | C-164-S                  | C-164-S-T-HH         | 1/2                                     | 16                  | 6.98          | 6.08            | 0.50             | 3.00           | 1-3/4              |  |
| C-165          | C-165-S                  | C-165-S-T-HH         | 5/8                                     |                     | 7.28          | 6.32            | 0.62             |                |                    |  |
| _              | _                        | C-166-S-T-HH         | 3/4                                     |                     | _             | 6.77            | 0.62             |                |                    |  |
|                | C-167-S                  | C-167-S-T-HH         | 7/8                                     |                     |               | 6.92            | 0.75             |                |                    |  |
| C-303          | C-303-S                  | _                    | 3/8                                     |                     | 9.62          | 8.86            | 0.44             |                |                    |  |
| C-304          | C-304-S                  |                      | 1/2                                     |                     | 9.88          | 8.98            | 0.50             |                |                    |  |
| C-305          | C-305-S                  | C-305-S-T-HH         | 5/8                                     | 30                  | 10.18         | 9.22            | 0.62             | 3.00           | 3-1/2              |  |
| _              | C-306-S                  | C-306-S-T-HH         | 3/4                                     |                     | _             | 9.67            | 0.62             |                |                    |  |
| _              | C-307-S                  | C-307-S-T-HH         | 7/8<br>1-1/8                            |                     | _             | 9.82            | 0.75             |                |                    |  |
|                | C-309-S                  | C-309-S-T-HH         |   |                     | <u> </u>      | 9.77            | 0.91             |                |                    |  |
| C-413<br>C-414 | C 414 C                  | _                    | 3/8                                     |                     | 9.61          |                 |                  |                |                    |  |
|                | C-414-S<br>C-415-S       | _                    | 1/2<br>5/8                              | 41                  | 9.88<br>10.18 | 8.98<br>9.22    | 0.50             | 3.50           | 4-1/2              |  |
| C-415          | C-415-S<br>C-417-S       | C-417-S-T-HH         | 5/8<br>7/8                              | 41                  |               | 9.22            | 0.62<br>0.75     | 3.50           | 4-1/2              |  |
| _              | C-417-S<br>C-419-S       | C-417-S-1-HH         | 7/8<br>1-1/8                            |                     | _             | 9.82            | 0.75<br>0.91     |                |                    |  |
|                | U-419-5<br>—             | C-419-S-1-HH         | 7/8                                     |                     |               | 10.34           | 0.91             |                |                    |  |
| _              |                          | C-439-S-T-HH         | 1-1/8                                   |                     |               | 10.34           | 0.75<br>0.91     |                |                    |  |
|                |                          | C-439-5-1-HH         | 1-1/8                                   | 48                  | _             | 10.74           | 0.97             | 4.75           | 8                  |  |
|                |                          | C-4311-5-1-HH        | 1-3/8                                   |                     |               | 10.94           | 1.09             |                |                    |  |
|                | C-607-S                  | C-607-S-T-HH         | 7/8                                     |                     |               | 15.93           | 0.75             |                |                    |  |
| _              | C-609-S                  | C-609-S-T-HH         | 7/8<br>1-1/8                            | 60                  |               | 15.85           | 0.75<br>0.91     | 3.00           | 6                  |  |

 $_{\rm c}{\rm UL_{\rm us}}$  Listed — Guide-SMGT-File No. SA-1756A & B.

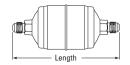
## **SIGNIFICANCE OF THE TYPE NUMBER** The letters and numerals in the Catch-All type number each have a significance.

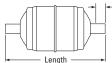
- C indicates Catch-All.
- FIRST TWO DIGITS indicate the cubic inches of desiccant in the given drier size.
- LAST ONE OR TWO DIGITS indicates the fitting size in eighths of an inch. For example: a "3" indicates 3/8" fitting size; a "25" indicates a 5/16" fitting size.
- **NO LETTER** following the last digit indicates an SAE flare fitting.
- -S following the last digit indicates an ODF solder fitting. Other suffix letters indicate special qualities. Examples:
- -T indicates a pressure tap consisting of a Schrader type access valve on the inlet end of the Catch-All.
- HH indicates a charcoal style core for wax removal and clean-up after a hermetic motor burnout.
  - -F indicates a female flare outlet fitting with a male flare inlet fitting.

- **-FM** indicates a female flare inlet fitting with a male flare outlet fitting.
- -CAP indicates a Catch-All particularly designed for installation on capillary tube systems. The fittings (a 1/4" OD copper tube brazed into each end of the Catch-All) permit inserting the capillary tube into this 1/4" tube, pinching down, and soldering to make the connections.



## Type C-032 through C-609-S-T-HH Maximum Rated Pressure of 44.8 bar





- Socket Depth C UL US

Liquid Line and Suction Line

mm • kg

LISTED

|                | SERIES<br>LINE TYPE      | SUCTION LINE<br>TYPE           | CONNECTION<br>SIZE                      | VOLUME OF DESSICANT |            | L LENGTH<br>Im | SOLDER<br>SOCKET | DIAMETER<br>of | SHIPPING<br>WEIGHT |
|----------------|--------------------------|--------------------------------|---|---------------------|------------|----------------|------------------|----------------|--------------------|
| SAE Flare      | ODF Solder               | ODF Solder                     | Inches                                  | cm <sup>3</sup>     | SAE Flare  | ODF Solder     | DEPTH<br>mm      | BODY<br>mm     | kg                 |
| C-032          | C-032-S                  | _                              | 1/4                                     |                     | 108        | 96             | 9                |                |                    |
| _              | C-032-CAP<br>C-032-CAP-T | _                              | Extended 1/4 Male                       |                     | -          | 147            | _                |                |                    |
| C-032-F        | _                        | _                              | 1/4 Male - Inlet<br>1/4 Female - Outlet | 49                  | 100        | _              | _                | 44             | 0.2                |
| C-032-FM       | _                        | _                              | 1/4 Female - Inlet<br>1/4 Male - Outlet |                     | 100        | _              | _                |                |                    |
| C-033          | C-033-S                  | _                              | 3/8                                     |                     | 119        | 100            | 11               |                |                    |
| C-052          | C-052-S                  | _                              | 1/4                                     |                     | 120        | 108            | 9                |                |                    |
|                | C-0525-S                 | _                              | 5/16                                    |                     |            | 112            | 11               |                |                    |
| C-052-F        | _                        | _                              | 1/4 Male - Inlet<br>1/4 Female - Outlet | 82                  | 112        | _              | _                | 62             | 0.3                |
| C-052-FM       | _                        | _                              | 1/4 Female - Inlet<br>1/4 Male - Outlet |                     | 112        | _              | _                |                |                    |
| C-053          | C-053-S                  | _                              | 3/8                                     |                     | 131        | 112            | 11               |                |                    |
| C-082          | C-082-S                  | _                              | 1/4                                     |                     | 143        | 131            | 10               |                |                    |
| _              | C-0825-S                 |                                | 5/16                                    | 147                 | _          | 135            | 11               | 67             | 0.6                |
| C-083          | C-083-S                  | C-083-S-T-HH                   | 3/8                                     |                     | 154        | 135            | 11<br>13         |                |                    |
| C-084<br>C-162 | C-084-S<br>C-162-S       | C-084-S-T-HH                   | 1/2<br>1/4                              |                     | 161<br>160 | 138<br>148     | 10               |                |                    |
| U-10Z<br>—     | C-1625-S                 | _                              | 5/16                                    |                     | —          | 151            | 11               |                |                    |
| C-163          | C-163-S                  |                                | 3/8                                     |                     | 171        | 151            | 11               |                |                    |
| C-164          | C-164-S                  | C-164-S-T-HH                   | 1/2                                     | 262                 | 177        | 154            | 13               | 76             | 0.8                |
| C-165          | C-165-S                  | C-165-S-T-HH                   | 5/8                                     | 202                 | 185        | 161            | 16               | , ,            | 0.0                |
| _              | _                        | C-166-S-T-HH                   | 3/4                                     |                     | _          | 172            | 16               |                |                    |
| _              | C-167-S                  | C-167-S-T-HH                   | 7/8                                     |                     | _          | 176            | 19               |                |                    |
| C-303          | C-303-S                  | _                              | 3/8                                     |                     | 246        | 225            | 11               |                |                    |
| C-304          | C-304-S                  | _                              | 1/2                                     |                     | 251        | 228            | 13               |                |                    |
| C-305          | C-305-S                  | C-305-S-T-HH                   | 5/8                                     | 492                 | 259        | 234            | 16               | 76             | 1.6                |
| _              | C-306-S                  | C-306-S-T-HH                   | 3/4                                     | 492                 | _          | 246            | 16               | /0             | 1.0                |
| _              | C-307-S                  | C-307-S-T-HH                   | 7/8                                     |                     | _          | 249            | 19               |                |                    |
|                | C-309-S                  | C-309-S-T-HH                   | 1-1/8                                   |                     |            | 248            | 23               |                |                    |
| C-413          |                          | _                              | 3/8                                     |                     | 244        |                | <del>-</del>     |                |                    |
| C-414          | C-414-S                  | _                              | 1/2                                     |                     | 251        | 230            | 13               |                |                    |
| C-415          | C-415-S                  |                                | 5/8                                     | 672                 | 259        | 237            | 16               | 89             | 2.1                |
| _              | C-417-S                  | C-417-S-T-HH                   | 7/8                                     |                     | _          | 249            | 19               |                |                    |
|                | C-419-S                  | C-419-S-T-HH                   | 1-1/8                                   |                     | _          | 248            | 23               |                |                    |
| _              | _                        | C-437-S-T-HH                   | 7/8                                     |                     |            | 263            | 19               |                |                    |
| _              | _                        | C-439-S-T-HH<br>C-4311-S-T-HH  | 1-1/8<br>1-3/8                          | 787                 | _          | 273<br>278     | 23<br>25         | 121            | 3.6                |
| _              |                          | C-4311-5-1-HH<br>C-4313-S-T-HH | 1-3/8<br>1-5/8                          |                     |            | 278            | 25<br>28         |                |                    |
|                | C-607-S                  | C-607-S-T-HH                   | 7/8                                     |                     |            | 405            | 19               |                |                    |
|                | C-609-S                  | C-609-S-T-HH                   | 1-1/8                                   | 983                 | _          | 403            | 23               | 76             | 2.7                |

 $_{\rm c}{\rm UL_{us}}$  Listed — Guide-SMGT-File No. SA-1756A & B.

Sealed Type - Refrigerant 134a





| Sealed Type        | - 11011     | igorai II  |              |                       |                     |                      |  |                             |   |
|--------------------|-------------|------------|--------------|-----------------------|---------------------|----------------------|--|-----------------------------|---|
|                    | SUR         | FACE       | RATINGS      | AT AHRI ST            | ANDARD C            | ONDITIONS            | SELECTION R                                  | ECOMMEND                    | ATIONS (Tons)                                     |
| ТҮРЕ               | FILTE       | RING<br>EA |              | CAPACITY<br>IT 50 PPM |                     | GERANT<br>CAPACITY   | REFRIGERATION                                | AIR C                       | ONDITIONING                                       |
|                    | Sq.<br>Inch | cm²        | 75°F<br>25°C | 125°F<br>50°C         | Tons at<br>1 psi ∆P | kW at<br>0.07 bar ΔP | Commercial &<br>Low Temperature<br>Equipment | O.E.M.<br>Self<br>Contained | Field Replacement<br>or Field Built-Up<br>Systems |
| C-032              |             |            |              |                       |                     |                      |  |                             |   |
| C-032-CAP          |             |            |              |                       |                     |                      |  |                             |   |
| C-032-S            |             |            |              |                       | 1.3                 | 4.6                  |  |                             |   |
| C-032-F            | 9           | 58         | 67           | 48                    |                     |                      | 1/4  | 3/4                         | 1/2   |
| C-032-FM           |             |            |              |                       |                     |                      |  |                             |   |
| C-033              |             |            |              |                       | 3.2                 | 11.2                 |  |                             |   |
| C-033-S            |             |            |              |                       | 3.5                 | 12.3                 |  |                             |   |
| C-052              |             |            |              |                       |                     |                      |  |                             |   |
| C-052-S            |             |            |              |                       | 1.9                 | 6.7                  |  |                             |   |
| C-052-F            |             |            |              |                       |                     |                      |  | 4.1                         |   |
| C-052-FM           | 15          | 97         | 158          | 114                   | 2.1                 | 10.0                 | 1/3  | 1 thru 2                    | 3/4 thru 1  |
| C-0525-S           |             |            |              |                       | 3.1                 | 10.9                 |  |                             |   |
| C-053              |             |            |              |                       | 3.8                 | 13.3                 |  |                             |   |
| C-053-S<br>C-082   |             |            |              |                       | 4.3                 | 15.1                 |  |                             |   |
| C-082-S            | -           |            |              |                       | 1.9                 | 6.7                  |  |                             |   |
| C-0825-S           | }           |            |              |                       | 3.3                 | 11.6                 | 1/2 thru 1-1/2                               |                             |   |
| C-083              | 21          | 135        | 261          | 188                   | 4.2                 | 14.7                 |  | 1 thru 4                    | 3/4 thru 2  |
| C-083-S            |             | 133        | 201          | 100                   | 4.7                 | 16.5                 | 1/2 11111 1-1/2                              | I tillu 4                   | 3/4 tillu 2                                       |
| C-084              |             |            |              |                       | 7.4                 | 26.0                 |  |                             |   |
| C-084-S            |             |            |              |                       | 7.9                 | 27.7                 |  |                             |   |
| C-162              |             |            |              |                       |                     |                      |  |                             |   |
| C-162-S            |             |            |              |                       | 1.9                 | 6.7                  |  |                             |   |
| C-1625-S           |             |            |              |                       | 3.3                 | 11.6                 |  |                             |   |
| C-163              |             |            |              |                       | 4.2                 | 14.7                 |  |                             |   |
| C-163-S            | 33          | 213        | 396          | 285                   | 4.7                 | 16.5                 | 1 thru 2                                     | 2 thru                      | 1 thru 5  |
| C-164              |             |            |              |                       | 9.3                 | 32.6                 |  | 7-1/2                       |   |
| C-164-S            |             |            |              |                       | 10.1                | 35.5                 |  |                             |   |
| C-165              |             |            |              |                       | 11.0                | 38.6                 |  |                             |   |
| C-165-S            |             |            |              |                       | 12.6                | 44.2                 |  |                             |   |
| C-303              |             |            |              |                       | 4.2                 | 14.7                 |  |                             |   |
| C-303-S            |             |            |              |                       | 4.7                 | 16.5                 |  |                             |   |
| C-304              |             |            |              |                       | 9.3                 | 32.6                 |  |                             |   |
| C-304-S            | 53          | 342        | 756          | 545                   | 10.1                | 35.5                 | 3 thru 5                                     | 4 thru 15                   | 3 thru 7-1/2                                      |
| C-305              |             |            |              |                       | 13.6                | 47.7                 |  |                             |   |
| C-305-S            |             |            |              |                       | 15.5                | 54.4                 |  |                             |   |
| C-307-S            | -           |            |              |                       | 19.8                | 69.5                 |  |                             |   |
| C-414              | -           |            |              |                       | 10.5                | 36.9                 |  |                             |   |
| C-414-S            | -           |            |              |                       | 11.4                | 40.0                 |  | 7.4/0                       |   |
| C-415              | 67          | 432        | 1017         | 733                   | 14.5                | 50.9                 | 5 thru 10                                    | 7-1/2                       | 5 thru 12   |
| C-415-S            |             |            |              |                       | 16.1                | 56.5                 |  | thru 18                     |   |
| C-417-S<br>C-419-S | -           |            |              |                       | 20.3                | 71.3<br>78.3         |  |                             |   |
| C-607-S            |             |            |              |                       | 26.6                | 93.4                 |  |                             |   |
| C-609-S            | 106         | 684        | 1512         | 1090                  | 30.4                | 106.7                | 15   | 20 thru 25                  | 15  |
| J-00J-0            |             |            | 1            |                       | J JU.4              | 100.7                |  |                             |   |

For suction line filter-driers see page 36

# Liquid Line Ratings and Selection Recommendations

Sealed Type - Refrigerant 22

|           | SUR         | FACE            | RATINGS.     | AT AHRI ST           | ANDARD C            | ONDITIONS            | SELECTION R                                  | ECOMMEND                    | ATIONS (Tons)                                     |
|-----------|-------------|-----------------|--------------|----------------------|---------------------|----------------------|--|-----------------------------|---|
| ТҮРЕ      | FILTE       | RING            | WATER O      | CAPACITY<br>T 60 PPM |                     | GERANT<br>CAPACITY   | REFRIGERATION                                |                             | ONDITIONING                                       |
|           | Sq.<br>Inch | cm <sup>2</sup> | 75°F<br>25°C | 125°F<br>50°C        | Tons at<br>1 psi ∆P | kW at<br>0.07 bar ΔP | Commercial &<br>Low Temperature<br>Equipment | O.E.M.<br>Self<br>Contained | Field Replacement<br>or Field Built-Up<br>Systems |
| C-032     |             |                 |              |                      |                     |                      |  |                             |   |
| C-032-CAP |             |                 |              |                      |                     |                      |  |                             |   |
| C-032-S   |             |                 |              |                      | 1.5                 | 5.3                  |  |                             |   |
| C-032-F   | 9           | 58              | 61           | 50                   |                     |                      | 1/4  | 1                           | 1/2   |
| C-032-FM  |             |                 |              |                      |                     |                      |  |                             |   |
| C-033     |             |                 |              |                      | 3.5                 | 12.3                 |  |                             |   |
| C-033-S   |             |                 |              |                      | 3.8                 | 13.3                 |  |                             |   |
| C-052     |             |                 |              |                      |                     |                      |  |                             |   |
| C-052-S   | 1           |                 |              |                      | 2.1                 | 7.4                  |  |                             |   |
| C-052-F   | 1           |                 |              |                      | 2.1                 | 7.4                  |  |                             |   |
| C-052-FM  | 15          | 97              | 146          | 119                  |                     |                      | 1/3  | 1 thru 3                    | 3/4 thru 2  |
| C-0525-S  |             |                 |              |                      | 3.4                 | 11.9                 |  |                             |   |
| C-053     |             |                 |              |                      | 4.1                 | 14.4                 |  |                             |   |
| C-053-S   |             |                 |              |                      | 4.7                 | 16.5                 |  |                             |   |
| C-082     |             |                 |              |                      | 0.1                 | 7.4                  |  |                             |   |
| C-082-S   | İ           |                 |              |                      | 2.1                 | 7.4                  |  |                             |   |
| C-0825-S  | İ           |                 |              |                      | 3.7                 | 13.0                 | 1/2 thru 1-1/2                               |                             |   |
| C-083     | 21          | 135             | 240          | 196                  | 4.5                 | 15.8                 |  | 1 thru 5                    | 1 thru 2  |
| C-083-S   |             |                 |              |                      | 5.2                 | 18.3                 |  |                             |   |
| C-084     |             |                 |              |                      | 8.1                 | 28.4                 |  |                             |   |
| C-084-S   |             |                 |              |                      | 8.7                 | 30.5                 |  |                             |   |
| C-162     |             |                 |              |                      |                     |                      |  |                             |   |
| C-162-S   |             |                 |              |                      | 2.1                 | 7.4                  |  |                             |   |
| C-1625-S  |             |                 |              |                      | 3.7                 | 13.0                 |  |                             |   |
| C-163     |             |                 |              |                      | 4.5                 | 15.8                 |  |                             |   |
| C-163-S   | 33          | 213             | 364          | 297                  | 5.2                 | 18.3                 | 1-1/2 thru 3                                 | 2 thru 10                   | 1-1/2 thru 5                                      |
| C-164     |             |                 |              |                      | 10.1                | 35.5                 | ,  |                             | ,   |
| C-164-S   |             |                 |              |                      | 11.0                | 38.6                 |  |                             |   |
| C-165     |             |                 |              |                      | 12.1                | 42.5                 |  |                             |   |
| C-165-S   | 1           |                 |              |                      | 13.8                | 48.4                 |  |                             |   |
| C-303     |             |                 |              |                      | 4.6                 | 16.1                 |  |                             |   |
| C-303-S   | 1           |                 |              |                      | 5.3                 | 18.6                 |  |                             |   |
| C-304     |             |                 |              |                      | 10.1                | 35.5                 |  |                             |   |
| C-304-S   | 53          | 342             | 696          | 567                  | 11.0                | 38.6                 | 3 thru 5                                     | 5 thru 15                   | 4 thru 10   |
| C-305     |             |                 |              |                      | 14.9                | 52.3                 |  |                             |   |
| C-305-S   | 1           |                 |              |                      | 16.9                | 59.3                 |  |                             |   |
| C-307-S   | 1           |                 |              |                      | 21.6                | 75.8                 |  |                             |   |
| C-414     |             |                 |              |                      | 11.5                | 40.4                 |  |                             |   |
| C-414-S   |             |                 |              |                      | 12.4                | 43.5                 |  |                             |   |
| C-415     |             |                 |              |                      | 15.8                | 55.5                 |  | 7-1/2                       | - 4/6 /   |
| C-415-S   | 67          | 432             | 936          | 763                  | 17.5                | 61.4                 | 5 thru 12                                    | thru 23                     | 7-1/2 thru 15                                     |
| C-417-S   |             |                 |              |                      | 22.1                | 77.6                 |  |                             |   |
| C-419-S   |             |                 |              |                      | 24.3                | 85.3                 |  |                             |   |
| C-607-S   |             | _               |              |                      | 29.1                | 102.1                |  |                             | _   |
| C-609-S   | 106         | 684             | 1392         | 1134                 | 33.2                | 116.5                | 15   | 25 thru 30                  | 20  |





For suction line filter-driers see page 36

Sealed Type - Refrigerant 404A & 507









For suction line filter-driers see page 36

| Sealed Type        | s – neii    | ngeran          | 1 404A 0     | x 507                 |                     |                      |  |                             |   |
|--------------------|-------------|-----------------|--------------|-----------------------|---------------------|----------------------|--|-----------------------------|---|
|                    | SUR         | FACE            | RATINGS      | AT AHRI ST            | ANDARD C            | ONDITIONS            | SELECTION R                                  | ECOMMEND                    | ATIONS (Tons)                                     |
| ТҮРЕ               | FILTE       | RING<br>EA      |              | CAPACITY<br>IT 50 PPM |                     | GERANT<br>CAPACITY   | REFRIGERATION                                | AIR C                       | ONDITIONING                                       |
|                    | Sq.<br>Inch | cm <sup>2</sup> | 75°F<br>25°C | 125°F<br>50°C         | Tons at<br>1 psi ∆P | kW at<br>0.07 bar ΔP | Commercial &<br>Low Temperature<br>Equipment | O.E.M.<br>Self<br>Contained | Field Replacement<br>or Field Built-Up<br>Systems |
| C-032              |             |                 |              |                       |                     |                      |  |                             |   |
| C-032-CAP          |             |                 |              |                       |                     |                      |  |                             |   |
| C-032-S            |             |                 |              |                       | 1.0                 | 3.5                  |  |                             |   |
| C-032-F            | 9           | 58              | 71           | 58                    |                     |                      | 1/4  | 3/4                         | 1/2   |
| C-032-FM           | -           |                 |              |                       |                     | 0.4                  |  |                             |   |
| C-033              | -           |                 |              |                       | 2.3                 | 8.1                  |  |                             |   |
| C-033-S            |             |                 |              |                       | 2.6                 | 9.1                  |  |                             |   |
| C-052              | -           |                 |              |                       |                     |                      |  |                             |   |
| C-052-S<br>C-052-F | -           |                 |              |                       | 1.4                 | 4.9                  |  |                             |   |
| C-052-FM           | 15          | 97              | 169          | 138                   |                     |                      | 1/3  | 1 thru 2                    | 3/4 thru 1  |
| C-0525-S           | 13          | 37              | 109          | 130                   | 2.3                 | 8.1                  | 1/3  | I tillu Z                   | 3/4 1111111                                       |
| C-053              | -           |                 |              |                       | 2.7                 | 9.5                  |  |                             |   |
| C-053-S            |             |                 |              |                       | 3.1                 | 10.9                 |  |                             |   |
| C-082              |             |                 |              |                       |                     |                      |  |                             |   |
| C-082-S            |             |                 |              |                       | 1.4                 | 4.9                  |  |                             |   |
| C-0825-S           |             |                 |              |                       | 2.4                 | 8.4                  | -  |                             |   |
| C-083              | 21          | 135             | 279          | 227                   | 3.0                 | 10.5                 | 1/2 thru 1                                   | 1 thru 4                    | 3/4 thru 2  |
| C-083-S            |             |                 |              |                       | 3.4                 | 11.9                 | •  |                             |   |
| C-084              |             |                 |              |                       | 5.5                 | 19.3                 |  |                             |   |
| C-084-S            | 1           |                 |              |                       | 5.9                 | 20.7                 |  |                             |   |
| C-162              |             |                 |              |                       | 1.4                 | 4.9                  |  |                             |   |
| C-162-S            |             |                 |              |                       | 1.4                 | 4.9                  |  |                             |   |
| C-1625-S           |             |                 |              |                       | 2.4                 | 8.4                  |  |                             |   |
| C-163              |             |                 |              |                       | 3.0                 | 10.5                 |  |                             |   |
| C-163-S            | 33          | 213             | 424          | 345                   | 3.4                 | 11.9                 | 3/4 thru 2                                   | 2 thru 7-1/2                | 1 thru 4  |
| C-164              |             |                 |              |                       | 6.8                 | 23.9                 |  |                             |   |
| C-164-S            |             |                 |              |                       | 7.3                 | 25.6                 |  |                             |   |
| C-165              | -           |                 |              |                       | 8.2                 | 28.8                 |  |                             |   |
| C-165-S            |             |                 |              |                       | 9.2                 | 32.3                 |  |                             |   |
| C-303              | -           |                 |              |                       | 3.0                 | 10.5                 |  |                             |   |
| C-303-S            | -           |                 |              |                       | 3.4                 | 11.9                 |  |                             |   |
| C-304<br>C-304-S   | F2          | 242             | 900          | GE0                   | 6.8                 | 23.9                 | 2 thru 5                                     | 4 thr.: 12                  | 2 thru 7 1/2                                      |
| C-304-S<br>C-305   | 53          | 342             | 809          | 658                   | 7.3<br>9.9          | 25.6<br>34.7         | Z UIFU 5                                     | 4 thru 12                   | 3 thru 7-1/2                                      |
| C-305-S            | -           |                 |              |                       | 11.3                | 34.7                 |  |                             |   |
| C-307-S            | -           |                 |              |                       |                     |                      |  |                             |   |
| C-414              |             |                 |              |                       | 7.6                 | 50.5<br>26.7         |  |                             |   |
| C-414-S            | 1           |                 |              |                       | 8.3                 | 29.1                 |  |                             |   |
| C-415              | i           |                 |              |                       | 10.6                | 37.2                 |  |                             |   |
| C-415-S            | 67          | 432             | 1088         | 885                   | 11.8                | 41.4                 | 5 thru 10                                    | 5 thru 15                   | 5 thru 12   |
| C-417-S            |             |                 |              |                       | 14.8                | 51.9                 |  |                             |   |
| C-419-S            | 1           |                 |              |                       | 16.3                | 57.2                 |  |                             |   |
| C-607-S            | 100         | 604             | 1610         | 1210                  | 19.5                | 103.5                | 10   | 1E +b 20                    | 10  |
| C-609-S            | 106         | 684             | 1618         | 1316                  | 22.3                | 78.3                 | 10   | 15 thru 20                  | 10  |

NOTE: The variation in flow ratings of filter-driers having the same size core and shell is caused by the difference in connection sizes used. R-502 water capacities are similar to R-404A and R-507.

# Liquid Line Ratings and Selection Recommendations

Sealed Type - Refrigerant 407C

| Sealed Type         |             | FACE            |              | AT AHRI ST          | ANDARD C            | ONDITIONS            | SELECTION R                                  | ECOMMEND                    | ATIONS (Tons)                                     |
|---------------------|-------------|-----------------|--------------|---------------------|---------------------|----------------------|--|-----------------------------|---|
| ТҮРЕ                | FILTE       | RING<br>REA     |              | APACITY<br>T 50 PPM |                     | GERANT<br>CAPACITY   | REFRIGERATION                                | AIR C                       | ONDITIONING                                       |
|                     | Sq.<br>Inch | cm <sup>2</sup> | 75°F<br>25°C | 125°F<br>50°C       | Tons at<br>1 psi ∆P | kW at<br>0.07 bar ΔP | Commercial &<br>Low Temperature<br>Equipment | O.E.M.<br>Self<br>Contained | Field Replacement<br>or Field Built-Up<br>Systems |
| C-032               |             |                 |              |                     |                     |                      |  |                             |   |
| C-032-CAP           |             |                 |              |                     |                     |                      |  |                             |   |
| C-032-S             |             |                 |              |                     | 1.3                 | 4.6                  |  |                             |   |
| C-032-F             | 9           | 58              | 52           | 17                  |                     |                      | 1/4  | 1                           | 1/2   |
| C-032-FM            |             |                 |              |                     |                     | 44.0                 |  |                             |   |
| C-033               |             |                 |              |                     | 3.2                 | 11.2                 |  |                             |   |
| C-033-S             |             |                 |              |                     | 3.5                 | 12.3                 |  |                             |   |
| C-052               |             |                 |              |                     |                     |                      |  |                             |   |
| C-052-S             |             |                 |              |                     | 1.9                 | 6.7                  |  |                             |   |
| C-052-F<br>C-052-FM | 15          | 97              | 123          | 40                  |                     |                      | 1/3  | 1 thru 3                    | 3/4 thru 2  |
| C-0525-S            | 10          | 37              | 123          | 40                  | 3.1                 | 10.9                 | 1/3  | I unu s                     | 3/4 till til Z                                    |
| C-053               |             |                 |              |                     | 3.8                 | 13.3                 |  |                             |   |
| C-053-S             |             |                 |              |                     | 4.3                 | 15.1                 |  |                             |   |
| C-082               |             |                 |              |                     |                     |                      |  |                             |   |
| C-082-S             |             |                 |              |                     | 1.9                 | 6.7                  |  |                             |   |
| C-0825-S            |             |                 |              |                     | 3.3                 | 11.6                 | 1/2 thru 1-1/2                               |                             |   |
| C-083               | 21          | 135             | 202          | 65                  | 4.2                 | 14.7                 |  | 1 thru 5                    | 1 thru 2  |
| C-083-S             |             |                 |              |                     | 4.7                 | 16.5                 | .,, _  |                             | 2   |
| C-084               |             |                 |              |                     | 7.5                 | 26.3                 |  |                             |   |
| C-084-S             |             |                 |              |                     | 8.0                 | 28.1                 |  |                             |   |
| C-162               |             |                 |              |                     | 1.0                 |                      |  |                             |   |
| C-162-S             |             |                 |              |                     | 1.9                 | 6.7                  |  |                             |   |
| C-1625-S            |             |                 |              |                     | 3.3                 | 11.6                 |  |                             |   |
| C-163               |             |                 |              |                     | 4.2                 | 14.7                 |  |                             |   |
| C-163-S             | 33          | 213             | 307          | 100                 | 4.7                 | 16.5                 | 1-1/2 thru 3                                 | 2 thru 10                   | 1-1/2 thru 5                                      |
| C-164               |             |                 |              |                     | 9.3                 | 32.6                 |  |                             |   |
| C-164-S             |             |                 |              |                     | 10.1                | 35.5                 |  |                             |   |
| C-165               |             |                 |              |                     | 11.1                | 39.0                 |  |                             |   |
| C-165-S             |             |                 |              |                     | 12.7                | 44.6                 |  |                             |   |
| C-303               |             |                 |              |                     | 4.2                 | 14.7                 |  |                             |   |
| C-303-S             |             |                 |              |                     | 4.7                 | 16.5                 |  |                             |   |
| C-304               | F.0         | 0.00            | F00          | 100                 | 9.3                 | 32.6                 | 0.4  | F.(1 00                     | 4.1. 40   |
| C-304-S             | 53          | 342             | 586          | 189                 | 10.1                | 35.5                 | 3 thru 5                                     | 5 thru 20                   | 4 thru 10   |
| C-305               |             |                 |              |                     | 13.7                | 48.1                 |  |                             |   |
| C-305-S             |             |                 |              |                     | 15.5                | 54.4                 |  |                             |   |
| C-307-S<br>C-414    |             |                 |              |                     | 19.9                | 69.8                 |  |                             |   |
| C-414-S             |             |                 |              |                     | 10.5<br>11.4        | 36.9<br>40.0         |  |                             |   |
| C-414-5             |             |                 |              |                     | 14.6                | 51.2                 |  | 7-1/2                       |   |
| C-415-S             | 67          | 432             | 788          | 254                 | 16.2                | 56.9                 | 5 thru 12                                    | thru 23                     | 7-1/2 thru 15                                     |
| C-417-S             |             |                 |              |                     | 20.4                | 71.6                 |  | und 20                      |   |
| C-419-S             |             |                 |              |                     | 22.4                | 78.6                 |  |                             |   |
| C-607-S             |             |                 | l            |                     | 26.8                | 94.1                 |  |                             | _   |
| C-609-S             | 106         | 684             | 1172         | 378                 | 30.7                | 107.8                | 15   | 25 thru 30                  | 20  |





For suction line filter-driers see page 36

Sealed Type - Refrigerant 407A





| Sealed Type |             | FACE            |              | AT AHRI ST          | ANDARD C            | ONDITIONS            | SELECTION R                                  | ECOMMEND                    | ATIONS (Tons)                                     |
|-------------|-------------|-----------------|--------------|---------------------|---------------------|----------------------|--|-----------------------------|---|
| ТҮРЕ        | FILTE       | RING            |              | APACITY<br>T 50 PPM |                     | GERANT<br>CAPACITY   | REFRIGERATION                                | AIR C                       | ONDITIONING                                       |
|             | Sq.<br>Inch | cm <sup>2</sup> | 75°F<br>25°C | 125°F<br>50°C       | Tons at<br>1 psi ∆P | kW at<br>0.07 bar ΔP | Commercial &<br>Low Temperature<br>Equipment | O.E.M.<br>Self<br>Contained | Field Replacement<br>or Field Built-Up<br>Systems |
| C-032       |             |                 |              |                     |                     |                      |  |                             |   |
| C-032-CAP   |             |                 |              |                     |                     |                      |  |                             |   |
| C-032-S     |             |                 |              |                     | 1.3                 | 4.4                  |  |                             |   |
| C-032-F     | 9           | 58              | 37           | 27                  |                     |                      | 1/4  | 1                           | 1/2   |
| C-032-FM    |             |                 |              |                     |                     |                      |  |                             |   |
| C-033       |             |                 |              |                     | 3.0                 | 10.7                 |  |                             |   |
| C-033-S     |             |                 |              |                     | 3.3                 | 11.7                 |  |                             |   |
| C-052       |             |                 |              |                     |                     |                      |  |                             |   |
| C-052-S     | ]           |                 |              |                     | 1.8                 | 6.3                  |  |                             |   |
| C-052-F     |             |                 |              |                     | 1.0                 | 0.5                  |  |                             |   |
| C-052-FM    | 15          | 97              | 98           | 72                  |                     |                      | 1/3  | 1 thru 3                    | 3/4 thru 2  |
| C-0525-S    |             |                 |              |                     | 2.8                 | 9.8                  |  |                             |   |
| C-053       |             |                 |              |                     | 3.6                 | 12.6                 |  |                             |   |
| C-053-S     |             |                 |              |                     | 4.1                 | 14.3                 |  |                             |   |
| C-082       |             |                 |              |                     | 1.8                 | 6.3                  |  |                             |   |
| C-082-S     |             |                 |              |                     | 1.0                 | 0.5                  |  |                             |   |
| C-0825-S    | 21          |                 |              |                     | 3.0                 | 10.6                 |  |                             |   |
| C-083       |             | 135             | 145          | 107                 | 3.9                 | 13.8                 | 1/2 thru 1-1/2                               | 1 thru 5                    | 1 thru 2  |
| C-083-S     |             |                 |              |                     | 4.5                 | 15.8                 |  |                             |   |
| C-084       | ]           |                 |              |                     | 6.6                 | 23.3                 |  |                             |   |
| C-084-S     |             |                 |              |                     | 7.6                 | 26.6                 |  |                             |   |
| C-162       |             |                 |              |                     | 1.0                 | 6.3                  |  |                             |   |
| C-162-S     |             |                 |              |                     | 1.8                 | 0.5                  |  |                             |   |
| C-1625-S    |             |                 |              |                     | 3.0                 | 10.6                 |  |                             |   |
| C-163       |             |                 |              |                     | 3.9                 | 13.8                 |  |                             |   |
| C-163-S     | 33          | 213             | 216          | 159                 | 4.5                 | 15.8                 | 1-1/2 thru 3                                 | 2 thru 10                   | 1-1/2 thru 5                                      |
| C-164       |             |                 |              |                     | 8.8                 | 30.9                 |  |                             |   |
| C-164-S     |             |                 |              |                     | 9.6                 | 33.6                 |  |                             |   |
| C-165       |             |                 |              |                     | 10.5                | 36.9                 |  |                             |   |
| C-165-S     |             |                 |              |                     | 12.1                | 42.5                 |  |                             |   |
| C-303       |             |                 |              |                     | 4.0                 | 13.9                 |  |                             |   |
| C-303-S     | ]           |                 |              |                     |                     |                      |  |                             |   |
| C-304       | [           |                 |              |                     | 8.8                 | 30.9                 |  |                             |   |
| C-304-S     | 53          | 342             | 430          | 317                 | 9.6                 | 33.6                 | 3 thru 5                                     | 5 thru 20                   | 4 thru 10   |
| C-305       | ]           |                 |              |                     | 12.9                | 45.3                 |  |                             |   |
| C-305-S     | [           |                 |              |                     | 14.7                | 51.6                 |  |                             |   |
| C-307-S     |             |                 |              |                     | 18.8                | 66.0                 |  |                             |   |
| C-414       |             |                 |              |                     | 10.0                | 35.0                 |  |                             |   |
| C-414-S     | ]           |                 |              |                     | 10.8                | 37.9                 |  |                             |   |
| C-415       | 67          | 432             | 598          | 440                 | 13.8                | 48.4                 | 5 thru 12                                    | 7-1/2                       | 7-1/2 thru 15                                     |
| C-415-S     | ] 0/        | 432             | ეშნ          | 440                 | 15.3                | 53.7                 | o untu 12                                    | thru 23                     | 7-1/2 tillu 15                                    |
| C-417-S     | ]           |                 |              |                     | 19.3                | 67.7                 |  |                             |   |
| C-419-S     | ]           |                 |              |                     | 21.2                | 74.4                 |  |                             |   |
| C-607-S     | 106         | 684             | 970          | 713                 | 25.3                | 88.8                 | 15   | 25 thru 30                  | 20  |
| C-609-S     | 106         | 004             | 3/0          | /13                 | 28.9                | 101.4                | 10   | 25 11111 30                 | 20  |

For suction line filter-driers see page 36

Sealed Type - Refrigerant 407F

|                  | CHE         | FACE            | RATINGS      | AT AHRI ST          | ANDARD C            | ONDITIONS            | SELECTION R                                  | ECOMMEND                    | ATIONS (Tons)                                     |
|------------------|-------------|-----------------|--------------|---------------------|---------------------|----------------------|--|-----------------------------|---|
| ТҮРЕ             | FILTE       | RING<br>REA     | WATER C      | APACITY<br>T 50 PPM |                     | GERANT<br>CAPACITY   | REFRIGERATION                                | AIR C                       | ONDITIONING                                       |
|                  | Sq.<br>Inch | cm <sup>2</sup> | 75°F<br>25°C | 125°F<br>50°C       | Tons at<br>1 psi ∆P | kW at<br>0.07 bar ΔP | Commercial &<br>Low Temperature<br>Equipment | O.E.M.<br>Self<br>Contained | Field Replacement<br>or Field Built-Up<br>Systems |
| C-032            |             |                 |              |                     |                     |                      |  |                             |   |
| C-032-CAP        |             |                 |              |                     |                     |                      |  |                             |   |
| C-032-S          |             |                 |              |                     | 1.4                 | 4.9                  |  |                             |   |
| C-032-F          | 9           | 58              | 24           | 18                  |                     |                      | 1/4  | 1                           | 1/2   |
| C-032-FM         |             |                 |              |                     |                     |                      |  |                             |   |
| C-033            |             |                 |              |                     | 3.4                 | 11.8                 |  |                             |   |
| C-033-S          |             |                 |              |                     | 3.7                 | 12.9                 |  |                             |   |
| C-052            |             |                 |              |                     |                     |                      |  |                             |   |
| C-052-S          |             |                 |              |                     | 2.0                 | 6.9                  |  |                             |   |
| C-052-F          | 45          | 0.7             | 0.5          | 40                  |                     |                      | 1/0  | 1.1. 0                      | 0/4 11 0  |
| C-052-FM         | 15          | 97              | 65           | 48                  | 2.0                 | 11.4                 | 1/3  | 1 thru 3                    | 3/4 thru 2  |
| C-0525-S         |             |                 |              |                     | 3.3                 | 11.4                 |  |                             |   |
| C-053<br>C-053-S |             |                 |              |                     | 4.0<br>4.5          | 13.9<br>15.7         |  |                             |   |
| C-033-3          |             |                 |              |                     | 4.0                 | 13.7                 |  |                             |   |
| C-082-S          |             |                 |              |                     | 2.0                 | 6.9                  |  |                             |   |
| C-0825-S         |             |                 |              | 71                  | 3.6                 | 12.5                 | 1/2 thru 1-1/2                               |                             |   |
| C-083            | 21          | 135             | 96           |                     | 4.3                 | 15.2                 |  | 1 thru 5                    | 1 thru 2  |
| C-083-S          |             | 100             | 00           | / / /               | 5.0                 | 17.4                 |  | T till ti                   | T unu Z   |
| C-084            |             |                 |              |                     | 7.8                 | 27.2                 |  |                             |   |
| C-084-S          |             |                 |              |                     | 9.2                 | 32.4                 |  |                             |   |
| C-162            |             |                 |              |                     |                     |                      |  |                             |   |
| C-162-S          |             |                 |              |                     | 2.0                 | 6.9                  |  |                             |   |
| C-1625-S         |             |                 |              |                     | 3.6                 | 12.5                 |  |                             |   |
| C-163            |             |                 |              |                     | 4.3                 | 15.2                 |  |                             |   |
| C-163-S          | 33          | 213             | 143          | 106                 | 5.0                 | 17.4                 | 1-1/2 thru 3                                 | 2 thru 10                   | 1-1/2 thru 5                                      |
| C-164            |             |                 |              |                     | 9.7                 | 34.0                 |  |                             |   |
| C-164-S          |             |                 |              |                     | 10.5                | 36.9                 |  |                             |   |
| C-165            |             |                 |              |                     | 13.2                | 46.3                 |  |                             |   |
| C-165-S          |             |                 |              |                     | 15.2                | 53.4                 |  |                             |   |
| C-303            |             |                 |              |                     | 4.4                 | 15.3                 |  |                             |   |
| C-303-S          |             |                 |              |                     |                     |                      |  |                             |   |
| C-304            |             | 0               |              | 0.1                 | 9.7                 | 34.0                 | 0.4  | E .1                        | 4.1   |
| C-304-S          | 53          | 342             | 284          | 211                 | 10.5                | 36.9                 | 3 thru 5                                     | 5 thru 20                   | 4 thru 10   |
| C-305            |             |                 |              |                     | 14.2                | 49.8                 |  |                             |   |
| C-305-S          |             |                 |              |                     | 16.2                | 56.9                 |  |                             |   |
| C-307-S          |             |                 |              |                     | 20.7                | 72.7                 |  |                             |   |
| C-414<br>C-414-S |             |                 |              |                     | 11.0<br>11.9        | 38.6<br>41.8         |  |                             |   |
| C-414-5          |             |                 |              |                     | 15.2                | 53.4                 |  | 7 1/2                       |   |
| C-415<br>C-415-S | 67          | 432             | 395          | 293                 | 16.8                | 59.0                 | 5 thru 12                                    | 7-1/2<br>thru 23            | 7-1/2 thru 15                                     |
| C-415-S          |             |                 |              |                     | 21.2                | 74.4                 |  | unu 20                      |   |
| C-419-S          |             |                 |              |                     | 23.4                | 82.1                 |  |                             |   |
| C-607-S          |             |                 |              |                     | 27.9                | 97.9                 |  |                             |   |
| C-609-S          | 106         | 684             | 640          | 476                 | 31.9                | 112.0                | 15   | 25 thru 30                  | 20  |





For suction line filter-driers see page 36

Sealed Type - Refrigerant 410A





| , , , , , , , , , , , , , , , , , , , |             |                 | PATINGS      | лт лиргет           | AND ARD-C           | ONDITIONS            | SELECTION                                    | ECOMMEND                    | ATIONS (Tons)                                     |  |  |  |  |
|---------------------------------------|-------------|-----------------|--------------|---------------------|---------------------|----------------------|--|-----------------------------|---|--|--|--|--|
|                                       |             | FACE            |              |                     |                     |                      | SELECTION R                                  | EGOIMIMEND                  | AHUNS (IUIIS)                                     |  |  |  |  |
| ТҮРЕ                                  |             | RING<br>EA      |              | APACITY<br>T 50 PPM |                     | GERANT<br>CAPACITY   | REFRIGERATION                                | AIR C                       | CONDITIONING                                      |  |  |  |  |
|                                       | Sq.<br>Inch | cm <sup>2</sup> | 75°F<br>25°C | 125°F<br>50°C       | Tons at<br>1 psi ∆P | kW at<br>0.07 bar ΔP | Commercial &<br>Low Temperature<br>Equipment | O.E.M.<br>Self<br>Contained | Field Replacement<br>or Field Built-Up<br>Systems |  |  |  |  |
| C-032                                 |             |                 |              |                     |                     |                      |  |                             |   |  |  |  |  |
| C-032-CAP                             |             |                 |              |                     |                     |                      |  |                             |   |  |  |  |  |
| C-032-S                               |             |                 |              |                     | 1.4                 | 4.9                  |  |                             |   |  |  |  |  |
| C-032-F                               | 9           | 58              | 27           | 20                  |                     |                      | 1/4  | 1                           | 1/2   |  |  |  |  |
| C-032-FM                              |             |                 |              |                     |                     |                      |  |                             |   |  |  |  |  |
| C-033                                 |             |                 |              |                     | 3.4                 | 11.9                 |  |                             |   |  |  |  |  |
| C-033-S                               |             |                 |              |                     | 3.7                 | 13.0                 |  |                             |   |  |  |  |  |
| C-052                                 |             |                 |              |                     |                     |                      |  |                             |   |  |  |  |  |
| C-052-S                               |             |                 |              |                     | 2.0                 | 7.0                  |  |                             |   |  |  |  |  |
| C-052-F                               | 45          | 0.7             | 00           | 40                  |                     |                      | 1/0  | 1.1. 0                      | 0/4 / 0   |  |  |  |  |
| C-052-FM                              | 15          | 97              | 63           | 48                  | 2.0                 | 11.0                 | 1/3  | 1 thru 3                    | 3/4 thru 2  |  |  |  |  |
| C-0525-S<br>C-053                     |             |                 |              |                     | 3.3<br>4.0          | 11.6<br>14.0         |  |                             |   |  |  |  |  |
| C-053-S                               |             |                 |              |                     | 4.0                 | 15.8                 |  |                             |   |  |  |  |  |
| C-082                                 |             |                 |              |                     | 4.0                 |                      |  |                             |   |  |  |  |  |
| C-082-S                               |             |                 |              |                     | 2.0                 | 7.0                  |  |                             |   |  |  |  |  |
| C-0825-S                              |             |                 |              |                     | 3.5                 | 12.3                 |  |                             |   |  |  |  |  |
| C-083                                 | 21          | 135             | 104          | 78                  | 4.4                 | 15.4                 | 1/2 thru 1-1/2                               | 1 thru 5                    | 1 thru 2  |  |  |  |  |
| C-083-S                               |             | 100             |              | ,,,                 | 5.0                 | 17.6                 | 1/2 411 4 1 1/2                              | 1 4114 0                    | 1 111 12  |  |  |  |  |
| C-084                                 |             |                 |              |                     | 7.9                 | 27.7                 |  |                             |   |  |  |  |  |
| C-084-S                               |             |                 |              |                     | 8.5                 | 29.8                 |  |                             |   |  |  |  |  |
| C-162                                 |             |                 |              |                     | 0.0                 | 7.0                  |  |                             |   |  |  |  |  |
| C-162-S                               |             |                 |              |                     | 2.0                 | 7.0                  |  |                             |   |  |  |  |  |
| C-1625-S                              |             |                 |              |                     | 3.5                 | 12.3                 |  |                             |   |  |  |  |  |
| C-163                                 |             |                 |              |                     | 4.4                 | 15.4                 |  |                             |   |  |  |  |  |
| C-163-S                               | 33          | 213             | 158          | 119                 | 5.0                 | 17.6                 | 1-1/2 thru 3                                 | 2 thru 10                   | 1-1/2 thru 5                                      |  |  |  |  |
| C-164                                 |             |                 |              |                     | 9.8                 | 34.4                 |  |                             |   |  |  |  |  |
| C-164-S                               |             |                 |              |                     | 10.7                | 37.6                 |  |                             |   |  |  |  |  |
| C-165                                 |             |                 |              |                     | 11.7                | 41.1                 |  |                             |   |  |  |  |  |
| C-165-S                               |             |                 |              |                     | 13.4                | 47.0                 |  |                             |   |  |  |  |  |
| C-303                                 |             |                 |              |                     | 4.4                 | 15.4                 |  |                             |   |  |  |  |  |
| C-303-S                               |             |                 |              |                     | 5.0                 | 17.6                 |  |                             |   |  |  |  |  |
| C-304                                 |             |                 | 000          |                     | 9.8                 | 34.4                 | 0.1  | F.1. 00                     | 4.1 40  |  |  |  |  |
| C-304-S                               | 53          | 342             | 302          | 227                 | 10.7                | 37.6                 | 3 thru 5                                     | 5 thru 20                   | 4 thru 10   |  |  |  |  |
| C-305                                 |             |                 |              |                     | 14.5                | 50.9                 |  |                             |   |  |  |  |  |
| C-305-S<br>C-307-S                    |             |                 |              |                     | 16.4                | 57.6                 |  |                             |   |  |  |  |  |
| C-307-S                               |             |                 |              |                     | 21.0                | 73.7<br>39.0         |  |                             |   |  |  |  |  |
| C-414-S                               |             |                 |              |                     | 11.1<br>12.1        | 42.5                 |  |                             |   |  |  |  |  |
| C-414-3                               |             |                 |              |                     | 15.4                | 54.1                 |  | 7-1/2                       |   |  |  |  |  |
| C-415-S                               | 67          | 432             | 407          | 305                 | 17.1                | 60.0                 | 5 thru 12                                    | thru 23                     | 7-1/2 thru 15                                     |  |  |  |  |
| C-417-S                               |             |                 |              |                     | 21.5                | 75.5                 |  | dir a 20                    |   |  |  |  |  |
| C-419-S                               |             |                 |              |                     | 23.7                | 83.2                 |  |                             |   |  |  |  |  |
| C-607-S                               | 46-         |                 |              |                     | 28.4                | 99.7                 |  |                             | -   |  |  |  |  |
| C-609-S                               | 106         | 684             | 604          | 454                 | 32.4                | 113.7                | 15   | 25 thru 30                  | 20  |  |  |  |  |

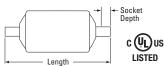
For suction line filter-driers see page 36

LISTED



Type HPC-082 through HPC-307-S-HH Maximum Rated Pressure of 650 psi / 44.8 bar





## **DESIGN FEATURES:**

- Enhanced flow capacities deliver system protection solutions for today's system sizes.
- Filter-drier operates in either flow direction with low pressure drop.
- Sporlan dependable molded core for maximum filtration ability. When flow reverses, dirt already collected remains in the filter-drier.
- Rugged metal check valve designed for maximum flow capacity.
- Catch-All shells are epoxy powder coated to prevent corrosion even in the most adverse conditions.
- Carefully engineered desiccant formulations for new system and system clean-up for all commercially available HCFC and HFC refrigerant/lubricant combinations.
- HPC-160 and HPC-300 Series incorporate the largest core size available in the industry per filter-drier type. A larger molded core provides superior performance, and is especially advantageous for R-410A/POE lubricant systems.
- Shells listed by Underwriters Laboratories for 650 psi for R-410A systems.

## Specifications

| Specifications | S                  |                    |                     |           |                 |                        |                     | Inches • Ib        |
|----------------|--------------------|--------------------|---------------------|-----------|-----------------|------------------------|---------------------|--------------------|
|                | SERIES<br>INE TYPE | CONNECTION<br>SIZE | VOLUME OF DESSICANT |           | . LENGTH<br>hes | SOLDER<br>SOCKET DEPTH | DIAMETER<br>of BODY | SHIPPING<br>WEIGHT |
| SAE Flare      | ODF Solder         | Inches             | Cu. In.             | SAE Flare | ODF Solder      | Inches                 | Inches              | lb                 |
| HPC-082        | HPC-082-S          | 1/4                |                     | 5.78      | 5.32            | .38                    |                     |                    |
| HPC-083        | HPC-083-S          | 3/8                | 8                   | 6.22      | 5.46            | .44                    | 3.0                 | 1-1/4              |
| HPC-084        | HPC-084-S          | 1/2                |                     | 6.48      | 5.58            | .50                    |                     |                    |
| HPC-103        | HPC-103-S          | 3/8                |                     | 6.72      | 5.96            | .44                    |                     |                    |
| HPC-104        | HPC-104-S          | 1/2                | 10                  | 6.98      | 6.08            | .50                    | 3.0                 | 1-3/4              |
| HPC-105        | HPC-105-S          | 5/8                |                     | 7.28      | 6.32            | .62                    |                     |                    |
| HPC-163        | HPC-163-S          | 3/8                |                     | 7.78      | 6.92            | .44                    |                     |                    |
| HPC-163-HH     | HPC-163-S-HH       | 3/8                |                     | 7.78      | 6.92            | .44                    |                     |                    |
| HPC-164        | HPC-164-S          | 1/2                | 14                  | 7.95      | 7.07            | .50                    | 3.0                 | 2 1/4              |
| HPC-164-HH     | HPC-164-S-HH       | 1/2                | 14                  | 7.95      | 7.07            | .50                    | 3.0                 | 2-1/4              |
| HPC-165        | HPC-165-S          | 5/8                |                     | 8.28      | 7.35            | .62                    |                     |                    |
| HPC-165-HH     | HPC-165-S-HH       | 5/8                |                     | 8.28      | 7.35            | .62                    |                     |                    |
| HPC-304        | HPC-304-S          | 1/2                |                     | 11.08     | 10.18           | .50                    |                     |                    |
| HPC-304-HH     | HPC-304-S-HH       | 1/2                |                     | 11.08     | 10.18           | .50                    |                     |                    |
| HPC-305        | HPC-305-S          | 5/8                |                     | 11.38     | 10.42           | .62                    |                     |                    |
| HPC-305-HH     | HPC-305-S-HH       | 5/8                | 30                  | 11.38     | 10.42           | .62                    | 3.0                 | 4-1/4              |
| _              | HPC-306-S          | 3/4                |                     | _         | 10.86           | .62                    |                     |                    |
| _              | HPC-307-S          | 7/8                |                     | _         | 11.02           | .75                    |                     |                    |
| _              | HPC-307-S-HH       | 7/8                |                     | _         | 11.02           | .75                    |                     |                    |

Consult Sporlan Division for applications not in liquid line.

Specifications

mm • kg

|   | SERIES<br>INE TYPE   | CONNECTION<br>SIZE                                   | VOLUME OF<br>DESSICANT |  | . LENGTH<br>m  | SOLDER<br>SOCKET DEPTH           | DIAMETER<br>of BODY | SHIPPING<br>WEIGHT |
|---|--|--|------------------------|--|--|----------------------------------|---------------------|--------------------|
| SAE Flare   | ODF Solder   | Inches   | cm <sup>3</sup>        | SAE Flare                              | ODF Solder   | mm                               | mm                  | kg                 |
| HPC-082<br>HPC-083<br>HPC-084   | HPC-082-S<br>HPC-083-S<br>HPC-084-S  | 1/4<br>3/8<br>1/2                                    | 131                    | 147<br>158<br>165                      | 135<br>139<br>142                                    | 10<br>11<br>13                   | 76                  | 0.6                |
| HPC-103<br>HPC-104<br>HPC-105   | HPC-103-S<br>HPC-104-S<br>HPC-105-S  | 3/8<br>1/2<br>5/8                                    | 164                    | 171<br>177<br>185                      | 151<br>154<br>161                                    | 11<br>13<br>16                   | 76                  | 0.8                |
| HPC-163<br>HPC-163-HH<br>HPC-164<br>HPC-164-HH<br>HPC-165<br>HPC-165-HH | HPC-163-S<br>HPC-163-S-HH<br>HPC-164-S<br>HPC-164-S-HH<br>HPC-165-S<br>HPC-165-S-HH              | 3/8<br>3/8<br>1/2<br>1/2<br>5/8<br>5/8               | 229                    | 198<br>198<br>202<br>202<br>210<br>210 | 176<br>176<br>180<br>180<br>187<br>187               | 11<br>11<br>13<br>13<br>16       | 76                  | 1.0                |
| HPC-304<br>HPC-304-HH<br>HPC-305-HH                                     | HPC-304-S<br>HPC-304-S-HH<br>HPC-305-S<br>HPC-305-S-HH<br>HPC-306-S<br>HPC-307-S<br>HPC-307-S-HH | 1/2<br>1/2<br>1/2<br>5/8<br>5/8<br>3/4<br>7/8<br>7/8 | 492                    | 281<br>281<br>289<br>289<br>           | 259<br>259<br>265<br>265<br>265<br>276<br>280<br>280 | 13<br>13<br>16<br>16<br>16<br>19 | 76                  | 1.9                |

# Liquid Line Reversible Heat Pump Filter-Driers Ratings and Selection Recommendations

For New Installations - Refrigerant 22





|           | CHD         | FACE    | RATING       | IS AT AHRI ST         | ANDARD CON          | DITIONS              | SELECTION                 |  |  |
|-----------|-------------|---------|--------------|-----------------------|---------------------|----------------------|---------------------------|--|--|
| ТҮРЕ      |             | NG AREA |              | CAPACITY<br>AT 60 PPM |                     | ERANT<br>APACITY     | RECOMMENDATIONS<br>(Tons) |  |  |
|           | Sq.<br>Inch | cm²     | 75°F<br>25°C | 125°F<br>50°C         | Tons at<br>1 psi ∆P | kW at<br>0.07 bar ΔP | AIR CONDITIONING          |  |  |
| HPC-082   |             |         |              |                       | 2.2                 | 7.7                  |                           |  |  |
| HPC-082-S | ]           |         |              |                       | 2.2                 | 1.1                  |                           |  |  |
| HPC-083   | 15          | 97      | 194          | 158                   | 3.7                 | 13.0                 | 1.45 2                    |  |  |
| HPC-083-S | 1 15        | 97      | 194          | 158                   | 3.7                 | 13.0                 | 1 thru 3                  |  |  |
| HPC-084   | 1           |         |              |                       | 4.1                 | 14.4                 |                           |  |  |
| HPC-084-S | 1           |         |              |                       | 4.1                 | 14.4                 |                           |  |  |
| HPC-103   |             |         |              |                       | 5.0                 | 17.6                 |                           |  |  |
| HPC-103-S | ]           |         |              | 176                   | 5.5                 | 19.3                 |                           |  |  |
| HPC-104   | 10          | 110     | 215          |                       | 8.3                 | 29.1                 | 1.45                      |  |  |
| HPC-104-S | 18          | 116     | 215          | 176                   | 8.9                 |                      | 1 thru 5                  |  |  |
| HPC-105   | ]           |         |              |                       | 10.2                | 35.8                 |                           |  |  |
| HPC-105-S | 1           |         |              |                       | 10.8                | 37.9                 |                           |  |  |
| HPC-163   |             |         |              |                       | 5.0                 | 17.6                 |                           |  |  |
| HPC-163-S | 1           |         |              |                       | 5.5                 | 19.3                 |                           |  |  |
| HPC-164   | 26          | 168     | 364          | 297                   | 8.3                 | 29.1                 | 1 thru 8                  |  |  |
| HPC-164-S | 20          | 108     | 304          | 297                   | 8.9                 | 31.2                 | I thru 8                  |  |  |
| HPC-165   | ]           |         |              |                       | 10.2                | 35.8                 |                           |  |  |
| HPC-165-S | ]           |         |              |                       | 10.8                | 37.9                 |                           |  |  |
| HPC-304   |             |         |              |                       | 8.7                 | 30.5                 |                           |  |  |
| HPC-304-S | 1           |         |              |                       | 9.3                 | 32.6                 |                           |  |  |
| HPC-305   | ]           | 242     | 000          | F.0.7                 | 9.9                 | 34.7                 | 0.46 20                   |  |  |
| HPC-305-S | 53          | 342     | 696          | 567                   | 10.5                | 36.9                 | 8 thru 20                 |  |  |
| HPC-306-S | 1           |         |              |                       | 11.0                | 38.6                 |                           |  |  |
| HPC-307-S | 1           |         |              |                       | 11.4                | 40.0                 |                           |  |  |

For Clean-Up After Burnout - Refrigerant 22

|              | SURFACE     |                 | RATING       | S AT AHRI ST        | ANDARD CON          | DITIONS              | SELECTION                 |
|--------------|-------------|-----------------|--------------|---------------------|---------------------|----------------------|---------------------------|
| ТҮРЕ         |             | NG AREA         |              | APACITY<br>T 60 PPM |                     | ERANT<br>APACITY     | RECOMMENDATIONS<br>(Tons) |
|              | Sq.<br>Inch | cm <sup>2</sup> | 75°F<br>25°C | 125°F<br>50°C       | Tons at<br>1 psi ∆P | kW at<br>0.07 bar ΔP | AIR CONDITIONING          |
| HPC-163-HH   |             |                 |              |                     | 4.8                 | 16.8                 |                           |
| HPC-163-S-HH |             |                 |              |                     | 5.2                 | 18.3                 |                           |
| HPC-164-HH   | 26          | 168             | 93           | 81                  | 7.9                 | 27.7                 | 1 thru 8                  |
| HPC-164-S-HH | 20          | 100             |              | 01                  | 8.5                 | 29.8                 | i tiiru o                 |
| HPC-165-HH   |             |                 |              |                     | 9.7                 | 34.0                 |                           |
| HPC-165-S-HH |             |                 |              |                     | 10.3                | 36.2                 |                           |
| HPC-304-HH   |             |                 |              |                     | 8.3                 | 29.1                 |                           |
| HPC-304-S-HH |             |                 |              |                     | 8.8                 | 30.9                 |                           |
| HPC-305-HH   | 53          | 342             | 167          | 119                 | 9.4                 | 33.0                 | 8 thru 20                 |
| HPC-305-S-HH |             | 0.12            |              |                     | 10.8                | 37.9                 |                           |
| HPC-307-S-HH |             |                 |              |                     | 10.8                | 37.9                 |                           |

# Liquid Line Reversible Heat Pump Filter-Driers Ratings and Selection Recommendations

For New Installations - Refrigerant 407C

|           | 2115        |                 | RATING       | S AT AHRI ST        | ANDARD CON          | DITIONS              | SELECTION                 |
|-----------|-------------|-----------------|--------------|---------------------|---------------------|----------------------|---------------------------|
| ТҮРЕ      |             | FACE<br>NG AREA |              | APACITY<br>T 50 PPM |                     | ERANT<br>APACITY     | RECOMMENDATIONS<br>(Tons) |
|           | Sq.<br>Inch | cm <sup>2</sup> | 75°F<br>25°C | 125°F<br>50°C       | Tons at<br>1 psi ∆P | kW at<br>0.07 bar ΔP | AIR CONDITIONING          |
| HPC-082   |             |                 |              |                     | 2.0                 | 7.0                  |                           |
| HPC-082-S |             |                 |              |                     | 2.0                 | 7.0                  |                           |
| HPC-083   | 15          | 97              | 163          | 53                  | 3.4                 | 11.9                 | 1 thru 3                  |
| HPC-083-S | 15          | 37              | 103          | 33                  | 3.4                 | 11.5                 | 1 1111 13                 |
| HPC-084   |             |                 |              |                     | 3.8                 | 13.3                 |                           |
| HPC-084-S |             |                 |              |                     | 3.0                 | 13.3                 |                           |
| HPC-103   |             |                 |              |                     | 4.6                 | 16.1                 |                           |
| HPC-103-S |             |                 |              |                     | 5.1                 | 17.9                 |                           |
| HPC-104   | 18          | 116             | 181          | 80                  | 7.6                 | 26.7                 | 1 thru 5                  |
| HPC-104-S | ] 10        | 110             | 101          |                     | 8.2                 | 28.8                 | 1 1111 4 3                |
| HPC-105   |             |                 |              |                     | 9.4                 | 33.0                 |                           |
| HPC-105-S |             |                 |              |                     | 9.9                 | 34.7                 |                           |
| HPC-163   |             |                 |              |                     | 4.6                 | 16.1                 |                           |
| HPC-163-S |             |                 |              |                     | 5.1                 | 17.9                 |                           |
| HPC-164   | 26          | 168             | 307          | 100                 | 7.6                 | 26.7                 | 1 thru 8                  |
| HPC-164-S |             | 100             | 307          | 100                 | 8.2                 | 28.8                 | 1 1111 4 0                |
| HPC-165   |             |                 |              |                     | 9.4                 | 33.0                 |                           |
| HPC-165-S |             |                 |              |                     | 9.9                 | 34.7                 |                           |
| HPC-304   |             |                 |              |                     | 8.0                 | 28.1                 |                           |
| HPC-304-S |             |                 |              |                     | 8.6                 | 30.2                 |                           |
| HPC-305   | 53          | 3/12            | 586          | 189                 | 9.1                 | 31.9                 | 8 thru 20                 |
| HPC-305-S | ] 33        | 342             | 300          | 109                 | 9.7                 | 34.0                 | 0 1111 U 20               |
| HPC-306-S |             |                 |              |                     | 10.1                | 35.5                 |                           |
| HPC-307-S |             |                 |              |                     | 10.5                | 36.9                 |                           |





For Clean-Up After Burnout - Refrigerant 407C

|              | CHD         | FACE | RATING       | S AT AHRI ST        | DITIONS             | SELECTION            |                           |
|--------------|-------------|------|--------------|---------------------|---------------------|----------------------|---------------------------|
| ТҮРЕ         | FILTERIN    |      |              | APACITY<br>T 50 PPM |                     | ERANT<br>APACITY     | RECOMMENDATIONS<br>(Tons) |
|              | Sq.<br>Inch | cm²  | 75°F<br>25°C | 125°F<br>50°C       | Tons at<br>1 psi ∆P | kW at<br>0.07 bar ΔP | AIR CONDITIONING          |
| HPC-163-HH   |             |      |              |                     | 4.4                 | 15.4                 |                           |
| HPC-163-S-HH |             |      |              |                     | 4.8                 | 16.8                 |                           |
| HPC-164-HH   | 26          | 168  | 90           | 88                  | 7.3                 | 25.6                 | 1 thru 8                  |
| HPC-164-S-HH | 20          | 100  | 90           |                     | 7.8                 | 27.4                 | i tili u o                |
| HPC-165-HH   |             |      |              |                     | 8.9                 | 31.2                 |                           |
| HPC-165-S-HH |             |      |              |                     | 9.5                 | 33.3                 |                           |
| HPC-304-HH   |             |      |              |                     | 7.6                 | 26.7                 |                           |
| HPC-304-S-HH |             |      |              |                     | 8.1                 | 28.4                 |                           |
| HPC-305-HH   | 53          | 342  | 161          | 88                  | 8.6                 | 30.2                 | 8 thru 20                 |
| HPC-305-S-HH |             |      |              |                     | 9.2                 | 32.3                 |                           |
| HPC-307-S-HH |             |      |              |                     | 9.9 34.7            |                      |                           |

# Liquid Line Reversible Heat Pump Filter-Driers **Ratings and Selection Recommendations**

For New Installations - Refrigerant 410A





|           | 0115        |                 | RATING       | S AT AHRI ST        | ANDARD CON          | DITIONS              | SELECTION                 |
|-----------|-------------|-----------------|--------------|---------------------|---------------------|----------------------|---------------------------|
| ТҮРЕ      |             | FACE<br>NG AREA |              | APACITY<br>T 50 PPM |                     | ERANT<br>APACITY     | RECOMMENDATIONS<br>(Tons) |
|           | Sq.<br>Inch | cm <sup>2</sup> | 75°F<br>25°C | 125°F<br>50°C       | Tons at<br>1 psi ∆P | kW at<br>0.07 bar ΔP | AIR CONDITIONING          |
| HPC-082   |             |                 |              |                     | 2.1                 | 7.4                  |                           |
| HPC-082-S |             |                 |              |                     | 2.1                 | 7.4                  |                           |
| HPC-083   | 15          | 97              | 85           | 63                  | 3.6                 | 12.6                 | 1 thru 3                  |
| HPC-083-S | 15          | 37              | 00           | 03                  | 3.0                 | 12.0                 | 1 1111 4 3                |
| HPC-084   |             |                 |              |                     | 4.0                 | 14.0                 |                           |
| HPC-084-S |             |                 |              |                     | 4.0                 | 14.0                 |                           |
| HPC-103   |             |                 |              |                     | 4.9                 | 17.2                 |                           |
| HPC-103-S |             |                 |              |                     | 5.4                 | 19.0                 |                           |
| HPC-104   | 18          | 116             | 94           | 70                  | 8.1                 | 28.4                 | 1 thru 5                  |
| HPC-104-S | 10          | '''             |              | 10                  | 8.7                 | 30.5                 | 1 1111 4 3                |
| HPC-105   |             |                 |              |                     | 10.0                | 35.1                 |                           |
| HPC-105-S |             |                 |              |                     | 10.6                | 37.2                 |                           |
| HPC-163   |             |                 |              |                     | 4.9                 | 17.2                 |                           |
| HPC-163-S |             |                 |              |                     | 5.4                 | 19.0                 |                           |
| HPC-164   | 26          | 168             | 158          | 119                 | 8.1                 | 28.4                 | 1 thru 8                  |
| HPC-164-S | 20          | 100             | 130          | 113                 | 8.7                 | 30.5                 | 1 1111 4 0                |
| HPC-165   |             |                 |              |                     | 10.0                | 35.1                 |                           |
| HPC-165-S |             |                 |              |                     | 10.6                | 37.2                 |                           |
| HPC-304   |             |                 |              |                     | 8.5                 | 29.8                 |                           |
| HPC-304-S |             |                 |              |                     | 9.1                 | 31.9                 |                           |
| HPC-305   | 53          | 342             | 302          | 227                 | 9.7                 | 34.0                 | 8 thru 20                 |
| HPC-305-S |             | 342             | 302          | ""                  | 10.3                | 36.2                 | O till u ZU               |
| HPC-306-S |             |                 |              |                     | 10.8                | 37.9                 |                           |
| HPC-307-S |             |                 |              |                     | 11.2                | 39.3                 |                           |

For Clean-Up After Burnout - Refrigerant 410A

|              | SURFACE     |                 | RATING       | S AT AHRI ST        | ANDARD CON          | DITIONS              | SELECTION                 |
|--------------|-------------|-----------------|--------------|---------------------|---------------------|----------------------|---------------------------|
| ТҮРЕ         |             | NG AREA         |              | APACITY<br>T 50 PPM |                     | ERANT<br>APACITY     | RECOMMENDATIONS<br>(Tons) |
|              | Sq.<br>Inch | cm <sup>2</sup> | 75°F<br>25°C | 125°F<br>50°C       | Tons at<br>1 psi ∆P | kW at<br>0.07 bar ΔP | AIR CONDITIONING          |
| HPC-163-HH   |             |                 |              |                     | 4.7                 | 16.5                 |                           |
| HPC-163-S-HH |             |                 |              |                     | 5.1                 | 17.9                 |                           |
| HPC-164-HH   | 26          | 168             | 61           | 54                  | 7.7                 | 27.0                 | 1 thru 8                  |
| HPC-164-S-HH | 20          | 100             |              |                     | 8.3                 | 29.1                 | 1 1111 0                  |
| HPC-165-HH   |             |                 |              |                     | 9.5                 | 33.3                 |                           |
| HPC-165-S-HH |             |                 |              |                     | 10.1                | 35.5                 |                           |
| HPC-304-HH   |             |                 |              |                     | 8.1                 | 28.4                 |                           |
| HPC-304-S-HH |             |                 |              |                     | 8.6                 | 30.2                 |                           |
| HPC-305-HH   | 53          | 342             | 123          | 109                 | 9.2                 | 32.3                 | 8 thru 20                 |
| HPC-305-S-HH |             |                 | 0            | .00                 | 9.8                 | 34.4                 |                           |
| HPC-307-S-HH |             |                 |              |                     | 10.6                | 37.2                 |                           |



## Type CSG

Maximum Rated Pressure of 650 psi / 44.8 bar

## **DESIGN FEATURES:**

- Combines the Catch-All's proven system protection with the See-All's easy to read system monitoring capability, providing superior protection while reducing installation cost and time.
- Unit replaces 2 field-braze joints with factory-tested leak-free design.
- Reduces installation materials.
- Reduces installation time and cost.
- Minimizes the potential for leaks and decreases nuisance call-backs.

## **MODEL TYPES:**

CSG-083-S

CSG-084-S

CSG-163-S

CSG-164-S

CSG-165-S

CSG-304-S

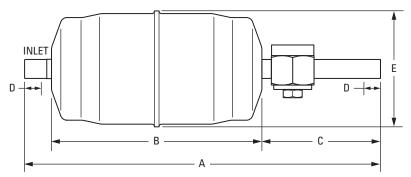
CSG-305-S

CSG-307-S

HPCSG-103-S

HPCSG-163-S-HH

## Specifications



| ТУРЕ           | CONNECTION<br>SIZE<br>Inches<br>ODF Solder | OVERALL<br>LENGTH<br>"A" |     | SHELL<br>LENGTH<br>"B" |      | SIG<br>GLA<br>LEN | SS<br>GTH | SOC<br>DEF<br>"E | TH   | DIAMETER<br>OF BODY<br>"E" |      |
|----------------|--|--------------------------|-----|------------------------|------|-------------------|-----------|------------------|------|----------------------------|------|
|                | 000  | Inches                   | mm  | Inches                 | mm   | Inches            | mm        | Inches           | mm   | Inches                     | mm   |
| CSG-083-S      | 3/8" ODF                                   | 7.88                     | 200 | 2.00                   | 98.6 | 3.07              | 78.0      | 0.44             | 11.2 | 2.60                       | 68.3 |
| CSG-084-S      | 1/2" ODF                                   | 8.28                     | 210 | 3.88                   | 90.0 | 3.63              | 92.2      | 0.50             | 12.7 | 2.69                       | 00.3 |
| CSG-163-S      | 3/8" ODF                                   | 8.30                     | 211 |                        |      | 3.05              | 77.5      | 0.44             | 11.2 |                            |      |
| CSG-164-S      | 1/2" ODF                                   | 8.94                     | 227 | 4.54                   | 115  | 3.63              | 92.2      | 0.50             | 12.7 | 3.03                       | 77.0 |
| CSG-165-S      | 5/8" ODF                                   | 9.06                     | 230 |                        |      | 3.63              | 92.2      | 0.62             | 15.8 |                            |      |
| CSG-304-S      | 1/2" ODF                                   | 11.8                     | 300 |                        |      | 3.63              | 92.2      | 0.50             | 12.7 |                            |      |
| CSG-305-S      | 5/8" ODF                                   | 12.0                     | 305 | 7.44                   | 189  | 3.03              | 92.2      | 0.62             | 15.8 | 3.03                       | 77.0 |
| CSG-307-S      | 7/8" ODF                                   | 13.5                     | 343 |                        |      | 4.79              | 121       | 0.75             | 19.1 |                            |      |
| HPCSG-103-S    | 3/8" ODF                                   | 8.38                     | 213 | 4.54 115               |      | 0.40              |           | 0.44             | 11.2 | 2.04                       | 77.2 |
| HPCSG-163-S-HH | 3/0 UDF                                    | 9.39                     | 239 | 5.55                   | 141  | 3.13              | 79.5      | 0.44             | 11.2 | 3.04                       | 11.2 |

# Replaceable Core Type



## **DESIGN FEATURES:**

## CONSTRUCTION

The Catch-All shell utilizes an exclusive filter-within-a-filter construction. The new internal assembly, when used with Sporlan molded cores, provides maximum water capacity, excellent acid removal characteristics, the ability to remove products of lubricant decomposition, and outstanding filtration. The optional replaceable secondary filter offers unsurpassed filtration efficiencies without compromising the Catch-All's ability to hold a large amount of foreign material. The assembly is designed so the cores remove larger sized particles while the secondary filter removes microscopic particles. This unique construction aggressively filters particles circulating in a refrigerant system. This design is expecially advantageous when commissioning a larger system.

## **FLEXIBILITY**

The shell design offers **flexibility**. The new internal assembly can be used with or without the secondary filter. The type of filtration needed depends upon the system requirements or application. Using the assembly **without** the secondary filter offers the same time tested, field-proven, filtration characteristics expected in a Catch-All Filter-Drier.

## **INTERNAL ASSEMBLY**

The internal construction is designed to improve **ease of assembly**. The molded cores simply slide over the center tube, followed by spacer plates (if applicable). The outlet plate is fastened to the assembly by a wing screw. With the addition of a spring, the resulting assembly is easy to install and remove.

The seal gasket prevents solid contaminants from bypassing the filter. The assembly is held tight against the gasket by a spring. **O-rings** are used with the secondary filter to provide a tight seal.

The internal parts are plated steel – no plastic parts.

### **BOLT AND NUT ATTACHMENT**

The **bolt and nut attachment** of the endplate allows for simple, trouble-free installation. The nuts lock against the side of the shell for ease in tightening. Other designs, using cap screws threaded into the flange ring, run the risk of twisting off the head of the screw making removal difficult.

## **FITTINGS**

Copper fittings are excellent for fast easy soldering. Fittings are pre-sized for proper fit, and suitable for use with soft solder, silver solder, Sil-Fos, or Phos-Copper. The fittings are brazed to the shell with a high temperature brazing alloy so they never loosen during the brazing operation on the job.

A **complete line of fitting sizes** are available with solder connections from 1/2" to 4-1/8" ODF and pipe connections from 1/2" to 2".

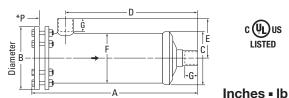
## **SHELLS**

Heavy steel shells provide **high bursting strength** and are listed by Underwriters Laboratories Inc. The shell exterior uses an **epoxy powder coating to prevent corrosion** even under the most adverse conditions.

The construction illustrated is used on the C-480 through C-19200 Series Catch-All Filter-Driers (ODF Solder models only). The C-R420, C-30000, and C-40000 Series models differ in construction, but maintain the field-proven features that have been used successfully for many years.



Type C-R424-G through C-R427-G Type C-485-G through C-40033-G Type C-484-P through C-40016-P





Liquid Line

| LIQUIU LII  | i i <del>c</del>                          |                       |                       |   |  |                | ·                    |   |      |      | А   |                                      |      |                                      | 1111  | - COII                     |
|---|---|-----------------------|-----------------------|---|--|----------------|----------------------|---|------|------|---|--------------------------------------|------|--------------------------------------|-------|----------------------------|
| TYPE  | CONNECTION SIZE                           | OPTIONAL<br>SECONDARY | NO. OF<br>CORES       | CORE                                      | CORE VOLUME FILTER SERVICE PART OF ELEMENT |                | MOUNTING<br>BRACKETS | SHELL DIMENSIONS Inches                   |      |      |   |                                      |      |                                      |       | SHIPPING<br>WEIGHT         |
| ITFE  | Inches<br>ODF Solder                      | FILTER **             | OR FILTER<br>ELEMENTS | NUMBER                                    | DESSICANT<br>Cu. In.                       | PART<br>NUMBER | MOUN                 | A   | В    | С    | D   | E                                    | F    | G                                    | *Р    | lb                         |
| C-R424-G<br>C-R425-G<br>C-R427-G                              | 1/2<br>5/8<br>7/8                         | _                     | 1                     | RCW-42                                    | 42   | _              | A-175-1              | 9.00<br>9.12<br>9.41                      | 4.75 | _    | 6.79<br>6.91<br>7.21                      | 2.61<br>2.73<br>3.02                 | 3.50 | .50<br>.62<br>.75                    | 6.50  | 6-1/2                      |
| C-R420 Sei  | ries have a maxin                         | num rated press       | sure of 650 ps        | si.                                       |  |                |                      |   |      |      |   |                                      |      |                                      |       |                            |
| C-485-G<br>C-487-G<br>C-489-G<br>C-4811-G<br>C-4813-G         | 5/8<br>7/8<br>1-1/8<br>1-3/8<br>1-5/8     | FS-480                | 1                     |   | 48   | RPE-48-BD      | A-685                | 9.14<br>9.29<br>9.49<br>9.59<br>9.59      | 6.00 | 4.98 | 5.92<br>6.07<br>6.27<br>6.36<br>6.37      | 3.50<br>3.97<br>4.19<br>4.31<br>4.32 | 4.75 | .50<br>.75<br>.91<br>.97<br>1.09     | 7.50  | 12                         |
| C-967-G<br>C-969-G<br>C-9611-G<br>C-9613-G                    | 7/8<br>1-1/8<br>1-3/8<br>1-5/8            | FS-960                | 2                     | RCW-48,<br>RCA-48,<br>or                  | 96   | RPE-48-BD      | A-685                | 14.83<br>15.03<br>15.13<br>15.13          | 6.00 | 4.98 | 11.61<br>11.80<br>11.91<br>11.90          | 3.97<br>4.19<br>4.31<br>4.32         | 4.75 | .75<br>.91<br>.97<br>1.09            | 13.00 | 16                         |
| C-1449-G<br>C-14411-G<br>C-14413-G                            | 1-1/8<br>1-3/8<br>1-5/8                   | FS-1440               | 3                     | RC-4864-HH                                | 144  | RPE-48-BD      | A-685                | 20.57<br>20.67<br>20.67                   | 6.00 | 4.98 | 17.45<br>17.44<br>17.57                   | 4.19<br>4.31<br>4.32                 | 4.75 | .91<br>.97<br>1.09                   | 18.62 | 20                         |
| C-19211-G<br>C-19213-G<br>C-19217-G                           | 1-3/8<br>1-5/8<br>2-1/8                   | FS-19200              | 4                     |   | 192  | RPE-48-BD      | A-685                | 26.21<br>26.21<br>26.21                   | 6.00 | 4.98 | 22.99<br>22.99<br>22.41                   | 4.31<br>4.32<br>4.41                 | 4.75 | .97<br>1.09<br>1.36                  | 24.25 | 23                         |
| C-480 throu   | ugh C-19200 Ser                           | ies (including NF     | PT pipe conn          | ections) have                             | a maximum ra                               | ited pressure  | of 650 p             | si.                                       |      |      |   |                                      |      |                                      |       |                            |
| C-30013-G<br>C-30017-G  | 1-5/8<br>2-1/8                            | _                     | 3                     | DCW 100                                   | 300  | RPE-100        | A-175-2              | 27.83<br>27.89                            | 7.50 | 6.25 | 23.88<br>24.00                            | 5.12<br>5.32                         | 6.00 | 1.12<br>1.38                         | 25.62 | 40                         |
| C-40017-G<br>C-40021-G<br>C-40025-G<br>C-40029-G<br>C-40033-G | 2-1/8<br>2-5/8<br>3-1/8<br>3-5/8<br>4-1/8 | _                     | 4                     | RCW-100,<br>RCA-100,<br>or<br>RC-10098-HH | 400  | RPE-100        | A-175-2              | 34.42<br>35.15<br>34.92<br>34.92<br>34.98 | 7.50 | 6.25 | 30.50<br>30.56<br>29.81<br>30.06<br>29.81 | 5.31<br>5.75<br>5.69<br>5.75<br>5.81 | 6.00 | 1.38<br>1.50<br>1.75<br>1.53<br>1.53 | 32.12 | 47<br>47<br>47<br>49<br>49 |

C-30000 & C-40000 Series (including the C-40016-P) have a maximum rated pressure of 500 psi.

|   | NPT PIPE CONNECTIONS     |   |                  |                                       |                        |           |         |                                 |      |      |                                 |                              |      |   |                                 |                      |
|---|--------------------------|---|------------------|---------------------------------------|------------------------|-----------|---------|---------------------------------|------|------|---------------------------------|------------------------------|------|---|---------------------------------|----------------------|
| C-484-P<br>C-966-P<br>C-1448-P<br>C-19212-P | 1/2<br>3/4<br>1<br>1-1/2 | _ | 1<br>2<br>3<br>4 | RCW-48,<br>RCA-48, or<br>RC-4864-HH   | 48<br>96<br>144<br>192 | RPE-48-BD | A-685   | 9.08<br>14.67<br>20.42<br>25.85 | 6.00 | 5.00 | 5.85<br>11.44<br>17.19<br>22.62 | 3.41<br>3.48<br>3.66<br>3.76 | 4.75 | _ | 7.50<br>13.00<br>18.62<br>24.25 | 12<br>16<br>20<br>23 |
| C-40016-P                                   | 2                        | _ | 4                | RCW-100<br>RCA-100, or<br>RC-10098-HH | 400                    | RPE-100   | A-175-2 | 34.44                           | 7.50 | 6.25 | 30.38                           | 4.38                         | 6.00 | _ | 32.12                           | 51                   |

<sub>c</sub>UL<sub>us</sub> Listed — Guide-SMGT-File No. SA-1756.

## **SIGNIFICANCE OF THE TYPE NUMBER SUFFIX** The letters in the Catch-All type number each have a significance.

-G indicates unit is supplied with 1/4" female pipe connection in the flange plate and pipe plug. If the unit is intended for liquid line service an angle charging valve for system charging purposes can be installed in place of the pipe plug. If the unit is

used in the suction line for clean-up after burnout, then insert a Schrader type access valve to serve as a pressure tap. Angle charging and Schrader type access valves are available from your Sporlan wholesaler. NOTE: Catch-All shells with plain flange plate are available as a non-catalog option with a minimum order requirement.

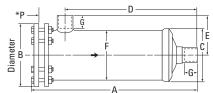
-P indicates female threaded pipe connections.

<sup>\* &</sup>quot;P" Dimension is the pull space required to change core.

<sup>\*\*</sup> Optional Secondary Filter must be purchased separately. O-rings (p/n 621-025) are supplied with each secondary filter, but can be purchased separately. The secondary filter cannot be used if the shell is installed in the suction line.



Type C-R424-G through C-R427-G Type C-485-G through C-40033-G Type C-484-P through C-40016-P





| Liquid Lir  | uid Line                                  |                       |                       |   |                 |                   |                      |                                 |     |     | A                               |                                 |     |                            |     |                                      |
|---|---|-----------------------|-----------------------|---|-----------------|-------------------|----------------------|---------------------------------|-----|-----|---------------------------------|---------------------------------|-----|----------------------------|-----|--------------------------------------|
| TYPE  | CONNECTION<br>SIZE                        | OPTIONAL<br>SECONDARY | NO. OF<br>CORES       | CORE<br>PART                              | VOLUME OF       | FILTER<br>ELEMENT | MOUNTING<br>BRACKETS |                                 |     | SHE | LL DIN                          | /IENSI                          | ONS |                            |     | SHIPPING<br>WEIGHT                   |
| 1112  | Inches<br>ODF Solder                      | FILTER **             | OR FILTER<br>ELEMENTS | NUMBER                                    | cm <sup>3</sup> | PART<br>NUMBER    | MOUI                 | A                               | В   | С   | D                               | E                               | F   | G                          | *Р  | kg                                   |
| C-R424-G<br>C-R425-G<br>C-R427-G                              | 1/2<br>5/8<br>7/8                         | _                     | 1                     | RCW-42                                    | 688             | _                 | A-175-1              | 229<br>232<br>239               | 121 | _   | 172<br>176<br>183               | 66<br>69<br>77                  | 71  | 13<br>16<br>19             | 13  | 3.0                                  |
| C-R420 Ser  | ries have a maxim                         | num rated press       | sure of 44.8 b        | ar.                                       |                 |                   |                      |                                 |     |     |                                 |                                 |     |                            |     |                                      |
| C-485-G<br>C-487-G<br>C-489-G<br>C-4811-G<br>C-4813-G         | 5/8<br>7/8<br>1-1/8<br>1-3/8<br>1-5/8     | FS-480                | 1                     |   | 787             | RPE-48-BD         | A-685                | 232<br>236<br>241<br>244<br>244 | 152 | 126 | 150<br>154<br>159<br>162<br>162 | 89<br>94<br>96<br>100<br>101    | 121 | 13<br>19<br>23<br>25<br>28 | 191 | 5.5                                  |
| C-967-G<br>C-969-G<br>C-9611-G<br>C-9613-G                    | 7/8<br>1-1/8<br>1-3/8<br>1-5/8            | FS-960                | 2                     | RCW-48,<br>RCA-48,<br>or                  | 1573            | RPE-48-BD         | A-685                | 377<br>382<br>384<br>384        | 152 | 126 | 295<br>300<br>303<br>302        | 94<br>96<br>100<br>101          | 121 | 19<br>23<br>25<br>28       | 330 | 7.3                                  |
| C-1449-G<br>C-14411-G<br>C-14413-G                            | 1-1/8<br>1-3/8<br>1-5/8                   | FS-1440               | 3                     | RC-4864-HH                                | 2360            | RPE-48-BD         | A-685                | 522<br>525<br>525               | 152 | 126 | 443<br>443<br>443               | 106<br>109<br>110               | 121 | 23<br>25<br>28             | 473 | 9.1                                  |
| C-19211-G<br>C-19213-G<br>C-19217-G                           | 1-3/8<br>1-5/8<br>2-1/8                   | FS-19200              | 4                     |   | 3146            | RPE-48-BD         | A-685                | 666<br>666<br>666               | 152 | 126 | 584<br>584<br>570               | 109<br>110<br>112               | 121 | 25<br>28<br>35             | 616 | 10.5                                 |
| C-480 throu   | ıgh C-19200 Seri                          | es (including NF      | PT pipe conne         | ections) have                             | a maximum ra    | ited pressure     | of 44.8 b            | ar.                             |     |     |                                 |                                 |     |                            |     |                                      |
| C-30013-G<br>C-30017-G  | 1-5/8<br>2-1/8                            | _                     | 3                     | RCW-100.                                  | 4916            | RPE-100           | A-175-2              | 707<br>708                      | 191 | 159 | 607<br>610                      | 130<br>135                      | 152 | 28<br>35                   | 651 | 18.2                                 |
| C-40017-G<br>C-40021-G<br>C-40025-G<br>C-40029-G<br>C-40033-G | 2-1/8<br>2-5/8<br>3-1/8<br>3-5/8<br>4-1/8 | _                     | 4                     | RCW-100,<br>RCA-100,<br>or<br>RC-10098-HH | 6555            | RPE-100           | A-175-2              | 874<br>893<br>887<br>887<br>888 | 191 | 159 | 775<br>776<br>757<br>764<br>757 | 135<br>146<br>145<br>146<br>148 | 152 | 35<br>38<br>44<br>39<br>39 | 816 | 21.4<br>21.4<br>21.4<br>22.3<br>22.3 |

C-30000 & C-40000 Series (including the C-40016-P) have a maximum rated pressure of 34.5 bar.

|   | NPT PIPE CONNECTIONS     |   |                  |                                       |                             |           |         |                          |     |     |                          |                      |     |   |                          |                           |
|---|--------------------------|---|------------------|---------------------------------------|-----------------------------|-----------|---------|--------------------------|-----|-----|--------------------------|----------------------|-----|---|--------------------------|---------------------------|
| C-484-P<br>C-966-P<br>C-1448-P<br>C-19212-P | 1/2<br>3/4<br>1<br>1-1/2 | _ | 1<br>2<br>3<br>4 | RCW-48,<br>RCA-48, or<br>RC-4864-HH   | 787<br>1573<br>2360<br>3146 | RPE-48-BD | A-685   | 231<br>373<br>519<br>657 | 152 | 127 | 149<br>291<br>437<br>575 | 87<br>88<br>93<br>96 | 121 | _ | 191<br>330<br>473<br>616 | 5.5<br>7.3<br>9.1<br>10.5 |
| C-40016-P                                   | 2                        | _ | 4                | RCW-100<br>RCA-100, or<br>RC-10098-HH | 6555                        | RPE-100   | A-175-2 | 875                      | 191 | 159 | 772                      | 111                  | 152 | _ | 816                      | 23.2                      |

 $_{\rm c}$ UL $_{\rm us}$  Listed — Guide-SMGT-File No. SA-1756.

<sup>\* &</sup>quot;P" Dimension is the pull space required to change core.

<sup>\*\*</sup> Optional Secondary Filter must be purchased separately. O-rings (p/n 621-025) are supplied with each secondary filter, but can be purchased separately. The secondary filter cannot be used if the shell is installed in the suction line.

## REPLACEABLE CORES AND FILTER ELEMENTS

**Order Separately** 



Cores for replaceable core type filterdriers are molded of exactly the same desiccants that are used in the popular sealed filter-driers.

Cores are individually packed in *metal cans*, fully activated, and hermetically sealed against moisture and dirt.

Filter elements are sealed in plastic wrap and individually packed in cartons. This method of packaging protects the element from picking up contaminants.

Detailed *instructions* are printed on both cans and cartons. Each can and carton contains a "*triple gasket*" consisting of a new endplate gasket, an endplate gasket for certain competitive filter-driers, and a core gasket where desired. See the specifications on pages 25 and 26 for the number of cores required for each type filter-drier.

## **RCW-42**

separate item—Fits ONLY shell types C-R424-G, C-R425-G, and C-R427-G. **Designed specially for use with POE lubricants.** This core should be used on systems that have a ruptured water cooled condenser, or that have been exposed to the atmosphere, or for some reason have a high amount of moisture in the system.

High Water Capacity Core — Order as

### RCA-48

Activated Core — Order as separate item—Fits types C-480 thru C-19200 Series shells and Replaceable Suction Filter (RSF) shells. This is the traditional core suitable for liquid and suction line applications in mineral oil systems.

## **RCW-48**

High Water Capacity Core — Order as separate item—Fits types C-480 thru C-19200 Series shells and Replaceable Suction Filter (RSF) shells. **Designed specially for use with POE lubricants.** This core should be used on systems that have a ruptured water cooled condenser, or that have been exposed to the atmosphere, or for some reason have a high amount of moisture in the system.

### RC-4864-HH

Activated Charcoal Core — Order as separate item—Fits types C-480 thru C-19200 Series shells and Replaceable Suction Filter (RSF) shells. This core should be used for wax removal on low temperature systems, and for clean-up of systems that have had a hermetic motor burnout.

## RPE-48-BD

Filter Element — Order as a separate item—Fits types C-480 thru C-19200 Series shells and Replaceable Suction Filter (RSF) shells. This element should be used in RSF shells installed in the suction line to obtain the lowest possible pressure drop after cores were used for system clean-up.

## **FS - SECONDARY FILTERS**

Core Filter Element — Order as a separate item—Fits types C-480 thru C-19200 Series shells. 25 micron filter is ideal during system commissioning or cleanup. Do not use on suction line.

### **RCA-100**

Activated Core — Order as separate item—Fits types C-30000 and C-40000 Series shells. This is the traditional core suitable for liquid and suction line applications in mineral oil systems.

### **RCW-100**

High Water Capacity Core — Order as separate item—Fits types C-30000 and C-40000 Series shells. **Designed specially for use with POE lubricants.** This core should be used on systems that have a ruptured water cooled condenser, or that have been exposed to the atmosphere, or for some reason have a high amount of moisture in the system.

### RC-10098-HH

Activated Charcoal Core — Order as separate item—Fits types C-30000 and C-40000 Series shells. This core should be used for wax removal on low temperature systems, and for clean-up of systems that have had a hermetic motor burnout.

## **RPE-100**

Filter Element — Order as a separate item—Fits types C-30000 and C-40000 Series shells. This filter element should be used in the suction line to obtain the lowest possible pressure drop after cores were used for system clean-up.

Sporlan cores and filter elements can replace drier shells made by most other filter-drier manufacturers.

Unit Net Weights and Carton Shipping Weights

| PART<br>NUMBER                    | NUMBER<br>PER CARTON |     | VEIGHT<br>ach |            | PING<br>GHT | CORE DIMENSIONS<br>O.D. x Length |           |  |  |
|-----------------------------------|----------------------|-----|---------------|------------|-------------|----------------------------------|-----------|--|--|
| NUMBER                            | FER GARTON           | lb  | kg            | lb         | kg          | Inches                           | mm        |  |  |
|                                   |                      | •   | REPLACEA      | BLE CORES  |             |                                  |           |  |  |
| RCW-42                            | 10                   | 1.5 | 0.7           | 19         | 8.6         | 3.18 x 6.00                      | 81 x 152  |  |  |
| RCA-48<br>RCW-48<br>RC-4864-HH    | 12                   | 1.9 | 0.9           | 28         | 12.7        | 3.74 x 5.50                      | 95 x 140  |  |  |
| RCA-100<br>RCW-100<br>RC-10068-HH | 6                    | 4.2 | 1.9           | 28         | 12.7        | 4.80 x 6.47                      | 122 x 164 |  |  |
|                                   |                      |     | FILTER E      | LEMENTS    |             |                                  |           |  |  |
| RPE-48-BD                         | 12                   | 0.8 | 0.4           | 13         | 5.9         | 3.70 x 5.50                      | 94 x 140  |  |  |
| RPE-100                           | 6                    | 1.1 | 0.5           | 9          | 4.1         | 4.80 x 6.47                      | 122 x 164 |  |  |
|                                   |                      |     | SECONDA       | RY FILTERS |             |                                  |           |  |  |
| FS-480                            | 36                   | 0.2 | 0.09          | 5.8        | 2.6         | 1.60 x 5.37                      | 41 x 136  |  |  |
| FS-960                            | 36                   | 0.2 | 0.09          | 8.6        | 3.9         | 1.60 x 10.90                     | 41 x 277  |  |  |
| FS-1440                           | 24                   | 0.3 | 0.14          | 8.2        | 3.7         | 1.60 x 16.44                     | 41 x 418  |  |  |
| FS-19200                          | 25                   | 0.4 | 0.18          | 11         | 5.0         | 1.60 x 21.97                     | 41 x 558  |  |  |

# Liquid Line Ratings and Selection Recommendations

Replaceable Core Type - Refrigerant 134a

|           | SUR         | FACE            | RATINGS      | AT AHRI ST           | ANDARD C            | ONDITIONS            | SELECTION RECOMMENDATIONS (Tons)             |                             |   |    |  |
|-----------|-------------|-----------------|--------------|----------------------|---------------------|----------------------|--|-----------------------------|---|----|--|
| TYPE      |             | RING<br>REA     |              | CAPACITY<br>T 50 PPM |                     | GERANT<br>CAPACITY   | REFRIGERATION                                | AIR C                       | ONDITIONING                                       |    |  |
|           | Sq.<br>Inch | cm <sup>2</sup> | 75°F<br>25°C | 125°F<br>50°C        | Tons at<br>1 psi ∆P | kW at<br>0.07 bar ΔP | Commercial &<br>Low Temperature<br>Equipment | O.E.M.<br>Self<br>Contained | Field Replacement<br>or Field Built-Up<br>Systems |    |  |
|           |             |                 |              | RCW-4                | 2 (High Wa          | ter Capacity         | Core)  |                             |   |    |  |
| C-R424-G  |             |                 |              |                      | 10.4                | 36.5                 | 3  | 5                           | 5   | 6  |  |
| C-R425-G  | 67          | 432             | 981          | 706                  | 12.5                | 43.9                 | 5  | 10                          | 7-1/2   | Ü  |  |
| C-R427-G  |             |                 |              |                      | 16.9                | 59.3                 | J  | 10                          | 7-1/2   |    |  |
|           |             |                 | RC           | W-48 or RC           | W-100 (Hig          | h Water Cap          | acity Cores)                                 |                             |   |    |  |
| C-485-G   |             |                 |              |                      | 13.4                | 47.0                 | 7-1/2  | 10                          | 7-1/2   |    |  |
| C-487-G   | 64          | 413             | 1201         | 868                  | 21.9                | 76.9                 | 12   | 15                          | 12  |    |  |
| C-489-G   |             |                 |              |                      | 39.5                | 138.6                | 12   | 25                          | 15  |    |  |
| C-967-G   | 128         | 826             | 2402         | 1736                 | 35.9                | 126.0                | 20   | 30                          | 20  |    |  |
| C-969-G   | 128         | 820             | 2402         | 1/30                 | 44.5                | 156.2                | 25   | 35                          | 25  |    |  |
| C-1449-G  | 192         | 1220            | 2602         | 2604                 | 54.1                | 189.9                | 30   | 40                          | 30  |    |  |
| C-14411-G | 192         | 1239            | 3603         | 2004                 | 61.3                | 215.2                | 40   | 50                          | 40  |    |  |
| C-19211-G |             |                 |              |                      | 77.3                | 271.3                | 50   | 60                          | 50  |    |  |
| C-19213-G | 256         | 1652            | 4804         | 3472                 | 90.6                | 318.0                | 60   | 80                          | 60  |    |  |
| C-19217-G |             |                 |              |                      | 95.1                | 333.8                | 65   | 80                          | 65  |    |  |
| C-30013-G | 294         | 1897            | 7375         | 5310                 | 102                 | 358.0                | 75   | 110                         | 75  |    |  |
| C-40017-G | 392         | 2529            | 9833         | 7080                 | 132                 | 463.3                | 110  | 130                         | 110   |    |  |
|           |             |                 |              | RCA-48               | or RCA-100          | (Standard C          | Gores)                                       |                             |   |    |  |
| C-485-G   |             |                 |              |                      | 13.4                | 47.0                 | 7-1/2  | 10                          | 7-1/2   |    |  |
| C-487-G   | 64          | 413             | 583          | 473                  | 21.9                | 76.9                 | 12   | 15                          | 12  |    |  |
| C-489-G   |             |                 |              |                      | 39.5                | 138.6                | 12   | 25                          | 15  |    |  |
| C-967-G   | 100         | 000             | 1100         | 040                  | 35.9                | 126.0                | 20   | 30                          | 20  |    |  |
| C-969-G   | 128         | 826             | 1166         | 946                  | 44.5                | 156.2                | 25   | 35                          | 25  |    |  |
| C-1449-G  | 100         | 1000            | 1740         | 1410                 | 54.1                | 189.9                | 30   | 40                          | 30  |    |  |
| C-14411-G | 192         | 1239            | 1749         | 1419                 | 61.3                | 215.2                | 40   | 50                          | 40  |    |  |
| C-19211-G |             |                 |              |                      | 77.3                | 271.3                | 50   | 60                          | 50  |    |  |
| C-19213-G | 256 1652    | 2332            | 1892         | 90.6                 | 318.0               | 60                   | 80   | 60                          |   |    |  |
| C-19217-G |             |                 |              |                      | 95.1                | 333.8                | 65   | 80                          | 65  | Fo |  |
| C-30013-G | 294         | 1897            | 3912         | 3009                 | 102                 | 358.0                | 75   | 110                         | 75  |    |  |
| C-40017-G | 392         | 2529            | 5216         | 4012                 | 132                 | 463.3                | 110  | 130                         | 110   |    |  |

NOTES: The variation in flow ratings of filter-driers having the same size core and shell is caused by the difference in connection sizes used. Installing the secondary filter in C-480 through C-19200 Series shells reduces the flow capacity by approximately 5 percent. R-12 water capacity values are approximately 15 percent greater than R-134a values.





For suction line filter-driers see page 36

For sealed model Catch-Alls see page 10

Replaceable Core Type - Refrigerant 22





|            |             | FACE            | RATINGS      | AT AHRI ST          | ANDARD C            | ONDITIONS            | SELECTION RECOMMENDATIONS (Tons)             |                             |   |  |
|------------|-------------|-----------------|--------------|---------------------|---------------------|----------------------|--|-----------------------------|---|--|
| TYPE       |             | RING<br>REA     |              | APACITY<br>T 60 PPM |                     | GERANT<br>CAPACITY   | REFRIGERATION                                | AIR C                       | ONDITIONING                                       |  |
|            | Sq.<br>Inch | cm <sup>2</sup> | 75°F<br>25°C | 125°F<br>50°C       | Tons at<br>1 psi ΔP | kW at<br>0.07 bar ΔP | Commercial &<br>Low Temperature<br>Equipment | O.E.M.<br>Self<br>Contained | Field Replacement<br>or Field Built-Up<br>Systems |  |
|            |             |                 |              | RCW-42              | 2 (High Wa          | ter Capacity         | Core)  |                             |   |  |
| C-R424-G   |             |                 |              |                     | 11.4                | 40.0                 | 5  | 7-1/2                       | 5   |  |
| C-R425-G   | 67          | 432             | 902          | 735                 | 13.7                | 48.1                 | 7-1/2  | 15                          | 10  |  |
| C-R427-G   |             |                 |              |                     | 18.5                | 64.9                 | 7 1/2  | 13                          | 10  |  |
|            |             |                 | RC           | W-48 or RC          | W-100 (Hig          | h Water Cap          | acity Cores)                                 |                             |   |  |
| C-485-G    |             |                 |              |                     | 14.6                | 51.2                 | 10   | 15                          | 10  |  |
| C-487-G    | 64          | 413             | 1109         | 904                 | 23.9                | 83.9                 | 15   | 20                          | 15  |  |
| C-489-G    |             |                 |              |                     | 43.2                | 151.6                | 15   | 30                          | 20  |  |
| C-967-G    | 128         | 826             | 2218         | 1808                | 39.2                | 137.6                | 25   | 35                          | 25  |  |
| C-969-G    | 120         | 020             | 2210         | 1000                | 48.7                | 170.9                | 35   | 40                          | 35  |  |
| C-1449-G   | 192         | 1239            | 3327         | 2712                | 59.2                | 207.8                | 40   | 50                          | 40  |  |
| C-14411-G  | 132         | 1233            | 3321         | 2/12                | 67.0                | 235.2                | 50   | 60                          | 50  |  |
| C-19211-G  |             |                 |              |                     | 84.5                | 296.6                | 70   | 80                          | 70  |  |
| C-19213-G  | 256         | 1652            | 4436         | 3616                | 99.0                | 347.5                | 80   | 100                         | 80  |  |
| C-19217-G  |             |                 |              |                     | 104                 | 365.0                | 85   | 100                         | 85  |  |
| C-30013-G  | 294         | 1897            | 6786         | 5532                | 112                 | 393.1                | 100  | 125                         | 100   |  |
| C-40017-G  | 392         | 2529            | 9048         | 7376                | 134                 | 470.3                | 130  | 150                         | 130   |  |
|            |             |                 |              | RCA-48              | or RCA-100          | ) (Standard C        | Gores)                                       |                             |   |  |
| C-485-G    |             |                 |              |                     | 14.6                | 51.2                 | 10   | 15                          | 10  |  |
| C-487-G    | 64          | 413             | 347          | 288                 | 23.9                | 83.9                 | 15   | 20                          | 15  |  |
| C-489-G    |             |                 |              |                     | 43.2                | 151.6                | 15   | 30                          | 20  |  |
| C-967-G    | 128         | 826             | 694          | 576                 | 39.2                | 137.6                | 25   | 35                          | 25  |  |
| C-969-G    | 120         | 020             | 034          | 370                 | 48.7                | 170.9                | 35   | 40                          | 35  |  |
| C-1449-G   | 192         | 1239            | 1041         | 864                 | 59.2                | 207.8                | 40   | 50                          | 40  |  |
| C-14411-G  | 132         | 1233            | 1041         | 004                 | 67.0                | 235.2                | 50   | 60                          | 50  |  |
| C-19211-G  |             |                 |              |                     | 84.5                | 296.6                | 70   | 80                          | 70  |  |
| C-19213-G  | 256         | 1652            | 1388         | 1152                | 99.0                | 347.5                | 80   | 100                         | 80  |  |
| C-19217-G  |             |                 |              |                     | 104                 | 365.0                | 85   | 100                         | 85  |  |
| C-30013-G  | 294         | 1897            | 2670         | 1878                | 112                 | 393.1                | 100  | 125                         | 100   |  |
| C-40017-G  | 392         | 2529            | 3560         | 2504                | 134                 | 470.3                | 130  | 150                         | 130   |  |
| NOTE TI :: |             |                 |              |                     |                     |                      | 11 11 1166                                   |                             |   |  |

For suction line filter-driers see page 36

For sealed model Catch-Alls see page 10

NOTE: The variation in flow ratings of filter-driers having the same size core and shell is caused by the difference in connection sizes used. Installing the secondary filter in C-480 through C-19200 Series shells reduces the flow capacity by approximately 5 percent.



# Liquid Line Ratings and Selection Recommendations

Replaceable Core Type - Refrigerant 404A & 507

|        | SUR         | FACE       | RATINGS      | AT AHRI ST    | ANDARD C            | ONDITIONS            | SELECTION RECOMMENDATIONS (Tons)             |                             |   |  |
|--------|-------------|------------|--------------|---------------|---------------------|----------------------|--|-----------------------------|---|--|
| TYPE   |             | RING<br>EA | WATER O      |               |                     | GERANT<br>CAPACITY   | REFRIGERATION                                | AIR C                       | CONDITIONING                                      |  |
|        | Sq.<br>Inch | cm²        | 75°F<br>25°C | 125°F<br>50°C | Tons at<br>1 psi ∆P | kW at<br>0.07 bar ΔP | Commercial &<br>Low Temperature<br>Equipment | O.E.M.<br>Self<br>Contained | Field Replacement<br>or Field Built-Up<br>Systems |  |
|        | •           |            |              | RCW-42        | 2 (High Wa          | ter Capacity         | Core)  |                             | -   |  |
| R424-G |             |            |              |               | 7.6                 | 26.7                 | 5  | 7-1/2                       | 7-1/2   |  |
| 125-G  | 67          | 432        | 1049         | 853           | 9.1                 | 31.9                 | 5  | 7-1/2                       | 7-1/2   |  |
| 427-G  |             |            |              |               | 12.4                | 43.5                 | ິນ   | 7-1/2                       | /-1/Z   |  |
|        |             |            | RC           | W-48 or RC    | W-100 (Hig          | h Water Cap          | acity Cores)                                 |                             |   |  |
| 5-G    |             |            |              |               | 9.8                 | 34.4                 | 7-1/2  | 10                          | 7-1/2   |  |
| 7-G    | 64          | 413        | 1290         | 1049          | 16.0                | 56.2                 | 10   | 12                          | 10  |  |
| 9-G    |             |            |              |               | 28.9                | 101.4                | 10   | 20                          | 10  |  |
| 7-G    | 128         | 826        | 2580         | 2098          | 26.2                | 92.0                 | 15   | 20                          | 15  |  |
| 9-G    | 120         | 020        | 2500         | 2030          | 32.6                | 114.4                | 25   | 30                          | 25  |  |
| 49-G   | 192         | 1239       | 3870         | 3147          | 39.7                | 139.3                | 30   | 35                          | 30  |  |
| 411-G  | 132         | 1233       | 3070         | 3147          | 44.8                | 157.2                | 35   | 40                          | 35  |  |
| 11-G   |             |            |              |               | 56.3                | 197.6                | 50   | 50                          | 50  |  |
| 213-G  | 256         | 1652       | 5160         | 4196          | 66.2                | 232.4                | 55   | 60                          | 55  |  |
| 217-G  |             |            |              |               | 69.5                | 243.9                | 60   | 65                          | 60  |  |
| 13-G   | 294         | 1897       | 7890         | 6417          | 74.5                | 261.5                | 70   | 80                          | 70  |  |
| 17-G   | 392         | 2529       | 10520        | 8556          | 96.8                | 339.8                | 100  | 125                         | 100   |  |
|        | _           |            |              | RCA-48        | or RCA-100          | O (Standard C        |  |                             |   |  |
| 5-G    |             |            |              |               | 9.8                 | 34.4                 | 7-1/2  | 10                          | 7-1/2   |  |
| 7-G    | 64          | 413        | 408          | 309           | 16.0                | 56.2                 | 10   | 12                          | 10  |  |
| 39-G   |             |            |              |               | 28.9                | 101.4                | 10   | 20                          | 10  |  |
| 7-G    | 128         | 826        | 816          | 618           | 26.2                | 92.0                 | 15   | 20                          | 15  |  |
| 9-G    | 120         | 020        | 0.0          | 0.0           | 32.6                | 114.4                | 25   | 30                          | 25  |  |
| 49-G   | 192         | 1239       | 1224         | 927           | 39.7                | 139.3                | 30   | 35                          | 30  |  |
| 111-G  | 102         | 1200       | 1221         | , J.,         | 44.8                | 157.2                | 35   | 40                          | 35  |  |
| 211-G  |             |            |              |               | 56.3                | 197.6                | 50   | 50                          | 50  |  |
| 213-G  | 256         | 1652       | 1632         | 1236          | 66.2                | 232.4                | 55   | 60                          | 55  |  |
| 217-G  |             |            |              |               | 69.5                | 243.9                | 60   | 65                          | 60  |  |
| 0013-G | 294         | 1897       | 2631         | 1992          | 74.5                | 261.5                | 70   | 80                          | 70  |  |
| 017-G  | 392         | 2529       | 3508         | 2656          | 96.8                | 339.8                | 100  | 125                         | 100   |  |

NOTE: The variation in flow ratings of filter-driers having the same size core and shell is caused by the difference in connection sizes used. Installing the secondary filter in C-480 through C-19200 Series shells reduces the flow capacity by approximately 5 percent. R-502 water capacities are similar to R-404A and R-507.

For suction line filter-driers see page 36

Replaceable Core Type - Refrigerant 407A

| 10.10 mg/s |
|------------|
|            |

|           | SURFACE     |                 | RATINGS                           | AT AHRI ST    | ANDARD C            | ONDITIONS            | SELECTION RECOMMENDATIONS (Tons)           |                             |   |  |
|-----------|-------------|-----------------|-----------------------------------|---------------|---------------------|----------------------|--|-----------------------------|---|--|
| TYPE      |             | RING<br>EA      | WATER CAPACITY<br>DROPS AT 60 PPM |               |                     | GERANT<br>APACITY    | REFRIGERATION                              | AIR CONDITIONING            |   |  |
|           | Sq.<br>Inch | cm <sup>2</sup> | 75°F<br>25°C                      | 125°F<br>50°C | Tons at<br>1 psi ΔP | kW at<br>0.07 bar ΔP | Commercial<br>Low Temperature<br>Equipment | O.E.M.<br>Self<br>Contained | Field Replacement<br>or Field Built-Up<br>Systems |  |
|           |             |                 |                                   | RCW-42        | 2 (High Wat         | ter Capacity         | Core)                                      |                             |   |  |
| C-R424-G  |             |                 |                                   |               | 9.9                 | 34.8                 | 5  | 7-1/2                       | 5   |  |
| C-R425-G  | 67          | 432             | 760                               | 245           | 11.9                | 41.8                 | 7-1/2                                      | 15                          | 10  |  |
| C-R427-G  |             |                 |                                   |               | 16.1                | 56.5                 | 7-1/2                                      | 10                          | 10  |  |
|           |             |                 | RC                                | W-48 or RC    | W-100 (Hig          | h Water Cap          | acity Cores)                               |                             |   |  |
| C-485-G   |             |                 |                                   |               | 12.7                | 44.6                 | 10   | 15                          | 10  |  |
| C-487-G   | 64          | 413             | 728                               | 535           | 20.8                | 73.0                 | 15   | 20                          | 15  |  |
| C-489-G   |             |                 |                                   |               | 37.6                | 132.0                | 15   | 30                          | 20  |  |
| C-967-G   | 128         | 826             | 1455                              | 1071          | 34.1                | 119.7                | 25   | 35                          | 25  |  |
| C-969-G   | 120         | 020             | 1400                              | 1071          | 42.4                | 148.8                | 35   | 40                          | 35  |  |
| C-1449-G  | 192         | 1239            | 2183                              | 1606          | 51.5                | 180.8                | 40   | 50                          | 40  |  |
| C-14411-G | 132         | 1233            | 2103                              | 1000          | 58.3                | 204.6                | 50   | 60                          | 50  |  |
| C-19211-G |             |                 |                                   |               | 73.5                | 258.0                | 70   | 80                          | 70  |  |
| C-19213-G | 256         | 1652            | 2910                              | 2142          | 86.2                | 302.6                | 80   | 100                         | 80  |  |
| C-19217-G |             |                 |                                   |               | 90.5                | 317.7                | 85   | 100                         | 85  |  |
| C-30013-G | 294         | 1897            | 4724                              | 3476          | 97.1                | 340.8                | 100  | 125                         | 100   |  |
| C-40017-G | 392         | 2529            | 6299                              | 4635          | 126.0               | 442.3                | 130  | 150                         | 130   |  |



Replaceable Core Type - Refrigerant 407C



For suction line filter-driers see page 36

For sealed model Catch-Alls see page 10

| Replaceable | , 0010      | 1 9 0 0         | rionigoi                          | ant 107       |                              |                      |  |                             |   |     |     |     |     |     |     |      |      |    |    |    |
|-------------|-------------|-----------------|-----------------------------------|---------------|------------------------------|----------------------|--|-----------------------------|---|-----|-----|-----|-----|-----|-----|------|------|----|----|----|
|             | SUR         | FACE            | RATINGS A                         | AT AHRI ST    | ANDARD C                     | ONDITIONS            | SELECTION R                                | ECOMMEND                    | ATIONS (Tons)                                     |     |     |     |     |     |     |      |      |    |    |    |
| ТҮРЕ        |             | RING<br>EA      | WATER CAPACITY<br>DROPS AT 60 PPM |               | REFRIGERANT<br>FLOW CAPACITY |                      | REFRIGERATION                              | AIR CONDITIONING            |   |     |     |     |     |     |     |      |      |    |    |    |
|             | Sq.<br>Inch | cm <sup>2</sup> | 75°F<br>25°C                      | 125°F<br>50°C | Tons at<br>1 psi ΔP          | kW at<br>0.07 bar ΔP | Commercial<br>Low Temperature<br>Equipment | O.E.M.<br>Self<br>Contained | Field Replacement<br>or Field Built-Up<br>Systems |     |     |     |     |     |     |      |      |    |    |    |
|             |             |                 |                                   | RCW-42        | 2 (High Wat                  | ter Capacity         | Core)                                      |                             |   |     |     |     |     |     |     |      |      |    |    |    |
| C-R424-G    |             |                 |                                   |               | 10.5                         | 36.9                 | 5  | 7-1/2                       | 5   |     |     |     |     |     |     |      |      |    |    |    |
| C-R425-G    | 67          | 432             | 760                               | 245           | 12.5                         | 43.9                 | 7-1/2                                      | 15                          | 10  |     |     |     |     |     |     |      |      |    |    |    |
| C-R427-G    |             |                 |                                   |               | 17.0                         | 59.7                 | 7-1/2                                      | 10                          | 10  |     |     |     |     |     |     |      |      |    |    |    |
|             |             |                 | RC                                | W-48 or RC    | W-100 (Hig                   | h Water Cap          | acity Cores)                               |                             |   |     |     |     |     |     |     |      |      |    |    |    |
| C-485-G     |             |                 |                                   |               | 13.5                         | 47.4                 | 10   | 15                          | 10  |     |     |     |     |     |     |      |      |    |    |    |
| C-487-G     | 64          | 413             | 413                               | 413           | 413                          | 413                  | 413  | 413                         | 413   | 413 | 413 | 413 | 413 | 934 | 301 | 22.0 | 77.2 | 15 | 20 | 15 |
| C-489-G     |             |                 |                                   |               | 39.8                         | 139.7                | 15   | 30                          | 20  |     |     |     |     |     |     |      |      |    |    |    |
| C-967-G     | 128         | 826             | 1868                              | 602           | 36.1                         | 126.7                | 25   | 35                          | 25  |     |     |     |     |     |     |      |      |    |    |    |
| C-969-G     | 120         | 020             | 1000                              | 002           | 44.8                         | 157.2                | 35   | 40                          | 35  |     |     |     |     |     |     |      |      |    |    |    |
| C-1449-G    | 192         | 1239            | 2802                              | 903           | 54.6                         | 191.6                | 40   | 50                          | 40  |     |     |     |     |     |     |      |      |    |    |    |
| C-14411-G   | 132         | 1233            | 2002                              | 303           | 61.7                         | 216.6                | 50   | 60                          | 50  |     |     |     |     |     |     |      |      |    |    |    |
| C-19211-G   |             |                 |                                   |               | 77.7                         | 272.7                | 70   | 80                          | 70  |     |     |     |     |     |     |      |      |    |    |    |
| C-19213-G   | 256         | 1652            | 3736                              | 1204          | 91.1                         | 319.8                | 80   | 100                         | 80  |     |     |     |     |     |     |      |      |    |    |    |
| C-19217-G   |             |                 |                                   |               | 95.7                         | 335.9                | 85   | 100                         | 85  |     |     |     |     |     |     |      |      |    |    |    |
| C-30013-G   | 294         | 1897            | 5716                              | 1844          | 103                          | 361.5                | 100  | 125                         | 100   |     |     |     |     |     |     |      |      |    |    |    |
| C-40017-G   | 392         | 2529            | 7621                              | 2458          | 133                          | 466.8                | 130  | 150                         | 130   |     |     |     |     |     |     |      |      |    |    |    |



Replaceable Core Type - Refrigerant 407F

|           |             | . )  00         |                                   |               |                              |                      |  |                             |   |  |  |
|-----------|-------------|-----------------|-----------------------------------|---------------|------------------------------|----------------------|--|-----------------------------|---|--|--|
|           | SUR         | FACE            | RATINGS                           | AT AHRI ST    | ANDARD C                     | ONDITIONS            | SELECTION R                                | ECOMMEND                    | ATIONS (Tons)                                     |  |  |
| ТҮРЕ      |             | RING<br>EA      | WATER CAPACITY<br>DROPS AT 60 PPM |               | REFRIGERANT<br>FLOW CAPACITY |                      | REFRIGERATION                              | AIR CONDITIONING            |   |  |  |
|           | Sq.<br>Inch | cm <sup>2</sup> | 75°F<br>25°C                      | 125°F<br>50°C | Tons at<br>1 psi ΔP          | kW at<br>0.07 bar ΔP | Commercial<br>Low Temperature<br>Equipment | O.E.M.<br>Self<br>Contained | Field Replacement<br>or Field Built-Up<br>Systems |  |  |
|           |             |                 |                                   | RCW-42        | 2 (High Wat                  | er Capacity          | Core)                                      |                             |   |  |  |
| C-R424-G  |             |                 |                                   |               | 10.9                         | 38.3                 | 5  | 7-1/2                       | 5   |  |  |
| C-R425-G  | 67          | 432             | 760                               | 245           | 13.1                         | 46.0                 | 7-1/2                                      | 15                          | 10  |  |  |
| C-R427-G  |             |                 |                                   |               | 17.7                         | 62.1                 | 7-1/2                                      | 10                          | 10  |  |  |
|           |             |                 | RC                                | W-48 or RC    | W-100 (Hig                   | h Water Cap          | acity Cores)                               |                             |   |  |  |
| C-485-G   |             |                 |                                   |               | 14.1                         | 49.5                 | 10   | 15                          | 10  |  |  |
| C-487-G   | 64          | 413             | 480                               | 357           | 22.9                         | 80.4                 | 15   | 20                          | 15  |  |  |
| C-489-G   |             |                 |                                   |               | 41.4                         | 145.3                | 15   | 30                          | 20  |  |  |
| C-967-G   | 128         | 826             | 961                               | 714           | 37.6                         | 132.0                | 25   | 35                          | 25  |  |  |
| C-969-G   | 120         | 020             | 301                               | 714           | 46.7                         | 163.9                | 35   | 40                          | 35  |  |  |
| C-1449-G  | 192         | 1239            | 1441                              | 1071          | 56.8                         | 199.4                | 40   | 50                          | 40  |  |  |
| C-14411-G | 132         | 1233            | 1441                              | 1071          | 64.3                         | 225.7                | 50   | 60                          | 50  |  |  |
| C-19211-G |             |                 |                                   |               | 81.0                         | 284.3                | 70   | 80                          | 70  |  |  |
| C-19213-G | 256 1652    |                 | 1922                              | 1420          | 95.0                         | 333.5                | 80   | 100                         | 80  |  |  |
| C-19217-G |             |                 |                                   |               | 99.7                         | 349.9                | 85   | 100                         | 85  |  |  |
| C-30013-G | 294         | 1897            | 3119                              | 2318          | 107.0                        | 375.6                | 100  | 125                         | 100   |  |  |
| C-40017-G | 392         | 2529            | 4160                              | 3090          | 139.0                        | 487.9                | 130  | 150                         | 130   |  |  |





Replaceable Core Type - Refrigerant 410A

|           | SUR         | FACE       | RATINGS      | AT AHRI ST          | ANDARD C            | ONDITIONS            | SELECTION R                                | ECOMMEND                    | ATIONS (Tons)                                     |    |    |    |
|-----------|-------------|------------|--------------|---------------------|---------------------|----------------------|--|-----------------------------|---|----|----|----|
| TYPE      |             | RING<br>EA |              | APACITY<br>T 60 PPM |                     | GERANT<br>CAPACITY   | REFRIGERATION                              | AIR CONDITIONING            |   |    |    |    |
|           | Sq.<br>Inch | cm²        | 75°F<br>25°C | 125°F<br>50°C       | Tons at<br>1 psi ΔP | kW at<br>0.07 bar ΔP | Commercial<br>Low Temperature<br>Equipment | O.E.M.<br>Self<br>Contained | Field Replacement<br>or Field Built-Up<br>Systems |    |    |    |
|           |             |            |              | RCW-42              | 2 (High Wat         | ter Capacity         | Core)                                      | •                           | ·   |    |    |    |
| C-R424-G  |             |            |              |                     | 11.2                | 39.3                 | 5  | 7-1/2                       | 5   |    |    |    |
| C-R425-G  | 67          | 432        | 407          | 305                 | 13.4                | 47.0                 | 7-1/2                                      | 15                          | 10  |    |    |    |
| C-R427-G  |             |            |              |                     | 18.1                | 63.5                 | 7-1/2                                      | 10                          | 10  |    |    |    |
|           |             |            | RC           | W-48 or RC          | W-100 (Hig          | h Water Cap          | acity Cores)                               |                             |   |    |    |    |
| C-485-G   |             |            |              |                     | 14.3                | 50.2                 | 10   | 15                          | 10  |    |    |    |
| C-487-G   | 64          | 413        | 481          | 361                 | 361                 | 361                  | 361  | 23.3                        | 81.8  | 15 | 20 | 15 |
| C-489-G   | ]           |            |              |                     | 42.2                | 148.1                | 15   | 30                          | 20  |    |    |    |
| C-967-G   | 120         | 026        | 063          | 700                 | 38.3                | 134.4                | 25   | 35                          | 25  |    |    |    |
| C-969-G   | 128         | 826        | 962          | 722                 | 47.5                | 166.7                | 35   | 40                          | 35  |    |    |    |
| C-1449-G  | 102         | 1239       | 1442         | 1002                | 57.9                | 203.2                | 40   | 50                          | 40  |    |    |    |
| C-14411-G | 192         | 1239       | 1443         | 1083                | 65.4                | 229.6                | 50   | 60                          | 50  |    |    |    |
| C-19211-G |             |            |              |                     | 82.4                | 289.2                | 70   | 80                          | 70  |    |    |    |
| C-19213-G | 256         | 1652       | 1924         | 1444                | 96.6                | 339.1                | 80   | 100                         | 80  |    |    |    |
| C-19217-G |             |            | -   1        | 101                 | 354.5               | 85                   | 100  | 85                          |   |    |    |    |

For suction line filter-driers see page 36

For sealed model Catch-Alls see page 10

NOTE: The variation in flow ratings of filter-driers having the same size core and shell is caused by the difference in connection sizes used. Installing the secondary filter in C-480 through C-19200 Series shells reduces the flow capacity by approximately 5 percent.



## Type C-052-HH through C-417-S-HH Type RC-4864-HH through RC-10098-HH

Maximum Rated Pressure of 650 psi / 44.8 bar

Small amounts of wax are often a problem on *low temperature systems*. Even well engineered systems frequently contain minute quantities of wax that are sufficient to clog expansion valve screens or cause sticking of the valve. Sporlan has developed a special blend of desiccants, including activated charcoal, that removes small amounts of wax in the liquid line before the wax can cause trouble at the expansion valve. These Catch-All Filter-Driers have been very successful in correcting trouble jobs in the field.

Select an HH Style Catch-All Filter-Drier if wax problems occur on low temperature systems. In addition to their wax removal ability, these filter-driers will remove all of the other harmful contaminants that the standard filter-driers remove. Listed in the table are various Catch-All models that incorporate the HH style core.

Specifications Inches • Ib

| TY          | PE .       | CONNECTION<br>SIZE | VOLUME OF DESSICANT |           | LENGTH<br>hes     | SOLDER<br>SOCKET DEPTH | DIAMETER<br>OF BODY | SHIPPING<br>WEIGHT |
|-------------|------------|--------------------|---------------------|-----------|-------------------|------------------------|---------------------|--------------------|
| SAE Flare   | ODF Solder | Inches             | Cubic Inches        | SAE Flare | ODF Solder        | Inches                 | Inches              | lb                 |
| C-052-HH    | C-052-S-HH | 1/4                | 5                   | 4.72      | 4.26              | 0.37                   | 2.44                | 3/4                |
| C-082-HH    | _          | 1/4                | 9                   | 5.62      | 5.16              | _                      | 2.62                | 1-1/4              |
| C-083-HH    | C-083-S-HH | 3/8                | 9                   | 6.06      | 5.30              | 0.44                   | 2.02                | 1-1/4              |
| C-162-HH    | _          | 1/4                |                     | 6.28      | 5.82              | _                      |                     |                    |
| C-163-HH    | C-163-S-HH | 3/8                | 16                  | 6.72      | 5.96              | 0.44                   | 3.00                | 1-3/4              |
| C-164-HH    | C-164-S-HH | 1/2                | 10                  | 6.98      | 6.08              | 0.50                   | 3.00                | 1-3/4              |
| C-165-HH    | C-165-S-HH | 5/8                |                     | 7.28      | 6.32              | 0.62                   |                     |                    |
| C-303-HH    | _          | 3/8                |                     | 9.62      | 8.86              | _                      |                     |                    |
| C-304-HH    | C-304-S-HH | 1/2                | 30                  | 9.88      | 8.98              | 0.50                   | 3.00                | 3-1/2              |
| C-305-HH    | C-305-S-HH | 5/8                |                     | 10.18     | 9.22              | 0.62                   |                     |                    |
| C-414-HH    | _          | 1/2                |                     | 9.88      | 8.98              | _                      |                     |                    |
| C-415-HH    | _          | 5/8                | 41                  | 10.18     | 9.22              | _                      | 3.50                | 4-1/2              |
| _           | C-417-S-HH | 7/8                |                     | _         | 9.82              | 0.75                   |                     |                    |
| RC-4864-HH  | _          | Replaceable        |                     | See P     | ages 25 and 26 fo | r Replaceable Core     | е Туре              |                    |
| RC-10098-HH | _          | Core               |                     |           | Catch-All S       | pecifications          |                     |                    |

Specifications mm • kg

| ТҮРЕ   |  | CONNECTION<br>SIZE       | VOLUME OF DESSICANT   | OVERALI<br>m             |                          | SOLDER<br>SOCKET DEPTH | DIAMETER<br>OF BODY | SHIPPING<br>WEIGHT<br>kg |  |  |
|--|--|--------------------------|---|--------------------------|--------------------------|------------------------|---------------------|--------------------------|--|--|
| SAE Flare                                    | ODF Solder                             | Inches                   | cm <sup>3</sup>   | SAE Flare ODF Solder     |                          | mm                     | mm                  |                          |  |  |
| C-052-HH                                     | C-052-S-HH                             | 1/4                      | 82  | 120                      | 108                      | 9                      | 62                  | 0.34                     |  |  |
| C-082-HH<br>C-083-HH                         | <br>С-083-S-НН                         | 1/4<br>3/8               | 174   | 143<br>154               | 131<br>135               | <u> </u>               | 67                  | 0.57                     |  |  |
| C-162-HH<br>C-163-HH<br>C-164-HH<br>C-165-HH | C-163-S-HH<br>C-164-S-HH<br>C-165-S-HH | 1/4<br>3/8<br>1/2<br>5/8 | 262   | 160<br>171<br>177<br>185 | 148<br>151<br>154<br>161 |                        | 76                  | 0.80                     |  |  |
| C-303-HH<br>C-304-HH<br>C-305-HH             | C-304-S-HH<br>C-305-S-HH               | 3/8<br>1/2<br>5/8        | 492   | 246<br>251<br>259        | 225<br>228<br>234        | 13<br>16               | 76                  | 1.60                     |  |  |
| C-414-HH<br>C-415-HH<br>—                    | <br>С-417-S-НН                         | 1/2<br>5/8<br>7/8        | 672   | 251<br>259<br>—          | 230<br>237<br>249        | —<br>—<br>19           | 89                  | 2.00                     |  |  |
| RC-4864-HH<br>RC-10098-HH                    |  | Replaceable<br>Core      | le See Pages 25 and 26 for Replaceable Core Type Catch-All Specifications |                          |                          |                        |                     |                          |  |  |



## Type C-052-CAP-TT-HH

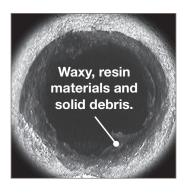
Maximum Rated Pressure of 650 psi / 44.8 bar

## **PROVEN BENEFITS:**

- Porous, molded Catch-All HH Core contains the ideal desiccant blend to capture resins and waxes, eliminating the "sticky" material before it deposits in the capillary tube.
- Uses "3 stage filtration" to capture even the smallest particles of solid debris while maintaining low pressure loss.
- Eliminates nuisance call-backs and increases customer satisfaction.
- Dual pressure taps allow easy pressure drop monitoring during cleanup.

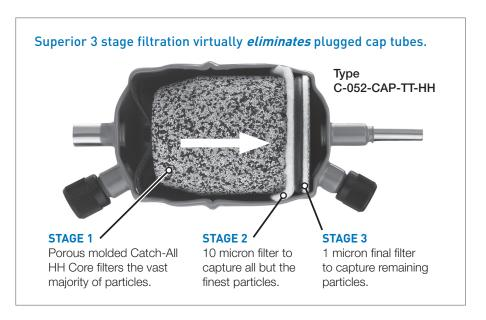
## **PROBLEM**

Capillary tubes clog with **waxy, resin** materials and solid debris in small refrigerating systems. This reduces the system capacity and efficiency, requiring capillary tubing replacement.

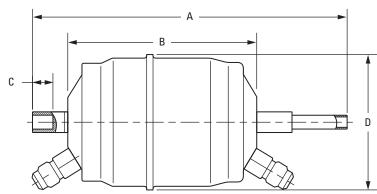


## **CAUSE**

Capillary tubes clog with **waxy, resin** materials and solid debris in small refrigerating systems. This reduces the system capacity and efficiency, requiring capillary tubing replacement.



## Specifications



| ТҮРЕ            | CONNECTION<br>SIZE<br>Inches<br>ODF Solder |                   | OVERALL<br>LENGTH<br>"A" |     | SHELL<br>LENGTH<br>"B" |    | SOCKET<br>DEPTH<br>"C" |     | DIAMETER<br>OF BODY<br>"D" |    |
|-----------------|--|-------------------|--------------------------|-----|------------------------|----|------------------------|-----|----------------------------|----|
|                 | Inlet                                      | Outlet            | Inches                   | mm  | Inches                 | mm | Inches                 | mm  | Inches                     | mm |
| C-052-CAP-TT-HH | 1/4"<br>ODF                                | Capillary<br>Tube | 5.71                     | 145 | 3.43                   | 87 | 0.37                   | 9.4 | 2.45                       | 62 |



## **Suction Line Filter-Driers**

# Sporlan Suction Line Filter-Driers are designed specifically for CLEAN-UP after BURNOUT using the HH TYPE CHARCOAL CORE

## **PROVEN BENEFITS:**

- Positive protection for the compressor
- Most economical method of clean-up
- Minimum down time— system operatesduring clean-up
- Method is applicable to almost any size system
- Removes all contaminants moisture, acid, sludges, dirt...
- Recommended by the leading equipment manufacturers



The Suction Line Filter-Drier method of cleaning up a system after a hermetic motor burnout is favored by service technicians and recommended by manufacturers throughout our industry. This method gives the most practical and positive protection of the new compressor, since the refrigerant-lubricant mixture is filtered and purified just before it returns to the compressor. It is important that all contaminants remaining in the system be removed to prevent a repeat burnout of the new compressor.

## CONSTRUCTION

The construction of the suction line filterdrier is not significantly different from the standard liquid line filter-drier. Both driers remove the important contaminants such as moisture, dirt, acid, and the products of lubricant decomposition. The suction line filter-driers utilizes the HH style charcoal core to obtain the maximum ability for lubricant clean-up and removing all types of contaminants. The sealed models have an access valve (-T) at the inlet end to permit measuring the pressure drop during the first several hours of operation. RSF shells have an access valve to measure pressure drop (see Bulletin 80-10). Also, replaceable core Catch-Alls have a 1/4" female pipe connection (-G) in the endplate to

permit the installation of an access valve to measure pressure drop. If the proper style drier is not available, then a suction line filter-drier can be used in the suction or liquid line; and a liquid line filter-drier can be used in the suction line. The pressure drop characteristics of the two types of driers are essentially the same for a given line size.

## **INSTALLATION**

The Catch-All Filter-Drier can be installed directly in the suction line by removing a portion of the line. After clean-up, the Catch-All Filter-Drier is generally left in the line. The cores in the replaceable model or RSF shell should be replaced with filter elements (RPE-48-BD or RPE-100) to obtain the lowest possible pressure drop. A hermetic motor burnout produces large amounts of acid, moisture, sludge and all types of lubricant decomposition materials. To obtain the maximum ability to remove all these various types of contaminants, the Sporlan HH style charcoal core is preferred. If the HH style core is not available, the standard cores may be used.

## IMPORTANCE OF LUBRICANT AS A SCAVENGER

OEM recommendations stress the importance of lubricant in cleaning up a system after a motor burnout. The lubricant acts as a scavenger, collecting the acid, sludges, and other contaminants. Therefore, the service technician should check the *color* and *acid content* of the lubricant. It must be clean and acid free before the job is finished. The acid content can be checked with an acid test kit.

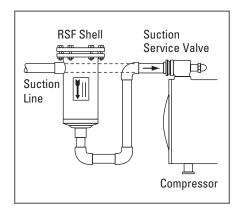
## **OBTAINING A LUBRICANT SAMPLE**

This is frequently a difficult task. A lubricant sample can usually be obtained from the burned out compressor. To obtain repeated samples after the system is started up, install a trap in the suction line with an access valve in the bottom of the trap. This permits collecting the small amount of lubricant required for

running an acid test. Another method is to build a trap with valves, and connections for charging hoses. Then refrigerant vapor from the discharge service valve is run through this trap and put back into the suction service valve. In a short time sufficient lubricant collects in the trap for analysis. For more information request Sporlan Form 40-141.

### SUCTION LINE PRESSURE DROP

Most hermetic motors rely on refrigerant vapor for cooling. Any large pressure drop in the suction line could result in reduced flow of suction gas, and thus improper cooling of the new hermetic motor. Field experience has shown that if the filter-drier is properly sized, the pressure drop across it should not exceed the values given in the table on page 37. The pressure drop across the filter-drier should be checked during the first hour of operation to determine if the cores need to be changed.



Any pressure loss in the suction line also reduces system capacity significantly. When an RSF shell or replaceable core type Catch-All is used, it is recommended that the cores be removed and filter elements installed when the clean-up job is complete. Obtaining a low pressure drop is particularly important for energy savings on supermarket refrigeration systems. Therefore, suction line filter-driers should be sized generously on these systems.

# Clean-Up Procedure

- DIAGNOSIS Make certain that a
  motor burnout has actually occurred
  by running the proper electrical tests.
  Determine the severity of the burnout
  by analyzing the acid content of the
  lubricant from the burned out compressor. This can be done on the job
  with a TA-1 One Time Acid Test Kit.
  Note the color of the lubricant, the
  smell of the refrigerant, and if carbon
  deposits are present in the suction line.
- 2. PLAN THE PROCEDURE Consider the following factors: If the lubricant is not acidic and none of the other indications of severe burnout are present, then the system can be classified as a "mild burnout" and cleaned up accordingly. Under these circumstances, it is easier to save the refrigerant. If a lubricant sample is desired for checking the progress of the clean-up, then a trap should be installed in the suction line (see Form 40-141). A semi-hermetic compressor can be examined and cleaned by having the head removed. A heat pump system will frequently require replacing the 4-way valve, or other special precautions. Systems with a critical charge must have the charge adjusted due to the added volume in the oversized filter-drier that is normally installed in the liquid line.
- 3. MILD BURN-OUT If the analysis of the lubricant shows no acidity, then the system can be classified as a mild burnout, and cleaned up simply by installing an oversized Catch-All Filter-Drier in the liquid line. Install a secondary filter with new cores in replaceable core Catch-Alls. Monitor pressure drop and replace as needed. If the lubricant is not analyzed, and the other factors indicate some doubt, then the burnout should be considered severe and cleaned up as described below.

**CAUTION** — Acid burns can result from touching the sludge in the burned out compressor. Rubber gloves should be worn when handling contaminated parts.

4. SEVERE BURNOUTS — These systems should be cleaned using the suction line filter-drier method. The refrigerant in the system can be saved, and must be removed using refrigerant recovery/recycling equipment. The exact method chosen depends upon the availability of shutoff valves, the amount of charge, and the other equipment available. See the section on "Saving the Refrigerant."

- **5.** Remove the burned out compressor and install the new compressor.
- 6. Install a Catch-All Suction Line Filter-Drier or RSF shell (selected from pages 38 and 39) ahead of the new compressor. The access valve on the drier permits the pressure drop to be checked by installing gauges on the access valve and at the gauge port on the suction service valve. For systems without service valves, install a line tap valve downstream of the Catch-All Filter-Drier for the second connection.
- 7. Remove the liquid line drier and install an oversized Catch-All (one size larger than the normal selection size). Install a secondary filter with new cores in replaceable core Catch-Alls. Monitor pressure drop and replace as needed. Check the expansion valve and other controls to see if cleaning or replacement is required. Install a See•All Moisture and Liquid Indicator.
- 8. Evacuate the system according to the manufacturer's recommendations. Normally this will include the use of a high vacuum pump and a low vacuum micron gauge for measuring the vacuum obtained.
- Recharge the system through the access valve on the suction line filterdrier. Then start the system according to the manufacturer's instructions.
- 10. The use of a Catch-All Filter-Drier installed permanently in the suction line permits the clean-up of a small system to be completed with one service call. The pressure drop across the suction line filter-drier should be measured during the first hour's operation. If the pressure drop becomes excessive, then the suction line filter-drier should be replaced. If the equipment manufacturer's recommendations are not available, the following maximum pressure drop

levels are suggested. See table below.

11. In 24 hours take a lubricant sample. Observe the color and test for acidity. If the lubricant is dirty or acidic, replace the suction line and liquid line filter-driers.

In two weeks re-check the color and acidity of the lubricant to see if another change of filter-driers is necessary. It may also be desirable to change the lubricant in the compressor. Before the job is complete, it is essential that the lubricant be clean and acid-free.

SAVING THE REFRIGERANT — The refrigerant is not damaged by the burnout, and can be reused, provided the contaminants are removed. When a mild burnout has occurred on a system with service valves, the refrigerant can be saved by closing the valves and trapping the refrigerant in the system, while changing the compressor. The system can then be pumped down with the new compressor to save the refrigerant while installing an oversized Catch-All Filter-Drier in the liquid line.

If a severe burnout has occurred, the above procedure might damage the new compressor. Therefore, it is preferred that the refrigerant be removed from the system for reclamation. If no service valves are available then the refrigerant *must* be removed from the system. Recovery, recycling or reclamation of the refrigerant must be performed in accordance with EPA regulations.

Sporlan recommends the use of our HH style cores for cleaning up all systems after a hermetic motor burnout. These cores contain a desiccant mix that is suitable for removing all types of system contaminants. Form 40-109 is available for selection recommendations on suction line filter-driers. Information on cleaning up centrifugal systems is given in Bulletin 240-10-3. Information on clean-up after a hermetic motor burnout is also given in Section 91 of the SAM Manual published by the Refrigeration Service Engineers Society.

Suction Line Filter-Drier Maximum Recommended Pressure Drop – psi (bar)

|                  | PERMANENT I                               | NSTALLATION  | TEMPORARY I                               | NSTALLATION |
|------------------|---|--------------|---|-------------|
| SYSTEM           |   | REFRIG       | ERANT                                     |             |
| 01012            | 22, 404A, 407A, 407C,<br>410A, 502, & 507 | 134a         | 22, 404A, 407A, 407C,<br>410A, 502, & 507 | 134a        |
| Air Conditioning | 3 (0.21)                                  | 2 (0.14)     | 8 (0.55)                                  | 6 (0.41)    |
| Commercial       | 2 (0.14)                                  | 1-1/2 (0.10) | 4 (0.28)                                  | 3 (0.21)    |
| Low Temperature  | 1 (0.07)                                  | 1/2 (0.03)   | 2 (0.14)                                  | 1 (0.07)    |



## For New Systems and Clean-Up After Burnout

## **Suction Line Filter-Drier Specifications**

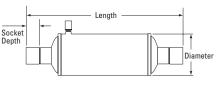


Type C-083-S-T-HH through C-609-S-T-HH Type RSF-487-T through RSF-9625-T Type C-30013-G through C-40033-G

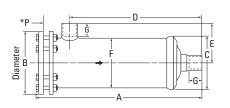
Suction Line - Sealed Type

Inches • Ib

|  | Coaloa Type                             |                                  |                                  |                               |                          |
|--|---|----------------------------------|----------------------------------|-------------------------------|--------------------------|
| ТҮРЕ   | CONNECTION SIZE<br>Inches<br>ODF Solder | OVERALL<br>LENGTH<br>Inches      | SOLDER SOCKET<br>DEPTH<br>Inches | DIAMETER<br>of BODY<br>Inches | SHIPPING<br>WEIGHT<br>Ib |
| C-083-S-T-HH<br>C-084-S-T-HH                                   | 3/8<br>1/2                              | 5.30<br>5.42                     | 0.44<br>0.50                     | 2.62                          | 1-1/4                    |
| C-164-S-T-HH<br>C-165-S-T-HH<br>C-166-S-T-HH<br>C-167-S-T-HH   | 1/2<br>5/8<br>3/4<br>7/8                | 6.08<br>6.32<br>6.77<br>6.92     | 0.50<br>0.62<br>0.62<br>0.75     | 3.00                          | 1-3/4                    |
| C-305-S-T-HH<br>C-306-S-T-HH<br>C-307-S-T-HH<br>C-309-S-T-HH   | 5/8<br>3/4<br>7/8<br>1-1/8              | 9.22<br>9.67<br>9.82<br>9.77     | 0.62<br>0.62<br>0.75<br>0.91     | 3.00                          | 3-1/2                    |
| C-417-S-T-HH<br>C-419-S-T-HH                                   | 7/8<br>1-1/8                            | 9.82<br>9.77                     | 0.75<br>0.91                     | 3.50                          | 4-1/2                    |
| C-437-S-T-HH<br>C-439-S-T-HH<br>C-4311-S-T-HH<br>C-4313-S-T-HH | 7/8<br>1-1/8<br>1-3/8<br>1-5/8          | 10.34<br>10.74<br>10.94<br>10.94 | 0.75<br>0.91<br>0.97<br>1.09     | 4.75                          | 8                        |
| C-607-S-T-HH<br>C-609-S-T-HH                                   | 7/8<br>1-1/8                            | 15.93<br>15.85                   | 0.75<br>0.91                     | 3.00                          | 6                        |



**SEALED TYPE** 



REPLACEABLE CORE TYPE



C-080 through C-600 Series have a maximum rated pressure of 650 psi.

Suction Line - Replaceable Core Type

Inches • Ib

| TYPE   | CONNECTION<br>SIZE  | NO. OF<br>CORES    | CORE OR ELEMENT  | MOUNTING      |   |          | SH     | ELL DIN<br>Inc  | MENSIO<br>hes  | NS   |  |       | SHIPPING<br>WEIGHT         |
|--|---|--------------------|--|---------------|---|----------|--------|---|--|------|--|-------|----------------------------|
| *****  | Inches<br>ODF Solder  | OR FILTER ELEMENTS | PART<br>NUMBER   | BRACKET       | A   | В        | С      | D   | E  | F    | G  | *P    | lb                         |
| RSF-487-T<br>RSF-489-T<br>RSF-4811-T<br>RSF-4813-T<br>RSF-4817-T<br>RSF-4821-T<br>RSF-9617-T<br>RSF-9621-T<br>RSF-9625-T | 7/8<br>1-1/8<br>1-3/8<br>1-5/8<br>2-1/8<br>2-5/8<br>2-1/8<br>2-5/8<br>3-1/8 | 2                  | RC-4864-HH,<br>RCA-48 or<br>RCW-48 Cores<br>RPE-48-BD<br>Element | A-685         | 9.30<br>9.50<br>9.60<br>9.60<br>9.65<br>14.96<br>15.43<br>15.12 | 6.00     | 5.00   | 6.07<br>6.27<br>6.37<br>6.37<br>5.81<br>5.56<br>11.35<br>11.10<br>10.65 | 3.97<br>4.19<br>4.31<br>4.32<br>4.41<br>5.19<br>4.41<br>5.19<br>4.91 | 4.75 | 0.75<br>0.91<br>0.97<br>1.09<br>1.35<br>1.53<br>1.36<br>1.53<br>1.75 | 7.00  | 12                         |
|  |   | Fo                 | or Systems Requirin  | g the Maximum | Amour   | nt of De | siccan | t   |  |      |  |       |                            |
| C-30013-G<br>C-30017-G   | 1-5/8<br>2-1/8  | 3                  | RC-10098-HH,<br>RCA-100 or                                       |               | 27.94<br>28.06  |          |        | 23.88<br>24.00  | 5.12<br>5.12   |      | 1.12<br>1.38   | 25.62 | 40                         |
| C-40017-G<br>C-40021-G<br>C-40025-G<br>C-40029-G<br>C-40033-G  | 2-1/8<br>2-5/8<br>3-1/8<br>3-5/8<br>4-1/8                                   | 4                  | RCM-100 Or<br>RCW-100 Cores<br>RPE-100<br>Element                | A-175-2       | 34.56<br>34.75<br>34.44<br>34.81<br>35.12                       | 7.50     | 6.25   | 30.50<br>30.56<br>29.81<br>30.06<br>29.81                               | 5.31<br>5.38<br>5.06<br>5.50<br>5.62                                 | 6.00 | 1.38<br>1.50<br>1.75<br>2.00<br>2.19                                 | 32.12 | 47<br>47<br>47<br>49<br>49 |

RSF-480, RSF-9600, C-30000 & C-40000 Series have a maximum rated pressure of 500 psi.

CULus Listed — Guide-SMGT-File No. SA-1756.

NOTE: Refer to Bulletin 80-10 for additional information on RSF shells. Screen P/N: 6171-5 is recommended when cores are used in these shells. \* "P" Dimension is the pull space required to change core.

#### **SIGNIFICANCE OF THE TYPE NUMBER** The letters and numerals in the Catch-All type number each have a significance.

C indicates Catch-All.

RSF indicates Replaceable Suction Filter. FIRST TWO OR THREE DIGITS indicates

the cubic inches of desiccant in the given drier size.

LAST ONE OR TWO DIGITS indicates the fitting size in eighths of an inch. For

example: a "4" indicates 1/2" fitting size; a "13" indicates a 1-5/8" fitting size.

Other suffix letters indicate special qualities. Examples:

-T indicates a pressure tap consisting of a Schrader type access valve on

the inlet end of the Catch-All or RSF

 -HH indicates a charcoal style core for wax removal and clean-up after a hermetic motor burnout.



## For New Systems and Clean-Up After Burnout **Suction Line Filter-Drier Specifications**

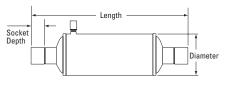


Type C-083-S-T-HH through C-609-S-T-HH Type RSF-487-T through RSF-9625-T Type C-30013-G through C-40033-G

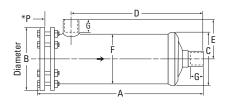
#### Suction Line - Sealed Type

mm • kg

| ТҮРЕ   | CONNECTION SIZE<br>Inches<br>ODF Solder | OVERALL<br>LENGTH<br>mm  | SOLDER SOCKET<br>DEPTH<br>mm | DIAMETER<br>of BODY<br>mm | SHIPPING<br>WEIGHT<br>kg |
|--|---|--------------------------|------------------------------|---------------------------|--------------------------|
| C-083-S-T-HH<br>C-084-S-T-HH                                   | 3/8<br>1/2                              | 135<br>138               | 11<br>13                     | 67                        | 0.6                      |
| C-164-S-T-HH<br>C-165-S-T-HH<br>C-166-S-T-HH<br>C-167-S-T-HH   | 1/2<br>5/8<br>3/4<br>7/8                | 154<br>161<br>172<br>176 | 13<br>16<br>16<br>19         | 76                        | 0.8                      |
| C-305-S-T-HH<br>C-306-S-T-HH<br>C-307-S-T-HH<br>C-309-S-T-HH   | 5/8<br>3/4<br>7/8<br>1-1/8              | 234<br>246<br>249<br>248 | 16<br>16<br>19<br>23         | 76                        | 1.6                      |
| C-417-S-T-HH<br>C-419-S-T-HH                                   | 7/8<br>1-1/8                            | 249<br>248               | 19<br>23                     | 89                        | 2.0                      |
| C-437-S-T-HH<br>C-439-S-T-HH<br>C-4311-S-T-HH<br>C-4313-S-T-HH | 7/8<br>1-1/8<br>1-3/8<br>1-5/8          | 263<br>273<br>278<br>278 | 19<br>23<br>25<br>28         | 121                       | 3.6                      |
| C-607-S-T-HH<br>C-609-S-T-HH                                   | 7/8<br>1-1/8                            | 405<br>403               | 19<br>24                     | 76                        | 2.7                      |



**SEALED TYPE** 



REPLACEABLE CORE TYPE



C-080 through C-600 Series have a maximum rated pressure of 44.8 bar.

#### Suction Line - Replaceable Core Type

mm • kg

| TYPE   | CONNECTION<br>SIZE  | NO. OF<br>CORES    | CORE OR ELEMENT  | MOUNTING            |   |          | SH     | ELL DIN   |   | NS  |  |     | SHIPPING<br>WEIGHT                   |
|--|---|--------------------|--|---------------------|---|----------|--------|---|---|-----|--|-----|--------------------------------------|
|  | Inches<br>ODF Solder  | OR FILTER ELEMENTS | PART<br>NUMBER   | BRACKET             | A   | В        | C      | D   | E   | F   | G  | *Р  | kg                                   |
| RSF-487-T<br>RSF-489-T<br>RSF-4811-T<br>RSF-4813-T<br>RSF-4817-T<br>RSF-4821-T<br>RSF-9621-T<br>RSF-9621-T<br>RSF-9625-T | 7/8<br>1-1/8<br>1-3/8<br>1-5/8<br>2-1/8<br>2-5/8<br>2-1/8<br>2-5/8<br>3-1/8 | 2                  | RC-4864-HH,<br>RCA-48 or<br>RCW-48 Cores<br>RPE-48-BD<br>Element | A-685               | 236<br>241<br>244<br>244<br>244<br>245<br>380<br>392<br>384 | 152      | 127    | 154<br>159<br>162<br>162<br>148<br>141<br>288<br>282<br>272 | 101<br>106<br>109<br>110<br>112<br>132<br>112<br>132<br>125 | 121 | 19<br>23<br>25<br>28<br>34<br>39<br>35<br>39<br>44 | 178 | 7.7                                  |
| 1101 0020 1  | 0 1/0   | Fo                 | r Systems Requirin   | ı<br>ıg the Maximum |   | ıt of De | siccan |   | 120   |     |  |     |                                      |
| C-30013-G<br>C-30017-G   | 1-5/8<br>2-1/8  | 3                  | RC-10098-HH,   |                     | 707<br>708  |          |        | 607<br>610  | 130<br>135  |     | 28<br>35   | 651 | 18.2                                 |
| C-40017-G<br>C-40021-G<br>C-40025-G<br>C-40029-G<br>C-40033-G  | 2-1/8<br>2-5/8<br>3-1/8<br>3-5/8<br>4-1/8                                   | 4                  | RCA-100 or<br>RCW-100 Cores<br>RPE-100<br>Element                | A-175-2             | 874<br>893<br>887<br>887<br>888                             | 191      | 159    | 775<br>776<br>757<br>764<br>757                             | 135<br>146<br>145<br>146<br>148                             | 152 | 35<br>38<br>44<br>39<br>39                         | 816 | 21.4<br>21.4<br>21.4<br>22.3<br>22.3 |

RSF-480, RSF-9600, C-30000 & C-40000 Series have a maximum rated pressure of 34.5 bar.

 $_{\rm c}$ UL $_{\rm us}$  Listed — Guide-SMGT-File No. SA-1756.

NOTE: Refer to Bulletin 80-10 for additional information on RSF shells. Screen P/N: 6171-5 is recommended when cores are used in these shells.

\* "P" Dimension is the pull space required to change core.

## For New Systems and Clean-Up After Burnout

## **Suction Line Filter-Drier Specifications**

Flow Capacity - Sealed Type

Tons • °F • psi

| REFRIGERANT            |      | 134a |     |      |      | 22  |       |       |      | 404A | <b>&amp;</b> 507 |       |      | 40  | 7A    |       | 407C |      | 40  | 7F    |       | 410A |
|------------------------|------|------|-----|------|------|-----|-------|-------|------|------|------------------|-------|------|-----|-------|-------|------|------|-----|-------|-------|------|
| EVAPORATOR TEMPERATURE | 40°F | 20°F | 0°F | 40°F | 20°F | 0°F | -20°F | -40°F | 20°F | 0°F  | -20°F            | -40°F | 20°F | 0°F | -20°F | -40°F | 40°F | 20°F | 0°F | -20°F | -40°F | 40°F |
| PRESSURE DROP<br>(psi) | 2.0  | 1.5  | 1.0 | 3.0  | 2.0  | 1.5 | 1.0   | 0.5   | 2.0  | 1.5  | 1.0              | 0.5   | 2.0  | 1.5 | 1.0   | 0.5   | 3.0  | 2.0  | 1.5 | 1.0   | 0.5   | 3.0  |
| C-083-S-T-HH           | 1.3  | 0.9  | 0.5 | 2.1  | 1.3  | 0.9 | 0.5   | 0.2   | 1.2  | 0.8  | 0.5              | 0.2   | 1.3  | 0.9 | 0.5   | 0.2   | 2.0  | 1.4  | 0.9 | 0.5   | 0.2   | 2.7  |
| C-084-S-T-HH           | 1.4  | 1.0  | 0.6 | 2.1  | 1.4  | 1.0 | 0.6   | 0.3   | 1.3  | 0.9  | 0.5              | 0.3   | 1.3  | 0.9 | 0.5   | 0.3   | 2.1  | 1.4  | 0.9 | 0.6   | 0.3   | 2.8  |
| C-164-S-T-HH           | 1.7  | 1.1  | 0.7 | 2.7  | 1.7  | 1.1 | 0.7   | 0.3   | 1.6  | 1.0  | 0.6              | 0.3   | 1.7  | 1.1 | 0.6   | 0.3   | 2.7  | 1.8  | 1.2 | 0.7   | 0.3   | 3.6  |
| C-165-S-T-HH           | 2.0  | 1.3  | 0.8 | 3.2  | 2.0  | 1.3 | 0.8   | 0.4   | 1.9  | 1.2  | 0.7              | 0.4   | 2.0  | 1.3 | 0.8   | 0.4   | 3.2  | 2.1  | 1.4 | 0.8   | 0.4   | 4.2  |
| C-166-S-T-HH           | 2.6  | 1.7  | 1.0 | 4.0  | 2.5  | 1.6 | 1.0   | 0.5   | 2.4  | 1.6  | 0.9              | 0.5   | 2.5  | 1.6 | 1.0   | 0.5   | 3.9  | 2.7  | 1.7 | 1.1   | 0.5   | 5.2  |
| C-167-S-T-HH           | 2.8  | 1.8  | 1.1 | 4.5  | 2.8  | 1.8 | 1.1   | 0.5   | 2.7  | 1.7  | 1.0              | 0.5   | 2.7  | 1.7 | 1.0   | 0.5   | 4.4  | 3.0  | 1.9 | 1.1   | 0.6   | 5.9  |
| C-305-S-T-HH           | 2.2  | 1.4  | 0.8 | 3.4  | 2.1  | 1.4 | 0.8   | 0.4   | 2.0  | 1.3  | 0.8              | 0.4   | 2.1  | 1.3 | 0.8   | 0.4   | 3.4  | 2.2  | 1.5 | 0.9   | 0.4   | 4.4  |
| C-306-S-T-HH           | 2.8  | 1.8  | 1.1 | 4.4  | 2.8  | 1.8 | 1.1   | 0.5   | 2.7  | 1.7  | 1.0              | 0.5   | 2.7  | 1.7 | 1.0   | 0.5   | 4.4  | 2.9  | 1.9 | 1.1   | 0.6   | 5.8  |
| C-307-S-T-HH           | 3.4  | 2.2  | 1.3 | 5.3  | 3.3  | 2.2 | 1.3   | 0.6   | 3.2  | 2.0  | 1.2              | 0.96  | 3.2  | 2.1 | 1.2   | 0.6   | 5.3  | 3.5  | 2.3 | 1.4   | 0.7   | 7.0  |
| C-309-S-T-HH           | 3.8  | 2.4  | 1.5 | 5.9  | 3.7  | 2.4 | 1.5   | 0.7   | 3.6  | 2.3  | 1.4              | 0.7   | 3.6  | 2.3 | 1.4   | 0.7   | 5.8  | 3.9  | 2.6 | 1.5   | 0.8   | 7.7  |
| C-417-S-T-HH           | 3.8  | 2.5  | 1.5 | 6.0  | 3.8  | 2.5 | 1.5   | 0.7   | 3.6  | 2.3  | 1.4              | 0.7   | 3.7  | 2.4 | 1.4   | 0.7   | 6.0  | 4.0  | 2.6 | 1.6   | 0.8   | 7.9  |
| C-419-S-T-HH           | 4.0  | 2.6  | 1.6 | 6.2  | 3.9  | 2.5 | 1.5   | 0.8   | 3.7  | 2.4  | 1.5              | 0.7   | 3.8  | 2.5 | 1.5   | 0.7   | 6.1  | 4.1  | 2.7 | 1.7   | 0.8   | 8.0  |
| C-437-S-T-HH           | 5.1  | 3.3  | 2.1 | 8.0  | 5.0  | 3.3 | 2.0   | 1.0   | 4.8  | 3.1  | 1.9              | 0.9   | 4.9  | 3.2 | 1.9   | 1.0   | 7.9  | 5.3  | 3.5 | 2.1   | 1.1   | 10.4 |
| C-439-S-T-HH           | 6.4  | 4.2  | 2.5 | 10.0 | 6.3  | 4.1 | 2.5   | 1.2   | 6.0  | 3.9  | 2.4              | 1.2   | 6.1  | 4.0 | 2.4   | 1.2   | 9.9  | 6.7  | 4.4 | 2.6   | 1.3   | 13.1 |
| C-4311-S-T-HH          | 7.1  | 4.6  | 2.8 | 11.1 | 6.9  | 4.6 | 2.7   | 1.4   | 6.7  | 4.3  | 2.6              | 1.3   | 6.8  | 4.4 | 2.7   | 1.3   | 10.9 | 7.4  | 4.9 | 2.9   | 1.5   | 14.4 |
| C-4313-S-T-HH          | 7.8  | 5.1  | 3.1 | 12.2 | 7.6  | 5.0 | 3.0   | 1.5   | 7.3  | 4.7  | 2.9              | 1.4   | 7.5  | 4.9 | 2.9   | 1.4   | 12.0 | 8.1  | 5.3 | 3.2   | 1.6   | 15.9 |
| C-607-S-T-HH           | 4.2  | 2.7  | 1.7 | 6.7  | 4.2  | 2.7 | 1.6   | 0.8   | 4.0  | 2.6  | 1.6              | 0.8   | 4.1  | 2.6 | 1.6   | 0.8   | 6.6  | 4.4  | 2.9 | 1.7   | 0.8   | 8.7  |
| C-609-S-T-HH           | 4.8  | 3.1  | 1.9 | 7.6  | 4.7  | 3.1 | 1.8   | 0.9   | 4.5  | 2.9  | 1.8              | 0.9   | 4.6  | 3.0 | 1.8   | 0.9   | 7.4  | 5.0  | 3.2 | 1.9   | 1.0   | 9.8  |

Flow Capacity - Replaceable Core Type

Tons • °F • psi

| REFRIGERANT                 |      | 134a |     |      |      | 2    | 2    |       |       |      | 404A | <b>&amp;</b> 507 |       |      | 40   | 7A    |       | 40   | 7C   |      | 40   | 7F    |       | 41   | 0A   |
|-----------------------------|------|------|-----|------|------|------|------|-------|-------|------|------|------------------|-------|------|------|-------|-------|------|------|------|------|-------|-------|------|------|
| EVAPORATOR TEMPERATURE      | 40°F | 20°F | 0°F | 40   | )°F  | 20°F | 0°F  | -20°F | -40°F | 20°F | 0°F  | -20°F            | -40°F | 20°F | 0°F  | -20°F | -40°F | 40   | )°F  | 20°F | 0°F  | -20°F | -40°F | 40   | )°F  |
| PRESSURE DROP (psi)         | 2.0  | 1.5  | 1.0 | 3.0  | 8.0* | 2.0  | 1.5  | 1.0   | 0.5   | 2.0  | 1.5  | 1.0              | 0.5   | 2.0  | 1.5  | 1.0   | 0.5   | 3.0  | 8.0* | 2.0  | 1.5  | 1.0   | 0.5   | 3.0  | 8.0* |
| RSF-487-T                   | 6.4  | 4.2  | 2.5 | 10.1 | 17.5 | 6.3  | 4.1  | 2.5   | 1.2   | 6.1  | 4.0  | 2.3              | 1.2   | 6.1  | 3.9  | 2.4   | 1.1   | 10.0 | 17.3 | 6.6  | 4.3  | 2.6   | 1.3   | 12.6 | 21.9 |
| RSF-489-T                   | 7.8  | 5.1  | 3.1 | 12.2 | 21.1 | 7.6  | 5.0  | 3.0   | 1.5   | 7.3  | 4.8  | 2.8              | 1.4   | 7.4  | 4.8  | 2.8   | 1.4   | 12.0 | 20.7 | 8.0  | 5.2  | 3.1   | 1.6   | 15.3 | 26.4 |
| RSF-4811-T                  | 9.4  | 6.2  | 3.7 | 14.8 | 25.6 | 9.3  | 6.1  | 3.6   | 1.8   | 8.9  | 5.8  | 3.4              | 1.7   | 9.0  | 5.8  | 3.4   | 1.7   | 14.6 | 25.3 | 9.8  | 6.4  | 3.7   | 1.9   | 18.5 | 32.0 |
| RSF-4813-T                  | 10.1 | 6.7  | 4.0 | 15.9 | 27.5 | 10.0 | 6.5  | 3.9   | 1.9   | 9.6  | 6.2  | 3.6              | 1.8   | 9.7  | 6.2  | 3.7   | 1.8   | 15.7 | 27.2 | 10.5 | 6.8  | 4.1   | 2.0   | 19.9 | 34.4 |
| RSF-4817-T                  | 11.0 | 7.2  | 4.4 | 17.2 | 29.8 | 10.8 | 7.1  | 4.2   | 2.1   | 10.4 | 6.8  | 3.9              | 2.0   | 10.5 | 6.8  | 4.0   | 2.0   | 17.0 | 29.4 | 11.4 | 7.4  | 4.4   | 2.2   | 21.5 | 37.3 |
| RSF-4821-T                  | 11.9 | 7.8  | 4.7 | 18.6 | 32.2 | 11.6 | 7.6  | 4.6   | 2.3   | 11.2 | 7.3  | 4.3              | 2.2   | 11.2 | 7.3  | 4.3   | 2.2   | 18.4 | 31.6 | 12.2 | 8.0  | 4.8   | 2.4   | 23.3 | 40.3 |
| RSF-9617-T                  | 16.1 | 13.0 | 8.1 | 29.7 | 49.0 | 19.8 | 13.7 | 8.7   | 4.7   | 17.9 | 12.2 | 7.6              | 4.0   | 19.2 | 13.1 | 8.2   | 4.4   | 28.6 | 47.2 | 20.9 | 14.3 | 9.1   | 4.9   | 37.1 | 61.3 |
| RSF-9621-T                  | 18.7 | 13.0 | 8.1 | 29.7 | 50.7 | 19.8 | 13.7 | 8.7   | 4.7   | 17.9 | 12.2 | 7.6              | 4.0   | 19.2 | 13.1 | 8.2   | 4.4   | 28.9 | 49.8 | 20.9 | 14.3 | 9.1   | 4.9   | 37.1 | 61.3 |
| RSF-9625-T                  | 19.2 | 13.0 | 8.1 | 30.0 | 51.9 | 20.0 | 13.7 | 8.7   | 4.7   | 17.9 | 12.2 | 7.6              | 4.0   | 19.4 | 13.1 | 8.2   | 4.4   | 29.7 | 51.0 | 21.1 | 14.3 | 9.1   | 4.9   | 37.5 | 63.4 |
| C-30013-G                   | 16.9 | 11.0 | 6.7 | 26.6 | 46.0 | 16.7 | 10.9 | 6.5   | 3.2   | 16.0 | 10.3 | 6.2              | 3.1   | 16.3 | 10.5 | 6.3   | 3.1   | 26.3 | 42.8 | 17.7 | 11.5 | 6.9   | 3.4   | 33.3 | 64.9 |
| C-30017-G                   | 17.2 | 11.1 | 6.8 | 27.0 | 46.7 | 16.9 | 11.1 | 6.6   | 3.3   | 16.2 | 10.4 | 6.3              | 3.1   | 16.5 | 10.7 | 6.4   | 3.2   | 26.7 | 43.3 | 17.9 | 11.7 | 7.1   | 3.5   | 33.8 | 58.4 |
| C-40017-G                   | 21.0 | 13.6 | 8.3 | 32.9 | 56.9 | 20.6 | 13.5 | 8.1   | 4.0   | 19.8 | 12.8 | 7.2              | 3.8   | 20.1 | 13.1 | 7.8   | 3.9   | 32.4 | 52.8 | 21.9 | 14.3 | 8.6   | 4.3   | 41.1 | 71.1 |
| C-40021-G thru<br>C-40033-G | 21.0 | 13.6 | 8.3 | 32.9 | 56.9 | 20.6 | 13.5 | 8.1   | 4.0   | 19.8 | 12.8 | 7.2              | 3.8   | 20.1 | 13.1 | 7.8   | 3.9   | 32.4 | 52.8 | 21.9 | 14.3 | 8.6   | 4.3   | 41.1 | 71.1 |

<sup>\*</sup>Denotes TEMPORARY INSTALLATION. Cores for system clean-up; RPE-48-BD or RPE-100 Filter Elements are to be installed after clean-up. Rated in accordance with ANSI/AHRI Standard 730.

#### **SELECTION INSTRUCTIONS**

Except for the values in bold (R-22/R-407C/R-410A at 40°F/4°C; 8 psi/0.55 bar pressure drop), the flow capacities are rated at the maximum recommended pressure drop for **permanent** installation.

To ensure the suction line filter-drier has ample contaminant removal ability, selection must be based on flow capacity and the amount of desiccant required for system clean-up. The suction line filter-drier must be large enough to adequately remove acid, moisture and solid contaminants without causing nuisance plug-ups. Sizing is especially important for sealed type suction line filter-driers since they should be sized to clean a small system with one service call.

To reduce the pressure drop through replaceable core shells, substitute cores with filter elements (see page 27) after the system has been cleaned up. The 6171-5 screen should be discarded when cores are replaced with RPE-48-BD elements in RSF shells.



# For New Systems and Clean-Up After Burnout **Suction Line Filter-Drier Specifications**

Flow Capacity - Sealed Type

kW • °C • bar

| REFRIGERANT            |      | 134a |       |      |      | 22    |       |       |      | 404A  | <b>&amp;</b> 507 |       |      | 40    | 7A    |       | 407C |      | 40    | 7F    |       | 410A |
|------------------------|------|------|-------|------|------|-------|-------|-------|------|-------|------------------|-------|------|-------|-------|-------|------|------|-------|-------|-------|------|
| EVAPORATOR TEMPERATURE | 5°C  | -5°C | -15°C | 5°C  | -5°C | -15°C | -30°C | -40°C | -5°C | -15°C | -30°C            | -40°C | -5°C | -15°C | -30°C | -40°C | 5°C  | -5°C | -15°C | -30°C | -40°C | 5°C  |
| PRESSURE DROP<br>(bar) | 0.14 | 0.10 | 0.07  | 0.21 | 0.14 | 0.10  | 0.07  | 0.03  | 0.14 | 0.10  | 0.07             | 0.03  | 0.14 | 0.10  | 0.07  | 0.03  | 0.21 | 0.14 | 0.10  | 0.07  | 0.03  | 0.21 |
| C-083-S-T-HH           | 4.6  | 3.2  | 1.8   | 7.4  | 4.6  | 3.2   | 1.8   | 0.7   | 4.2  | 2.8   | 1.8              | 0.7   | 4.4  | 3.0   | 1.7   | 0.7   | 7.0  | 4.8  | 3.3   | 1.8   | 0.7   | 9.5  |
| C-084-S-T-HH           | 4.9  | 3.5  | 2.1   | 7.4  | 4.9  | 3.5   | 2.1   | 1.1   | 4.6  | 3.2   | 1.8              | 1.1   | 4.6  | 3.0   | 1.8   | 0.9   | 7.4  | 4.9  | 3.3   | 2.0   | 1.0   | 9.8  |
| C-164-S-T-HH           | 6.0  | 3.9  | 2.5   | 9.5  | 6.0  | 3.9   | 2.5   | 1.1   | 5.6  | 3.5   | 2.1              | 1.1   | 5.8  | 3.7   | 2.2   | 1.1   | 9.5  | 6.3  | 4.1   | 2.4   | 1.2   | 12.6 |
| C-165-S-T-HH           | 7.0  | 4.6  | 2.8   | 11.2 | 7.0  | 4.6   | 2.8   | 1.4   | 6.7  | 4.2   | 2.5              | 1.4   | 6.9  | 4.5   | 2.7   | 1.3   | 11.2 | 7.5  | 4.9   | 3.0   | 1.5   | 14.7 |
| C-166-S-T-HH           | 9.1  | 6.0  | 3.5   | 14.0 | 8.8  | 5.6   | 3.5   | 1.8   | 8.4  | 5.6   | 3.2              | 1.8   | 8.6  | 5.6   | 3.4   | 1.7   | 13.7 | 9.3  | 6.1   | 3.7   | 1.8   | 18.3 |
| C-167-S-T-HH           | 9.8  | 6.3  | 3.9   | 15.8 | 9.8  | 6.3   | 3.9   | 1.8   | 9.5  | 6.0   | 3.5              | 1.8   | 9.5  | 6.1   | 3.6   | 1.7   | 15.4 | 10.4 | 6.7   | 4.0   | 1.9   | 20.7 |
| C-305-S-T-HH           | 7.7  | 4.9  | 2.8   | 11.9 | 7.4  | 4.9   | 2.8   | 1.4   | 7.0  | 4.6   | 2.8              | 1.4   | 7.2  | 4.7   | 2.8   | 1.3   | 11.9 | 7.9  | 5.1   | 3.0   | 1.5   | 15.4 |
| C-306-S-T-HH           | 9.8  | 6.3  | 3.9   | 15.4 | 9.8  | 6.3   | 3.9   | 1.8   | 9.5  | 6.0   | 3.5              | 1.8   | 9.4  | 6.1   | 3.6   | 1.8   | 15.4 | 10.2 | 6.7   | 4.0   | 1.9   | 20.4 |
| C-307-S-T-HH           | 11.9 | 7.7  | 4.6   | 18.6 | 11.6 | 7.7   | 4.6   | 2.1   | 11.2 | 7.0   | 4.2              | 2.1   | 11.3 | 7.3   | 4.3   | 2.1   | 18.6 | 12.3 | 8.0   | 4.7   | 2.3   | 24.6 |
| C-309-S-T-HH           | 13.3 | 8.4  | 5.3   | 20.7 | 13.0 | 8.4   | 5.3   | 2.5   | 12.6 | 8.1   | 4.9              | 2.5   | 12.7 | 8.2   | 4.9   | 2.4   | 20.4 | 13.8 | 9.0   | 5.4   | 2.7   | 27.0 |
| C-417-S-T-HH           | 13.3 | 8.8  | 5.3   | 21.1 | 13.3 | 8.8   | 5.3   | 2.5   | 12.6 | 8.1   | 4.9              | 2.5   | 13.0 | 8.4   | 5.0   | 2.4   | 21.1 | 14.0 | 9.2   | 5.5   | 2.7   | 27.7 |
| C-419-S-T-HH           | 14.0 | 9.1  | 5.6   | 21.8 | 13.7 | 8.8   | 5.3   | 2.8   | 13.0 | 8.4   | 5.3              | 2.5   | 13.3 | 8.7   | 5.2   | 2.6   | 21.4 | 14.5 | 9.5   | 5.8   | 2.9   | 28.1 |
| C-437-S-T-HH           | 17.9 | 11.6 | 7.4   | 28.1 | 17.6 | 11.6  | 7.0   | 3.5   | 16.8 | 10.9  | 6.7              | 3.2   | 17.3 | 11.3  | 6.8   | 3.4   | 27.7 | 18.7 | 12.3  | 7.4   | 3.7   | 36.5 |
| C-439-S-T-HH           | 22.5 | 14.7 | 8.8   | 35.1 | 22.1 | 14.4  | 8.8   | 4.2   | 21.1 | 13.7  | 8.4              | 4.2   | 21.5 | 14.0  | 8.4   | 4.1   | 34.7 | 23.4 | 15.3  | 9.2   | 4.6   | 46.0 |
| C-4311-S-T-HH          | 24.9 | 16.1 | 9.8   | 39.0 | 24.2 | 16.1  | 9.5   | 4.9   | 23.5 | 15.1  | 9.1              | 4.6   | 23.9 | 15.6  | 9.4   | 4.6   | 38.3 | 25.9 | 17.1  | 10.3  | 5.2   | 50.5 |
| C-4313-S-T-HH          | 27.4 | 17.9 | 10.9  | 42.8 | 26.7 | 17.6  | 10.5  | 5.3   | 25.6 | 16.5  | 10.2             | 4.9   | 26.2 | 17.1  | 10.2  | 5.0   | 42.1 | 28.5 | 18.7  | 11.2  | 5.6   | 55.8 |
| C-607-S-T-HH           | 14.7 | 9.5  | 6.0   | 23.5 | 14.7 | 9.5   | 5.6   | 2.8   | 14.0 | 9.1   | 5.6              | 2.8   | 14.3 | 9.2   | 5.5   | 2.7   | 23.2 | 15.5 | 10.1  | 6.0   | 3.0   | 30.5 |
| C-609-S-T-HH           | 16.8 | 10.9 | 6.7   | 26.7 | 16.5 | 10.9  | 6.3   | 3.2   | 15.8 | 10.2  | 6.3              | 3.2   | 16.1 | 10.4  | 6.2   | 3.0   | 26.0 | 17.4 | 11.4  | 6.8   | 3.4   | 34.4 |

Flow Capacity - Replaceable Core Type

kW • °C • bar

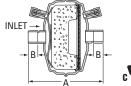
| REFRIGERANT                 |      | 134a |       |       |       | 2    | 2     |       |       |      | 404A  | & 507 |       |      | 40    | 7A    |       | 40    | 7C    |      | 40    | 7F    |       | 41    | 0A    |
|-----------------------------|------|------|-------|-------|-------|------|-------|-------|-------|------|-------|-------|-------|------|-------|-------|-------|-------|-------|------|-------|-------|-------|-------|-------|
| EVAPORATOR TEMPERATURE      | 5°C  | -5°C | -15°C | 5     | °C    | -5°C | -15°C | -30°C | -40°C | -5°C | -15°C | -30°C | -40°C | -5°C | -15°C | -30°C | -40°C | 5'    | °C    | -5°C | -15°C | -30°C | -40°C | 5     | °C    |
| PRESSURE DROP (bar)         | 0.14 | 0.10 | 0.07  | 0.21  | 0.55* | 0.14 | 0.10  | 0.07  | 0.03  | 0.14 | 0.10  | 0.07  | 0.03  | 0.14 | 0.10  | 0.07  | 0.03  | 0.21  | 0.55* | 0.14 | 0.10  | 0.07  | 0.03  | 0.21  | 0.55* |
| RSF-487-T                   | 22.5 | 14.7 | 8.8   | 35.5  | 61.4  | 22.1 | 14.4  | 8.8   | 4.2   | 21.4 | 14.0  | 8.1   | 4.2   | 21.4 | 13.8  | 8.3   | 4.0   | 35.1  | 60.7  | 23.3 | 15.1  | 9.1   | 4.4   | 44.2  | 76.9  |
| RSF-489-T                   | 27.4 | 17.9 | 10.9  | 42.8  | 74.1  | 26.7 | 17.6  | 10.5  | 5.3   | 25.6 | 16.8  | 9.8   | 4.9   | 25.9 | 16.8  | 10.0  | 5.0   | 42.1  | 72.7  | 28.1 | 18.4  | 11.0  | 5.5   | 53.7  | 92.7  |
| RSF-4811-T                  | 33.0 | 21.8 | 13.0  | 51.9  | 89.9  | 32.6 | 21.4  | 12.6  | 6.3   | 31.2 | 20.4  | 11.9  | 6.0   | 31.6 | 20.5  | 11.9  | 6.0   | 51.2  | 88.8  | 34.4 | 22.4  | 13.1  | 6.6   | 64.9  | 112.3 |
| RSF-4813-T                  | 35.5 | 23.5 | 14.0  | 55.8  | 96.5  | 35.1 | 22.8  | 13.7  | 6.7   | 33.7 | 21.8  | 12.6  | 6.3   | 34.0 | 21.8  | 12.9  | 6.3   | 55.1  | 95.5  | 37.0 | 23.9  | 14.2  | 7.0   | 69.8  | 120.7 |
| RSF-4817-T                  | 38.6 | 25.3 | 15.4  | 60.4  | 104.6 | 37.9 | 24.9  | 14.7  | 7.4   | 36.5 | 23.9  | 13.7  | 7.0   | 36.7 | 23.9  | 13.9  | 7.0   | 59.7  | 103.2 | 39.9 | 26.1  | 15.3  | 7.7   | 75.5  | 130.9 |
| RSF-4821-T                  | 41.8 | 27.4 | 16.5  | 65.3  | 113.0 | 40.7 | 26.7  | 16.1  | 8.1   | 39.3 | 25.6  | 15.1  | 7.7   | 39.5 | 25.5  | 15.3  | 7.6   | 64.6  | 110.9 | 42.9 | 27.9  | 16.8  | 8.5   | 81.8  | 141.5 |
| RSF-9617-T                  | 56.5 | 45.6 | 28.4  | 104.2 | 172.0 | 69.5 | 48.1  | 30.5  | 16.5  | 62.8 | 42.8  | 26.7  | 14.0  | 67.4 | 46.1  | 28.9  | 15.6  | 100.4 | 165.7 | 73.2 | 50.3  | 31.8  | 17.3  | 130.2 | 215.2 |
| RSF-9621-T                  | 65.6 | 45.6 | 28.4  | 104.2 | 178.0 | 69.5 | 48.1  | 30.5  | 16.5  | 62.8 | 42.8  | 26.7  | 14.0  | 67.4 | 46.1  | 28.9  | 15.6  | 101.4 | 174.8 | 73.2 | 50.3  | 31.8  | 17.3  | 130.2 | 215.2 |
| RSF-9625-T                  | 67.4 | 45.6 | 28.4  | 105.3 | 182.2 | 70.2 | 48.1  | 30.5  | 16.5  | 62.8 | 42.8  | 26.7  | 14.0  | 68.0 | 46.1  | 28.9  | 15.6  | 104.2 | 179.0 | 73.9 | 50.3  | 31.8  | 17.3  | 131.6 | 222.5 |
| C-30013-G                   | 59.3 | 38.6 | 23.5  | 93.4  | 161.5 | 58.6 | 38.3  | 22.8  | 11.2  | 56.2 | 36.2  | 21.8  | 10.9  | 57.2 | 37.0  | 22.1  | 10.8  | 92.3  | 150.2 | 62.1 | 40.5  | 24.3  | 12.0  | 116.9 | 227.8 |
| C-30017-G                   | 60.4 | 39.0 | 23.9  | 94.8  | 163.9 | 59.3 | 39.0  | 23.2  | 11.6  | 56.9 | 36.5  | 22.1  | 10.9  | 57.9 | 37.7  | 22.5  | 11.1  | 93.7  | 152.0 | 62.8 | 41.2  | 24.8  | 12.3  | 118.6 | 205.0 |
| C-40017-G                   | 73.7 | 47.7 | 29.1  | 115.5 | 199.7 | 72.3 | 47.4  | 28.4  | 14.0  | 69.5 | 44.9  | 25.3  | 13.3  | 70.6 | 46.0  | 27.4  | 13.5  | 113.7 | 185.3 | 76.9 | 50.3  | 30.2  | 15.0  | 144.3 | 249.6 |
| C-40021-G thru<br>C-40033-G | 73.7 | 47.7 | 29.1  | 115.5 | 199.7 | 72.3 | 47.4  | 28.4  | 14.0  | 69.5 | 44.9  | 25.3  | 13.3  | 70.6 | 46.0  | 27.4  | 13.5  | 113.7 | 185.3 | 76.9 | 50.3  | 30.2  | 15.0  | 144.3 | 249.6 |

<sup>\*</sup>Denotes TEMPORARY INSTALLATION. Cores for system clean-up; RPE-48-BD or RPE-100 Filter Elements are to be installed after clean-up. Rated in accordance with ANSI/AHRI Standard 730.



### Type C-145-S-TT-HH through C-149-S-TT-HH

Maximum Rated Pressure of 450 psi / 31 bar



### c**FL**°us

#### **PROVEN BENEFITS:**

- Short overall length, suitable for cramped piping situations — shorter than other similar type filter-driers.
- Suitable for use on 1 through 5 ton air conditioning systems, with suction line sizes in the range of 1/29 to 1-1/89. Also applicable on the common suction line of heat pump systems.
- The famous Sporlan HH core removes all types of contaminants including moisture, acid, dirt, and sludge. A blend of two desiccants, plus activated charcoal, gives maximum performance.
- Access valves permit measuring the pressure drop across the filter-drier during clean-up, following a hermetic motor burnout.

#### **APPLICATION**

The short overall length of these filterdriers permit easy installation, even on systems with restricted space. While designed for the minimum possible

#### Specifications

| ТҮРЕ          | CONNECTION<br>SIZE<br>Inches | OVEI<br>LEN<br>"! | GTH | SOL<br>SOCKET<br>"E | DEPTH | DIAM<br>OF B |     | SHIP<br>WEI | PING<br>GHT |
|---------------|------------------------------|-------------------|-----|---------------------|-------|--------------|-----|-------------|-------------|
|               | ODF Solder                   | Inches            | mm  | Inches              | mm    | Inches       | mm  | lb          | kg          |
| C-145-S-TT-HH | 5/8                          | 4.38              | 111 | .62                 | 16    |              |     |             |             |
| C-146-S-TT-HH | 3/4                          | 4.83              | 123 | .69                 | 18    | 4.44         | 113 | 2.0         | 0.9         |
| C-147-S-TT-HH | 7/8                          | 4.97              | 126 | .75                 | 19    | 4.44         | 113 | 2.0         | 0.5         |
| C-149-S-TT-HH | 1-1/8                        | 4.93              | 125 | .96                 | 24    |              |     |             |             |

Volume of desiccant is 14 cubic inches (229 cm³). Filtering area is 27 square inches (174 cm²). <sub>c</sub>UL<sub>11c</sub> Recognized Component — Guide-SMGT2-File No. SA-1756.

overall length, these filter-driers are suitable for use on most air conditioning systems. The filter-drier has two access valves for measuring the pressure drop across the filter-drier core during the clean-up process.

Heat pump systems frequently have cramped piping in the very compact cabinet. The C-140 Series Catch-All is not a reversible filter-drier, therefore it must be installed in the common suction line. The service technician needs a short suction line filter-drier to fit in this restricted space. The C-140 Series Catch-All meets this essential need.

#### CONSTRUCTION

The core is held in place by a leaf spring at the inlet end. Filtration occurs on the core surface, and a 100 mesh screen is used as a safety filter at the outlet end. The screen and core are sealed to the shell wall with a fiberglass pad. The threaded valve core for each access valve is supplied in a separate envelope. This way the heat sensitive valve core can be installed after brazing the Catch-All into the line. The Catch-All utilizes copper connections for ease in brazing with any type of alloy.



### Type C-145-S-TT-HH through C-149-S-TT-HH

Maximum Rated Pressure of 450 psi / 31 bar

Flow Capacity\*

Tons • °F • psi

| •             | •   |       |     |     |     |       |     |        |        |        |          |     |      |     |     |       |     | -    |
|---------------|-----|-------|-----|-----|-----|-------|-----|--------|--------|--------|----------|-----|------|-----|-----|-------|-----|------|
|               |     |       |     |     |     |       |     |        | REFRIG | ERANT  |          |     |      |     |     |       |     |      |
|               |     | 134a  |     |     |     | 22    |     |        |        | 40     | 7A       |     | 407C |     | 40  | 7F    |     | 410A |
| TYPE          |     |       |     |     |     |       |     | EVAPOF | ATOR T | EMPER/ | ATURE °I |     |      |     |     |       |     |      |
| ITPE          | 0   | 20    | 40  | -40 | -20 | 0     | 20  | 40     | -40    | -20    | 0        | 20  | 40   | -40 | -20 | 0     | 20  | 40   |
|               |     |       |     |     |     |       |     | PR     | ESSURE | DROP - | psi      |     |      |     |     |       |     |      |
|               | 1   | 1-1/2 | 2   | 1/2 | 1   | 1-1/2 | 2   | 3      | 1/2    | 1      | 1-1/2    | 2   | 3    | 1/2 | 1   | 1-1/2 | 2   | 3    |
| C-145-S-TT-HH | 0.8 | 1.3   | 2.1 | 0.4 | 0.8 | 1.4   | 2.2 | 3.6    | 0.4    | 0.8    | 1.3      | 2.1 | 3.5  | 0.4 | 0.9 | 1.5   | 2.3 | 4.6  |
| C-146-S-TT-HH | 1.1 | 1.8   | 2.9 | 0.6 | 1.2 | 2.0   | 3.0 | 4.9    | 0.6    | 1.2    | 1.9      | 3.0 | 4.8  | 0.6 | 1.3 | 2.1   | 3.2 | 6.2  |
| C-147-S-TT-HH | 1.3 | 2.1   | 3.2 | 0.7 | 1.3 | 2.2   | 3.3 | 5.4    | 0.7    | 1.3    | 2.1      | 3.2 | 5.3  | 0.7 | 1.4 | 2.3   | 3.5 | 6.8  |
| C-149-S-TT-HH | 1.6 | 2.7   | 4.2 | 0.9 | 1.7 | 2.9   | 4.4 | 7.1    | 0.8    | 1.7    | 2.8      | 4.3 | 7.0  | 0.9 | 1.9 | 3.1   | 4.7 | 9.0  |

Flow Capacity\* **kW = °C = bar** 

|               |      |      |      |      |      |      |      |        | REFRIG  | ERANT  |         |      |      |      |      |      |      |      |
|---------------|------|------|------|------|------|------|------|--------|---------|--------|---------|------|------|------|------|------|------|------|
|               |      | 134a |      |      |      | 22   |      |        |         | 40     | 7A      |      | 407C |      | 40   | 7F   |      | 410A |
| TYPE          |      |      |      |      |      |      | l    | EVAPOR | ATOR TI | MPERA  | TURE °C | ;    |      |      |      |      |      |      |
| TTPE          | -20  | -5   | 0    | -40  | -30  | -20  | -5   | 5      | -40     | -30    | -15     | -5   | 5    | -40  | -30  | -15  | -5   | 5    |
|               |      |      |      |      |      |      |      | PRI    | SSURE   | DROP – | bar     |      |      |      |      |      |      |      |
|               | 0.07 | 0.10 | 0.14 | 0.03 | 0.07 | 0.10 | 0.14 | 0.21   | 0.03    | 0.07   | 0.10    | 0.14 | 0.21 | 0.03 | 0.07 | 0.10 | 0.14 | 0.21 |
| C-145-S-TT-HH | 2.8  | 4.6  | 7.4  | 1.4  | 2.8  | 4.9  | 7.7  | 12.6   | 1.3     | 2.8    | 4.7     | 7.4  | 12.3 | 1.5  | 3.1  | 5.2  | 8.0  | 16.1 |
| C-146-S-TT-HH | 3.9  | 6.3  | 10.2 | 2.1  | 4.2  | 7.0  | 10.5 | 17.2   | 2.0     | 4.1    | 6.8     | 10.4 | 16.8 | 2.2  | 4.5  | 7.4  | 11.2 | 21.8 |
| C-147-S-TT-HH | 4.6  | 7.4  | 11.2 | 2.5  | 4.6  | 7.7  | 11.6 | 19.0   | 2.3     | 4.6    | 7.5     | 11.4 | 18.6 | 2.5  | 5.0  | 8.2  | 12.4 | 23.9 |
| C-149-S-TT-HH | 5.6  | 9.5  | 14.7 | 3.2  | 6.0  | 10.2 | 15.4 | 24.9   | 3.0     | 5.9    | 9.9     | 15.1 | 24.6 | 3.3  | 6.6  | 10.8 | 16.4 | 31.6 |

Rated in accordance with ANSI/AHRI Standard 730.

<sup>\*</sup>The water capacity and acid capacity of the C-140 Series are comparable to the popular C-160-S-T-HH Series Filter-Drier. Specific values are not listed since the industry has no standard method for testing the water capacity or acid removal ability in the suction line of refrigerant systems. The flow capacity information above permits selecting C-140 Series Catch-Alls for various conditions with confidence.





#### Tests Mineral, Alkylbenzene, and POE Lubricants

- Thoroughly Field Proven
- Takes the Guesswork Out of Service Work

## THE TA-1 ACID TEST KIT OFFERS THESE OUTSTANDING BENEFITS:

#### **BUILDS CUSTOMER CONFIDENCE**

Show the test results of the acid test kit to customers, or perform the test in their presence. In this way they realize you are using the most up-to-date scientific method for system maintenance. Showing customers the test results will also help to convince them to spend the money necessary to do a proper clean-up job. Customers who are thoroughly confident of your abilities will be more interested in establishing preventive maintenance programs.

#### ACCURATE AND RELIABLE

Using a simple, scientific method, you can precisely measure the amount of acid in a lubricant sample taken from a contaminated system. The test procedure has been proven by extensive field experience.

#### **CONVENIENT**

The TA-1 is simple and convenient to use. The kit has pre-measured solutions supplied in bottles with screw caps for easy handling. The kit may be used on the job site, or a lubricant sample can be saved and tested in the presence of the equipment owner.

#### LUBRICANT SAMPLE USED FOR TEST

Since lubricant is the scavenger, it gives the best indication of acid in the system. Less than an ounce of lubricant is required.

#### QUICK TO USE

Once the lubricant sample is obtained...it will take only minutes to perform the test. Simply mix the solutions and lubricant to be tested. Shake, and the resulting color tells the complete story.

#### **COST**

The TA-1 kit is a very inexpensive way to assess the vulnerability of expensive system components to harmful acidic conditions.

#### **GENERAL INSTRUCTIONS**

A refrigeration system suspected of an acidic lubricant condition should be tested to determine if it is within an acceptable limit before extensive damage is done and/or hermetic motor burnout occurs.

The Acid Test Kit is a simple and direct service tool that "takes the guesswork out of service work." The test can be done in the field, or service shop to determine if the acid content of the lubricant is within safe operational limits.

After mixing the solutions and adding the lubricant, the color should be judged immediately. Allowing the solution to set an hour or more may give a false reading. The chart shows the color change points of the TA-1 Acid Test Kit with mineral, alkylbenzene, and POE lubricant.

The solutions in the kit are stable, but are sensitive to light and heat. Store the kit, in the product box, in a cool, dry place.

| LUBRICANT    |                     | SATISFACTORY<br>ACID LEVEL |          | MARGINAL<br>ACID LEVEL |          | UNSATISFACTORY<br>ACID LEVEL |  |
|--------------|---------------------|----------------------------|----------|------------------------|----------|------------------------------|--|
| ТҮРЕ         | SOLUTION            | ACID                       | SOLUTION | ACID                   | SOLUTION | ACID                         |  |
|              | COLOR               | NUMBER                     | COLOR    | NUMBER                 | COLOR    | NUMBER                       |  |
| Mineral      | Purple              | Less                       | _        |                        | Orange   | 0.05                         |  |
| or           | or                  | than                       |          |                        | or       | or                           |  |
| Alkylbenzene | Red                 | 0.05                       |          |                        | Yellow   | Greater                      |  |
| POE          | Purple<br>or<br>Red | Less<br>than<br>0.17       | Orange   | 0.17 to 0.23           | Yellow   | 0.23<br>or<br>Greater        |  |

The TA-1 Kit is designed to serve as a guideline for testing POE lubricants since the industry has not established a maximum acid level for POE lubricants. Always follow the equipment manufacturer's recommendations.

The TA-1 kit should not be used on systems that contain a lubricant additive leak detector. The additives can interfere with the color change point of the acid test kit.

#### **CENTRIFUGAL SYSTEMS**

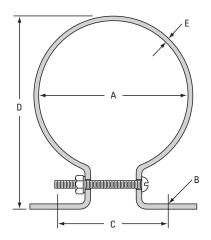
Most of the lubricants used in centrifugal systems contain additives. These additives react like an acid even though the lubricant is not contaminated. Therefore, the TA-1 cannot be used to test many centrifugal lubricants. However, the kit can be used to test certain refrigerants themselves. Refrigerants 11, 113 or 123 from these systems can be tested directly. This permits routine maintenance and a check on the system following clean-up of a contaminated system.



#### **MOUNTING BRACKETS**

**Order Separately** 

Mounting Brackets designed especially for **replaceable core type Catch-All Filter-Driers and RSF shells** are available. All brackets are supplied with a bolt, nut, and washer.



#### A-685

Mounting Bracket for shell types C-480 thru C-19200 Series and RSF shells. **ONE** bracket per package. Depending on shell size and installation requirements, more than one bracket may be required. Catch-Alls larger than the C-480 and RSF-480 Series shells generally require two brackets.

#### A-175-1

Mounting Bracket for shell types C-R424-G, C-R425-G, and C-R427-G ONLY. **ONE** bracket per package. Usually one bracket is adequate for mounting these Catch-Alls.

#### A-175-2

Mounting Bracket for shell types C-30000 and C-40000 Series. **TWO** brackets per package. Two brackets are generally adequate for mounting these large Catch-Alls.

Mounting Bracket Dimensions

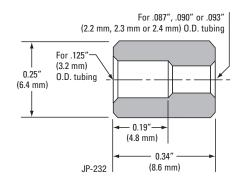
|                 | DIMENSIONS |     |                      |                    |        |     |        |     |        |     |
|-----------------|------------|-----|----------------------|--------------------|--------|-----|--------|-----|--------|-----|
| MODEL<br>NUMBER | Α          |     | В                    |                    | C      |     | D      |     | E      |     |
|                 | Inches     | mm  | Inches               | mm                 | Inches | mm  | Inches | mm  | Inches | mm  |
| A-685           | 4.75       | 121 | .41 x<br>.81<br>Slot | 10 x<br>21<br>Slot | 3.50   | 89  | 6.12   | 155 | 0.12   | 3.0 |
| A-175-1         | 3.50       | 89  |                      |                    | 3.50   | 89  | 4.62   | 117 | 0.12   | 3.0 |
| A-174-2         | 6.00       | 152 |                      |                    | 4.00   | 102 | 7.44   | 189 | 0.12   | 3.0 |

#### JP-232 CAP TUBE ADAPTER

To simplify the application of **Catch-All Filter-Driers** on systems with cap tubes, Sporlan has designed a brass adapter that fits all standard 1/4" ODF solder fittings. This adapter can be used with the C-032-S, C-052-S, and C-082-S models. As shown in the illustration, one end of the adapter is suitable for 0.125" OD tubing and the other is suitable for cap tubes of

.087", .090", or .093" OD. This adapter **CANNOT** be used with the C-032-CAP or C-032-CAP-T Catch-Alls.

The adapter can be brazed to the capillary tubing and the unit fitting in one operation. These adapters are available from all Sporlan wholesalers. Request part number: JP-0232-000.





#### **■ ATEX COMPLIANCE**

The products within this Bulletin are designed to be used with A2L and A3 refrigerants (flammable) along with complying with the European Directives (97/23/CE) "Pressure Equipment Directive" and (94/9/CE) "ATEX Directive" for equipment intended for use in potentially explosive atmospheres.

For safety reasons, only authorized persons who are certified in installing and maintaining refrigeration and air conditioning systems containing flammable hydrocarbons must do the installation and maintenance. All local requirements or codes regarding use of hydrocarbons in refrigeration and air conditioning systems must be followed.

The refrigeration or air conditioning system must be designed so no abnormal impact (e.g. vibration, liquid hammer,

pressure pulsations) can create risk for damage to the system.

When replacing parts, ONLY use Sporlan replacement parts. Parker Hannifin – Sporlan Division takes no responsibility for the classification of the refrigeration and/or air conditioning systems.

#### **SAFETY**

When used in a zone noted as Hazardous (ATEX), the possibility of Electrostatic charge build up on the external surface has to be prevented either during installation or service of this product. If the Sporlan product must be handled, do so using a damp cloth in order to avoid electrostatic buildup. Protect the Sporlan product against external impact that may cause a spark.

Personnel handling or working on or with this product must be qualified for that task. In an ATEX zone, the personnel

must be educated in the risks of explosion. It is the responsibility of the installer to check the installation so that there is no leakage after it is installed, especially in case of explosive atmospheres. The contaminant control device or valve and its control must not undergo any modification without prior approval from the Sporlan Division. Sporlan is not responsible for any damage which may be caused by the misuse or installation of Sporlan parts, accessories or controls which are not original parts.

#### **SPECIAL CONDITIONS OF USE**

To avoid electrostatic charging steps must be taken to ensure the equipotential bonding is maintained. WARN-ING: To avoid a possible electrostatic charge, only clean with a damp cloth. Operating fluid temp range shall be limited to a range from -46°C (-50°F) to 65°C (149°F).

## **Terms of Sale with Warranty Limitations**

## PARKER-HANNIFIN CORPORATION OFFER OF SALE

<u>Definitions.</u> As used herein, the following terms have the meanings indicated

Buyer: means any customer receiving a Quote for Products.

Goods: means any tangible part, system or component to be supplied by Seller.

Products: means the Goods, Services and/or Software as described in a Quote

Quote: means the offer or proposal made by Seller to Buyer for the supply of Products.

Seller: means Parker-Hannifin Corporation, including all divisions and businesses thereof.

Services: means any services to be provided by Seller.

Software: means any software related to the Goods, whether embedded or separately downloaded.

Terms: means the terms and conditions of this Offer of Sale.

- 2. Terms. All sales of Products by Seller are expressly conditioned upon, and will be governed by the acceptance of, these Terms. These Terms are incorporated into any Quote provided by Seller to Buyer. Buyer's order for any Products whether communicated to Seller verbally, in writing, by electronic data interface or other electronic commerce, shall constitute acceptance of these Terms. Seller objects to any contrary or additional terms or conditions of Buyer. Reference in Seller's order acknowledgement to Buyer's purchase order or purchase order number shall in no way constitute an acceptance of any of Buyer's terms or conditions of purchase. No modification to these Terms will be binding on Seller unless agreed to in writing and signed by an authorized representative of Seller.
- 3. Price; Payment. The Products set forth in the Quote are offered for sale at the prices indicated in the Quote. Unless otherwise specifically stated in the Quote, prices are valid for thirty (30) days and do not include any sales, use, or other taxes or duties. Seller reserves the right to modify prices at any time to adjust for any raw material price fluctuations. Unless otherwise specified by Seller, all prices are F.C.A. Seller's facility (INCOTERMS 2020). All sales are contingent upon credit approval and full payment for all purchases is due thirty (30) days from the date of invoice (or such date as may be specified in the Quote). Unpaid invoices beyond the specified payment date incur interest at the rate of 1.5% per month or the maximum allowable rate under applicable
- 4. Shipment; Delivery: Title and Risk of Loss. All delivery dates are approximate, and Seller is not responsible for damages resulting from any delay. Regardless of the manner of shipment, delivery occurs and title and risk of loss or damage pass to Buyer, upon placement of the Products with the carrier at Seller's facility. Unless otherwise agreed prior to shipment and for domestic delivery locations only, Seller will select and arrange, at Buyer's sole expense, the carrier and means of delivery. When Seller selects and arranges the carrier and means of delivery, freight and insurance costs for shipment to the designated delivery location will be prepaid by Seller and added as a separate line item to the invoice. Buyer shall be responsible for any additional shipping charges incurred by Seller due to Buyer's acts or omissions. Buyer shall not return or repackage any Products without the prior written authorization from Seller, and any return shall be at the sole cost and expense of Buyer.
- 5. Warranty. The warranty for the Products is as follows: (i) Goods are warranted against defects in material or workmanship for a period of twelve (12) months from the date of delivery or 2,000 hours of use, whichever occurs first; (ii) Services shall be performed in accordance with generally accepted practices and using the degree of care and skill that is ordinarily exercised and customary in the field to which the Services pertain and are warranted for a period of six (6) months from the date of completion of the Services; and (iii) Software is only warranted to perform in accordance with applicable specifications provided by Seller to Buyer for ninety (90) days from the date of delivery or, when downloaded by a Buyer or end-user, from the date of the initial download. All prices are based upon the exclusive limited warranty stated above, and upon the following disclaimer: EXEMPTION CLAUSE; DISCLAIMER OF WARRANTY, CONDITIONS, REPRESENTATIONS: THIS WARRANTY IS THE SOLE AND ENTIRE WARRANTY, CONDITION, AND REPRESENTATION, PERTAINING TO PRODUCTS. SELLER DISCLAIMS

- ALL OTHER WARRANTIES, CONDITIONS, AND REPRESENTATIONS, WHETHER STATUTORY, EXPRESS OR IMPLIED, INCLUDING BUT NOT LIMITED TO THOSE RELATING TO DESIGN, NONINFRINGEMENT, MERCHANTABILITY, AND FITNESS FOR A PARTICULAR PURPOSE. SELLER DOES NOT WARRANT THAT THE SOFTWARE IS ERROR-FREE OR FAULT-TOLERANT, OR THAT BUYER'S USE THEREOF WILL BE SECURE OR UNINTERRUPTED. UNLESS OTHERWISE AUTHORIZED IN WRITING BY SELLER, THE SOFTWARE SHALL NOT BE USED IN CONNECTION WITH HAZARDOUS OR HIGH RISK ACTIVITIES OR ENVIRONMENTS. EXCEPT AS EXPRESSLY STATED HEREIN, ALL PRODUCTS ARE PROVIDED "AS IS".
- 6. Claims; Commencement of Actions. Buyer shall promptly inspect all Products upon receipt. No claims for shortages will be allowed unless reported to Seller within ten (10) days of delivery. Buyer shall notify Seller of any alleged breach of warranty within thirty (30) days after the date the non-conformance is or should have been discovered by Buyer. Any claim or action against Seller based upon breach of contract or any other theory, including tort, negligence, or otherwise must be commenced within twelve (12) months from the date of the alleged breach or other alleged event, without regard to the date of discovery.
- 7. LIMITATION OF LIABILITY. IN THE EVENT OF A BREACH OF WARRANTY, SELLER WILL, AT ITS OPTION, REPAIR OR REPLACE THE NONCONFORMING PRODUCT, RE-PERFORM THE SERVICES, OR REFUND THE
  PURCHASE PRICE PAID WITHIN A REASONABLE PERIOD OF TIME. IN NO
  EVENT IS SELLER LIABLE FOR ANY SPECIAL, INDIRECT, INCIDENTAL
  OR CONSEQUENTIAL DAMAGES INCLUDING ANY LOSS OF REVENUE
  OR PROFITS, WHETHER BASED IN CONTRACT, TORT OR OTHER
  LEGAL THEORY. IN NO EVENT SHALL SELLER'S LIABILITY UNDER
  ANY CLAIM MADE BY BUYER EXCEED THE PURCHASE PRICE PAID
  FOR THE PRODUCTS.
- 8. <u>Confidential Information.</u> Buyer acknowledges and agrees that any technical, commercial, or other confidential information of Seller, including, without limitation, pricing, technical drawings or prints and/or part lists, which has been or will be disclosed, delivered or made available, whether directly or indirectly, to Buyer ("Confidential Information"), has been and will be received in confidence and will remain the property of Seller. Buyer further agrees that it will not use Seller's Confidential Information for any purpose other than for the benefit of Seller.
- 9. Loss to Buyer's Property. Any tools, patterns, materials, equipment or information furnished by Buyer or which are or become Buyer's property ("Buyer's Property"), will be considered obsolete and may be destroyed by Seller after two (2) consecutive years have elapsed without Buyer ordering the Products manufactured using Buyer's Property. Furthermore, Seller shall not be responsible for any loss or damage to Buyer's Property while it is in Seller's possession or control.
- 10. Special Tooling. "Special Tooling" includes but is not limited to tools, jigs, fixtures and associated manufacturing equipment acquired or necessary to manufacture Goods. Seller may impose a tooling charge for any Special Tooling. Such Special Tooling shall be and remain Seller's property notwithstanding payment of any charges by Buyer. In no event will Buyer acquire any interest in the Special Tooling, even if such Special Tooling has been specially converted or adapted for manufacture of Goods for Buyer and notwithstanding any charges paid by Buyer. Unless otherwise agreed, Seller has the right to alter, discard or otherwise dispose of any Special Tooling or other property owned by Seller in its sole discretion at any time.
- 11. <u>Security Interest</u>. To secure payment of all sums due from Buyer, Seller retains a security interest in all Products delivered to Buyer and, Buyer's acceptance of these Terms is deemed to be a Security Agreement under the Uniform Commercial Code. Buyer authorizes Seller as its attorney to execute and file on Buyer's behalf all documents Seller deems necessary to perfect Seller's security interest.
- 12. <u>User Responsibility.</u> Buyer, through its own analysis and testing, is solely responsible for making the final selection of the Products and assuring that all performance, endurance, maintenance, safety and warning requirements of the application of the Products are met. Buyer must analyze all aspects of the application and follow applicable industry standards, specifications, and any technical information provided with the Quote or the Products, such as Seller's instructions, guides and specifications. If Seller provides options of or for Products based upon data or specifications

## **Terms of Sale with Warranty Limitations**

## PARKER-HANNIFIN CORPORATION OFFER OF SALE (Continued)

provided by Buyer, Buyer is responsible for determining that such data and specifications are suitable and sufficient for all applications and reasonably foreseeable uses of the Products. In the event Buyer is not the end-user of the Products, Buyer will ensure such end-user complies with this paragraph.

- 13. Use of Products, Indemnity by Buyer. Buyer shall comply with all instructions, guides and specifications proviwded by Seller with the Quote or the Products. **Unauthorized Uses.** If Buyer uses or resells the Products in any way prohibited by Seller's instructions, guides or specifications, or Buyer otherwise fails to comply with Seller's instructions, guides and specifications, Buyer acknowledges that any such use, resale, or non-compliance is at Buyer's sole risk. Further, Buyer shall indemnify, defend, and hold Seller harmless from any losses, claims, liabilities, damages, lawsuits, judgments and costs (including attorney fees and defense costs), whether for personal injury, property damage, intellectual property infringement or any other claim, arising out of or in connection with: (a) improper selection, design, specification. application, or any misuse of Products; (b) any act or omission, negligent or otherwise, of Buyer; (c) Seller's use of patterns, tools, equipment, plans, drawings, designs, specifications or other information or things furnished by Buyer; (d) damage to the Products from an external cause, repair or attempted repair by anyone other than Seller, failure to follow instructions, guides and specifications provided by Seller, use with goods not provided by Seller, or opening, modifying, deconstructing, tampering with or repackaging the Products; or (e) Buyer's failure to comply with these Terms. Seller shall not indemnify Buyer under any circumstance except as otherwise provided in these Terms.
- 14. <u>Cancellations and Changes.</u> Buyer may not cancel or modify, including but not limited to movement of delivery dates for the Products, any order for any reason except with Seller's written consent and upon terms that will indemnify, defend and hold Seller harmless against all direct, incidental and consequential loss or damage and any additional expense. Seller, at any time, may change features, specifications, designs and availability of Products.
- **15.** <u>Limitation on Assignment.</u> Buyer may not assign its rights or obligations without the prior written consent of Seller.
- 16. Force Majeure. Seller is not liable for delay or failure to perform any of its obligations by reason of events or circumstances beyond its reasonable control. Such circumstances include without limitation: accidents, labor disputes or stoppages, government acts or orders, acts of nature, pandemics, epidemics, other widespread illness, or public health emergency, delays or failures in delivery from carriers or suppliers, shortages of materials, war (whether declared or not) or the serious threat of same, riots, rebellions, acts of terrorism, fire or any reason whether similar to the foregoing or otherwise. Seller will resume performance as soon as practicable after the event of force majeure has been removed. All delivery dates affected by force majeure shall be tolled for the duration of such force majeure and rescheduled for mutually agreed dates as soon as practicable after the force majeure condition ceases to exist. Force majeure shall not include financial distress, insolvency, bankruptcy, or other similar conditions affecting one of the parties, affiliates and/ or sub-contractors.
- 17. <u>Waiver and Severability.</u> Failure to enforce any provision of these Terms will not invalidate that provision; nor will any such failure prejudice either party's right to enforce that provision in the future. Invalidation of any provision of these Terms shall not invalidate any other provision herein and, the remaining provisions will remain in full force and effect.
- **18. Termination.** Seller may terminate any agreement governed by or arising from these Terms for any reason and at any time by giving Buyer thirty (30) days prior written notice. Seller may immediately terminate, in writing, if Buyer: (a) breaches any provision of these Terms, (b) becomes or is deemed insolvent, (c) appoints or has appointed a trustee, receiver or custodian for all or any part of Buyer's property, (d) files a petition for relief in bankruptcy on its own behalf, or one is filed against Buyer by a third party, (e) makes an assignment for the benefit of creditors; or (f) dissolves its business or liquidates all or a majority of its assets.
- 19. Ownership of Software. Seller retains ownership of all Software supplied to Buyer hereunder. In no event shall Buyer obtain any greater right in and to the Software than a right in the nature of a license limited to the use thereof and subject to compliance with any other terms provided with the Software.
- 20. Indemnity for Infringement of Intellectual Property Rights. Seller is not liable for infringement of any patents, trademarks, copyrights, trade

dress, trade secrets or similar rights ("Intellectual Property Rights") except as provided in this Section. Seller will defend at its expense and will pay the cost of any settlement or damages awarded in an action brought against Buyer based on a third party claim that one or more of the Products sold hereunder infringes the Intellectual Property Rights of a third party in the country of delivery of the Products by Seller to Buyer. Seller's obligation to defend and indemnify Buyer is contingent on Buyer notifying Seller within ten (10) days after Buyer becomes aware of any such claim, and Seller having sole control over the defense of the claim including all negotiations for settlement or compromise. If one or more Products sold hereunder is subject to such a claim, Seller may, at its sole expense and option, procure for Buyer the right to continue using the Products, replace or modify the Products so as to render them non-infringing, or offer to accept return of the Products and refund the purchase price less a reasonable allowance for depreciation. Seller has no obligation or liability for any claim of infringement; (i) arising from information provided by Buyer; or (ii) directed to any Products provided hereunder for which the designs are specified in whole or part by Buyer; or (iii) resulting from the modification, combination or use in a system of any Products provided hereunder. The foregoing provisions of this Section constitute Seller's sole and exclusive liability and Buyer's sole and exclusive remedy for claims of infringement of Intellectual Property Rights.

- 21. Governing Law. These Terms and the sale and delivery of all Products are deemed to have taken place in, and shall be governed and construed in accordance with, the laws of the State of Ohio, as applicable to contracts executed and wholly performed therein and without regard to conflicts of laws principles. Buyer irrevocably agrees and consents to the exclusive jurisdiction and venue of the courts of Cuyahoga County, Ohio with respect to any dispute, controversy or claim arising out of or relating to the sale and delivery of the Products.
- 22. Entire Agreement. These Terms, along with the terms set forth in the main body of any Quote, forms the entire agreement between the Buyer and Seller and constitutes the final, complete and exclusive expression of the terms of sale and purchase. In the event of a conflict between any term set forth in the main body of a Quote and these Terms, the terms set forth in the main body of the Quote shall prevail. All prior or contemporaneous written or oral agreements or negotiations with respect to the subject matter shall have no effect. These Terms may not be modified unless in writing and signed by an authorized representative of Seller.
- 23. Compliance with Laws. Buyer agrees to comply with all applicable laws, regulations, and industry and professional standards, including those of the United States of America, and the country or countries in which Buyer may operate, including without limitation the U.S. Foreign Corrupt Practices Act ("FCPA"), the U.S. Anti-Kickback Act ("Anti-Kickback Act"), U.S. and E.U. export control and sanctions laws ("Export Laws"), the U.S. Food Drug and Cosmetic Act ("FDCA"), and the rules and regulations promulgated by the U.S. Food and Drug Administration ("FDA"), each as currently amended. Buyer agrees to indemnify, defend, and hold harmless Seller from the consequences of any violation of such laws, regulations and standards by Buyer, its employees or agents. Buyer acknowledges that it is familiar with all applicable provisions of the FCPA, the Anti-Kickback Act, Export Laws, the FDCA and the FDA and certifies that Buyer will adhere to the requirements thereof and not take any action that would make Seller violate such requirements. Buyer represents and agrees that Buyer will not make any payment or give anything of value, directly or indirectly, to any governmental official, foreign political party or official thereof, candidate for foreign political office, or commercial entity or person, for any improper purpose, including the purpose of influencing such person to purchase Products or otherwise benefit the business of Seller. Buyer further represents and agrees that it will not receive, use, service, transfer or ship any Products from Seller in a manner or for a purpose that violates Export Laws or would cause Seller to be in violation of Export Laws. Buyer agrees to promptly and reliably provide Seller all requested information or documents, including end-user statements and other written assurances, concerning Buyer's ongoing compliance with Export Laws.

## Notes

## **Notes**

## Notes



© 2022 Parker Hannifin Corporation